




STRUCTURE AND ENFORCEMENT OF SALES TAX IN UTTAR PRADESH

Mahesh C Purohit Gautam Naresh O.P. Bohra



March 1993



NATIONAL INSTITUTE OF PUBLIC FINANCE & POLICY

NEW DELHI

FOREWORD

The National Institute of Public Finance and Policy is an autonomous non-profit organization whose major functions are to carry out research, undertake consultancy work and impart training in the area of public finance and policy.

The study of Structure and Enforcement of Sales Tax in Uttar Pradesh was entrusted to this Institute by the Finance Department, Government of Uttar Pradesh in June 1990. The team which underlook the Study was headed by Mahesh C. Purohit. The other members of the team were: Gautam Naresh and O.P. Bohra. The study was planned and conducted by Mahesh C. Purohit. As the association of O.P. Bohra with the Study Team was for a short period, most of the field work relating to the Study was carried out by Gautam Naresh under the overall supervision, planning and guidance of the Team Leader.

An interim report indicating sources of evasion of sales tax with a few major recommendations suggesting improvements in the tax system was submitted in November 1991. The Interim Report with some modifications is incorporated into relevant parts of different chapters of this Report.

The Governing body of the Institute does not take responsibility for views expressed in this Report. The responsibility belongs to the staff of the Institute and more particularly to the authors of the Report.

Raja J. Chelliah Chairman

March, 1993

PREFACE

As in all the other States, in Uttar Pradesh too sales tax has been buoyant and yielding larger resources during the successive Plans. The State Government has made intensive efforts to curb evasion of tax through various anti-evasion measures. Also, it has attempted to change the structure of the tax as and when necessary to tap its full potential.

With a view to examining the overall strategy of tax enforcement, to analyse the evasion of tax in the light of its structure and also to suggest changes in documentation formalities this Study was entrusted to the NIPFP by the Government of Uttar Pradesh. The thrust has been on an integrated tax policy and enforcement strategies. In this context the Study aims at analysing the rates, the base, and the exemptions including incentives provided for industrialization. These structural aspects have been integrated with the administrative as well as operational aspects. Various sources of *modus operandi* of tax evasion have also been kept in view while analysing the above aspects.

In the light of the structural reforms being implemented by the Government of India at the macro level, the tax policy of the State has to be rationalized both in the short and in the medium-run. In view of the regional differences and variations in the objectives of the State policy within the framework of the tax policy of the country, this Study presents reforms to raise enough resources for the State and to have requisite industrial development. It is hoped that the implementation of the recommendations of this Study, would prove Uttar Pradesh as a model for other States in the country.

In conducting this Study we have been helped by various persons and organisations. We wish to express our thanks to the officials of the Department of Sales Tax for the warm hospitality and courtesy extended to us during our stay in Uttar Pradesh. We received excellent cooperation from the officials concerned through all the phases of the Study.

We wish to record our deep appreciation of the help given by Shri Sujit Banerjee, the then Commissioner of Sales Tax, and by Shri P.K.Mishra, the present Commissioner of Sales Tax, Government of Uttar Pradesh.

We were greatly benefited by the kind assistance of Shri T.N. Bajpai, Deputy Director (Staistics), Liasion Officer to the Study Team, who not only extended help in arranging various meetings with different organisations and Departments of the Government but also spared much of his valuable time for extended discussions with the Study Team. He also maade necessary arrangements for the Study Team to visit various regional offices as well as checkposts; and arranged collection of data from all the Sales Tax Regions in the State. We would like to especially mention the help received from Shri Arun Kumar, Additional Commissioner (Law); Shri R.C.L Srivastava, Deputy Commissioner (New Units); Shri C.C. Pant, Asstt. Commissioner (Computer); Shri Ghan Shyam, Asstt. Commissioner (SIB); Shri Q.A. Naqvi, Joint Director, Training; Shri M.K. Aggarwal, Deputy-Director, Training Centre; Dr. K.K. Srivastava, Assistant Commissioner (Law) and Shri Ved Prakash, PRO.

At the field level, we have been immensely helped by Shri J.P. Misra, Dy. Commissioner (E); Shri P.K. Singh, Dy. Commissioner (SIB); Shri G.M. Aggarwal, Asstt. Commissioner (Enforcement) and Shri A.K. Singhal, STO (Enforcement) of Lucknow Region; Shri N.C. Sharma, Dy. Commissioner (SIB); Capt. S.B. Khare, Dy. Commissioner (E); Shri Keshav Dayal, Asstt Commissioner (Assessment), Meerut Region; Shri L.M.S. Palani, Dy. Commissioner (E); Shri B.P. Shukla, Asstt. Commissioner (Checkpost); Shri U.C. Dixit, Asstt. Commissioner (Mobile Squads); Shri Rajeshwar Shukla, Asstt. Commissioner (SIB); Shri S.C. Aggarwal, STO-A (Mohan Nagar Checkposts); Shri B.D. Aggarwal, Asstt. Commissioner (Judicial); Shri Kuldip Singh, Asstt. Commissioner (Assessment); Shri Yogendra Kumar, STO-A (NOIDA) Ghaziabad Region; Shri A.P. Shukla, Dy. Commissioner (E); Shri M.U. Khan, Asstt. Commissioner (Enforcement) Aligarh Region; Shri K.K. Tiwari, Dy. Commissioner (E) Bulandshahr Region; Shri S.B. Aggarwal, Dy. Commissioner (E); Shri Prem Chand, IPS, Dy. Commissioner (SIB); Shri Prakash Chand, Asstt Commissioner (Judicial); Shri A.C. Bajpai, Asstt Commissioner (Enforcement) Kanpur Region; Shri M.S. Verma, Dy. Commissioner (E); Shri O.P. Srivastava, Asstt. Commissioner (Checkposts); and Shri Surendra Pal Singh, Asstt. Commissioner (Enforcement); Varanasi Region.

We would like to express our special gratitude for the assistance received from Shri K.P.Srivastava, Retd. Additional Commissioner of Sales Tax who helped in making the Study Team understand the complexities of the tax system and also spent a good deal of his valuable time in extended discussions with us. In fact, we were greatly dependent upon him for various technical aspects. We really benefited from his extensive experience in the Department and also from his present counselling work for the dealers.

We would specially like to mention the opportunity provided to the leader of the Study Team by the then Commissioner of Sales Tax, Shri Sujit Banerjee to present his viewpoints to all the senior officers of the State during the meeting of the Deputy Commissioners of the State at Lucknow. The Study Team derived great help in studying operations of different checkposts through the visit by Gautam Naresh to these posts. We would like to put on record our deep appreciation of the help given by the officers on duty at the checkposts and also by the Dy. Commissioners and the Asstt. Commissioners supervising these checkposts in their jurisdiction.

We wish to express our sincere thanks to the Director (Bureau of Economics & Statistics); Commissioner (Industries); Director of Industries; Director, Small Scale Industries; Secretaries of the Regulated Markets and Cooperative Societies; Pharmaceutical organisations and auto-parts associations. Our special thanks are due to Dr. B.K. Joshi, Director and Dr. G.P. Misra, Professor, Giri Institute of Development Studies, Lucknow for the literature made available by them.

The Study Team wishes to express sincere thanks to Hon'ble Hardwar Dubey, the then Minister of State for Institutional Finance, U.P. for providing an opportunity to the leader of the Team for discussing various proposals for sales tax reform in the State.

In collection and processing of data we were assisted by Ms. Ruchika Mathur, Ms. Madhurima Mehta, Ms. E. Parvathamma, Shri Ashok Sharma, and Shri Vishwa Nath Alok of the NIPFP at various stages of the Study during different period.

Dr. Raja J. Chelliah, Chairman of the Institute, went through the draft report despite his busy schedule and gave very useful suggestions for improvements. We owe our gratitude to him.

We want to express our thanks to Shri K.K. Atri, EDP Manager; and the other professionals at the Computer Centre who provided us with the prompt and efficient computer assistance. We are especially thankful to S/Shri Naveen K. Singh, Satish Kamath and J.P. Arya of the Computer Centre. Shri Perinnan, Shri Uma Shanker and Miss Kavita Mehna did accurate word processing and provided excellent secretarial assistance. Shri N. Natarajan efficiently coordinated and managed the entire work of production. We express our sincere thanks to all of them.

Mahesh C. Purohit Gautam Naresh O.P. Bohra

March, 1993

CONTENTS

Chapter		Dago
		Page #
	Executive Summary	1-19
1.	Introduction - Terms of Reference - Interim Report - Selection of Samples - Chapter Scheme	1
2.	Fiscal Importance of Sales Tax - Growth of Buoyancy - Tax-Income Ratio and Tax Burden	3
3.	Existing Sales Tax Structure - Rates of Tax - Exemptions - Point of Levy - Input Taxation - Surcharge on Tax - Incentives to Industrial Units	11
4.	 Rationalising Sales Tax Structure Weaknesses of the Existing Structure The Specific Setting for Rationalisation Objective Criteria Reforms in Sales Tax Structure 	42
5.	Sources and Modus Operandi of Evasion - Evasion Through Recorded Transactions - Evasion Through Unrecorded Transactions	60
6.	 Enforcement Organisation and Anti-Evasion Measures The Organisational Structure Checkposts Mobile Squads Special Investigation Branch Other Anti-Evasion Measures 	100
7.	Reforming Enforcement Organisation - Weaknesses of the Existing Organisation - Proposed Reforms - Reorganisation of the Research Wing - Functions of Research Wing	148

LIST OF TABLES

Table	2.1	Sales Tax Revenue in Uttar Pradesh (1970-71 to 1989-90)	6
Table	2.2	Share of Sales Tax in State's Own Tax Revenue in Uttar Pradesh and Neighbouring States (1989-90)	7
Table	2.3	Growth Rate and Buoyancy of Sales Tax in Uttar Pradesh and Its Neighbouring States (1970-71 to 1989-90)	8
Table	2.4	Comparative State Tax Burden and Tax SDP Ratio	9
Table	2.5	Contribution of Sales Tax to Financing Revenue Expenditure	10
Table	3.1	Sales Tax Rates and Point of Levy	12
Table	3.2	Sales Tax Exemptions	15
Table	3.3	Manufacturing Prohibited for Concessions under the Scheme of New Units	24
Table	3.4	Sales Tax Incentives to New Industrial Units	25
Table	3.5	Interest-free Loans Sanctioned by the PIICUP	27
Table	4.1	Loss of Revenue due to Sales Tax Concessions to New Units	45
Table	4.2	Loss of Sales Tax Revenue due to Exemption to the State Employees Welfare Corporation (1988-89 to 1990-91)	45
Table	4.3	Revenue Implications of the Recommended Three-Rate Structure	47
Table	6.1	Growth of Checkposts in Uttar Pradesh (1974-75 to 1990-91)	103
Table	6.2	Enforcement Staff at the Checkposts in Uttar Pradesh	107
Table	6.3	Infra-Structural Facilities at Checkposts	108
Table	6.4	Flow of Vehicles from Checkposts in Uttar Pradesh (1974-75 to 1990-91)	117
Table	6.5	Activities of Checkposts in Uttar Pradesh (1974-75 to 1990-91)	121
Table	6.6	Month-wise Variations in Checkpost Activities (1989-90)	122
Table	6.7	Different Regions of Mobile Squads (As on 5.12.1990)	124

LIST OF TABLES

Table	6.8	Staffing Pattern of the Mobile Squads (As on 1.12.1990)	125
Table	6.9	Activities of Mobile Squads (1978-79 to 1990-91)	126
Table	6.10	Jurisdiction of the Units of Special Investigation Branch	132
Table	6.11	Activities of Special Investigation Branch (1976-77 to 1990-91)	133
Table	6.12	Unit-wise Activities of Special Investigation Branch (1987-88 to 1988-89)	135
Table	7.1	Structure of Traders and Sales Tax Collection According to Turnover	152
Table	7.2	Trends in Arrears in Assessment	154
Table	7.3	Year-wise Disposal of Tax Assessment Cases: (1974-75 to 1990-91)	155
Table	7.4	Revenue Effect of Independent Physical Verification Unit (A Case Study of Gauripur Checkpost)	161
Table	7.5	Applications of Forms III-C(1) and III-C(2)	163
Table	7.6	Commodities Recommended for Use of Form-31	164

LIST OF EXHIBITS

Exhibit-5.1	Schematic Diagram of Evasion of Sales Tax	6
Exhibit-5.2	Form-F	67
Exhibit-5.3	Form-H	68
Exhibit-5.4	Form-31	69
Exhibit-5.5	, Form-III-A	70
Exhibit-5.6	Form-III-B	71
Exhibit-5.7	Form-E-1	73
Exhibit-5.8	Form-E-11	74
Exhibit-5.9	Form-C	75
Exhibit-6.1	Organisation for Sales Tax Administration	102
Exhibit-6.2	Sales Tax Checkposts	104
Exhibit-6.3	Form-35	111
Exhibit-6.4	Register-I	113
Exhibit-6.5	Register-II	113
Exhibit-6.6	Register-III	115
Exhibit-6.7	Performance of Checkposts in UP	118
Exhibit-6.8	Penalties Collected by Checkposts	120
Exhibit-6.9	Performance of Mobile Squads in UP	127
Exhibit-6.10	Percentage of Defaulters to Total Number of Cases	128
Exhibit-6.11	Penalties Collected by Mobile Squads	129
Exhibit-7.1	Illustrative Case of Problems in Deciding Location of	
	Checkposts (Mohan Nagar)	159
Exhibit-7.2	Statement of Receipts and Despatches from the Checkposts	
	Documents in Karnataka	166

LIST OF ANNEXURES

Annexure-A.3.1 Goods and Classes of Persons Exempt from Tax Under Section-4 of the UP Sales Tax Act, 1948	28
Annexure-A.3.2 Raw Materials and Components Entitled for Concessions	38
Annexure-A.4.1 Rates of Sales Tax in Uttar Pradesh and Its Neighbouring States	55
Annexure-A.5.1 Commodity Flows Survey	80
Annexure-A.6.1 Location of Checkposts in Uttar Pradesh	139
Annexure-A.6.2 Inflow of Major Goods Through Checkposts in Uttar Pradesh	143
Annexure-A.6.3 Performance of Checkposts and Mobile Squads: A Statistical Analysis	145
Annexure-A.7.1 Penalties against Offences under UP Sales Tax Act, 1948	170
Annexure-A.7.2 Documentation Requirements for Tax Enforcement in Uttar Pradesh	174
Annexure-A.7.3 Present System of Data Processing	177

EXECUTIVE SUMMARY

The Government of Uttar Pradesh entrusted the Institute with a Study of the sales tax structure in Uttar Pradesh along with its administrative procedures and anti-evasion measures. The emphasis was on sources and the *modus operandi* of tax evasion and on an evaluation of the enforcement strategy of the Department.

An Interim Report indicating sources of evasion of sales tax and recommendations suggesting improvements in the system was submitted in November 1991. The Interim Report with some modifications, is incorporated into the relevant parts of different chapters of this Report.

The Study is essentially based on the data collected from the Department as also various checkposts, mobile squads and the Special Investigation Branch (SIB). The analysis has been further supplemented after personal dialogue with various functionaries of the headquarters and regional organisations as well as with various trade organisations. Also, a sample consisting of all categories of checkposts was drawn to undertake a thorough study of the administrative procedures and the inflow of goods into the State.

Fiscal Importance of Sales Tax in Uttar Pradesh

Sales tax, first levied in Uttar Pradesh with effect from April 1, 1948 to compensate for the loss arising from prohibition, has occupied an important place in the fiscal structure of the State. Accordingly, as in most States, in Uttar Pradesh too, sales tax is the most important source of government revenue, yielding 54.62 per cent of the State's own tax revenue in 1989-90. This, however, is lower than the average of 57.93 per cent for "all States".

The rate of growth of total sales tax revenue during 1970-71 to 1989-90 was 16.92 per cent per annum in Uttar Pradesh as against 17.23 per cent for all-States. However, a break-up of the total sales tax revenue into General Sales Tax (GST) and Central Sales Tax (CST) shows that the growth rate of the GST in Uttar Pradesh was 16.79 per cent per annum during the same period (as against 17.19 per cent for "all-States").

Sales tax in Uttar Pradesh has shown appreciable responsiveness to the tax base. The co-efficient of buoyancy for the period 1970-71 to 1989-90 was 1.32. It is, however, lower in Uttar Pradesh than in the neighbouring States except in Madhya Pradesh. The results of buoyancy for the GST are also not very encouraging.

The ratio of sales tax to SDP and the per capita tax burden in Uttar Pradesh as compared to the neighbouring States (except Bihar) is much lower. Also, the State tax-income ratio in Uttar Pradesh is distinctly lower than that for all the States taken together. Hence, the tax burden does not compare favourably with the neighbouring States, namely, Punjab, Rajasthan and Madhya Pradesh.

The per capita sales tax burden is Rs. 97.11 in Uttar Pradesh which is much less than the all-States aggregate (Rs. 179.93). Also, the share of sales tax in financing the revenue expenditure of the State is not as good as in most of the States. The tax-expenditure ratio (17.47 per cent) in 1989-90 is far less than the all-State aggregate (25.01 per cent).

Existing Sales Tax Structure

To begin with, sales tax in Uttar Pradesh was a multi-point tax. However, with the passage of time, and due to the growing revenue needs of the State, the point of levy was gradually changed and by 1975 it was completely switched over to a single-point structure.

In addition to the levy of general sales tax, the State levies a surcharge on dealers (called additional sales tax). Presently, the rate of surcharge is 25 per cent of the tax liability.

A large number of sales tax exemptions are granted for a variety of commodities, institutions, and activities. Various concessions are available in the form of low rates, or deferment of tax or interest-free loan. A new manufacturer of notified goods is taxed at the rates ranging between 2 and 4 per cent. Concessional rate of tax is levied only on specified raw materials with certain conditions. Raw materials are exempt when used to manufacture notified goods. Also, certain raw materials are taxed at a concessional rate when used to produce specified goods.

Medium or large units could avail themselves of interest-free sales tax loan (equivalent to sales tax paid on finished goods sold within the State) for three years, subject to a maximum of Rs.30 lakh or 50 per cent of the value of fixed assets in the unit if located in normal areas. In addition, small scale industries are given the facility of interest-free sales tax loans for three years. The loan is for the amount equivalent to GST (for sales within the State) for units having machinery and plant worth Rs.3 lakh or above subject to a maximum of Rs.50 lakh or 50 per cent of the gross value of fixed assets if the unit is located in non-backward areas.

The scheme of incentives was further amended with effect from July 7, 1991 for those units which started manufacture of notified commodities on or after April 1990. Now the units located in areas of 'A' category districts are eligible for exemptions up to 10 years, those in 'B' category districts up to 9 years, and in 'C' category districts up to eight years. Blanket exemption for full period and for all goods has now been graduated on an annual basis. For the first two years, the sale by the new units is fully exempted. For the rest of the period the tax would be in the range of 10 per cent to 90 per cent of the normal rate of tax. The limit for this exemption has also been fixed.

Weaknesses of the Existing Structure

The overall assessment of the existing sales tax structure in the State suggests that the system has the following weaknesses:

First, there is lack of uniformity in tax rates and incentives and exemptions among neighbouring States which causes trade diversion. Secondly, there exists the problem of multiplicity of rates. This has arisen owing to very fine gradation of tax rates for different commodities. At present there are 17 rates. This not only blunts the intended progressive effects but creates the need for additional calculation by the dealers causing an increase in the cost of compliance. More importantly, it creates many disputes relating to classification of commodities for the application of appropriate rates. Thirdly, the tax is of a cascading type. Since the tax is levied at the initial stage of the production-distribution process, most of the inputs and raw materials as well as capital equipments are taxed without any set-off and hence cascading takes place. Finally, the large number of tax incentives and exemptions cause revenue loss.

Setting for Rationalisation

The analysis of the weaknesses presented above, suggests that it is extremely important to rationalise the sales tax system. This, however, needs to be done in a specific setting by keeping the following specific features in view: First, the sales tax system of the State is a sub-set of the overall tax system in the country. Secondly, keeping in view the significant differences between building a regional tax system (the sub-set) and guiding the overall national tax policy, we have to keep in view the possibilities of diversion of trade and investment; and finally, there are a number of common principles that the sub-set should follow along with the national system.

Reforms in Sales Tax Structure: With the criteria of growth, equity, administrative expediency and co-ordination in view, we indicate below the changes required in the sales tax structure.

Three-rates schedule: As there are very fine gradations in the rates of tax for different commodities, a large number of rates exist in the State. Although it is true that progression could be introduced through some gradations in the rates, there is certainly no justification for having as many as 17 rate categories. We recommend that the State should have only four rates - 0, 4, 8 and 15 per cent. A high rate of 25 per cent could be maintained for Indian made foreign liquor (IMFL). The available data indicate that the State would not lose any revenue by making such adjustments in the tax rates. Such revenue-neutral rates have been given in the text of the Report.

Achieving uniformity: Once a three tier system is followed by the State, it would not be difficult to have approximation of rates with the neighbouring States. Presently, the rates vary from one State to another. This causes diversion of trade and investment activities and forces the State to change rates every now and then. Also it creates a 'tug of war' among different States. It is advisable to stop such a rate competition among different States. An important step in rationalisation, therefore, should be to have approximation in the rates with the neighbouring States.

Select exemptions: One of the reforms in the present structure is to make the rates truly general. That is, these should apply to all the commodities and transactions with very few exemptions. Point of levy: An important problem in the sales tax structure of Uttar Pradesh relates to the point of levy. The existing first-point structure is administered through checkposts and verification of various Forms issued by the Department. For want of requisite surveys, the administration of the first-point sales tax provides a number of loopholes. In addition, the first-point tax suffers from various deficiencies. For example, it causes cascading of tax, creates inefficiency in the techniques of production, provides a lower taxable base, pushes functions beyond tax point and promotes vertical integration of firms, and, therefore, militates against the objective of promoting ancillary industries. In view of these adverse economic effects and due to the declining administrative efficiency causing increase in the evasion of tax under the first-point, we recommend that in the immediate-run there should be an admixture of the first-point and a system of multi-point with set-off.

The first-point tax may be continued on a majority of commodities but on a few select commodities it is recommended that a multi-point tax with set-off be levied. Under this system, the rate of tax would be the same as for the first-point levy, but the same commodities would suffer tax at later stages as well. However, set-off would be provided for the amount of tax paid at the earlier stages. Thus, the tax on later stages would be payable on the value-added alone. If the tax is evaded at the first-point, the second dealer would have no voucher to show any proof for payment of tax at the first-point. The whole of the tax liability would then fall on the second dealer.

Taxation of Inputs: In regard to taxation of inputs, we recommend that both from the point of economic effects and for the avoidance or tax evasion, the States' policy should be to allow all the manufacturers to buy raw materials and other inputs at a concessional rate of 4 per cent and further allow a full set-off of the tax paid on raw materials against any sales tax required to be paid by them on output. However, due to this concession the State may suffer an immediate shortfall in the sales tax revenue although this would be inconsequential in the long run.

From the revenue point of view, however, the State may adopt this in phases. The first phase should include abolition of the Recognition Certificate and allowing input tax at the rate of 4 per cent with set-off from the tax payable by the final good. This should be accompanied by a similar set-off for a specified list of raw materials that are basic to most of the large units in the States. The second phase could expand this concession to the rest of the units

except those having "industrial incentives". Finally, all the units could be brought under this scheme within a period of five years. Phasing this scheme would avoid any major revenue loss to the State.

Incentives for industrialisation: The existing tax incentives basically are in the form of (a) concessional rate of tax on purchase of inputs; (b) tax-free purchases of raw materials; (c) concessional rate of tax on sales of the finished goods; (d) tax-free sales of finished goods; (e) tax-deferment or interest-free loans to manufacturers. The available data indicate that these concessions have eroded the tax base by approximately 18 per cent. Hence, the revenue implications are consequential.

In addition, in a federal set up, when one State offers liberal tax concessions, in the short-run it may succeed in diverting investment from the other States, but in the long-run, the other States would feel compelled to grant similar or larger concessions in order to avoid the outflow of investment from the State. It is, therefore, important that the States shall give only reasonable tax concessions for industries in backward areas both for attracting them and for making them competitive until they are established and can stand on their own. At the same time the States should not vie with one another to attract industries through over-generous tax concessions to the extent they would collectively stand to lose revenues and the regional industrial development would be achieved at the cost of uneconomic location of industries in the country as a whole.

Sources of Evasion

Evasion is widely practised through legal and illegal means. One category of evasion is through recorded transactions. Such evasion is attempted through false claims for exemptions often on account of alleged sales (a) of exempted goods, (b) of goods bought from registered dealers, and (c) to registered dealers in other States. Agricultural commodities and their products are often passed off without payment of tax by manipulation of documents.

Evasion through Recorded Transactions

The *modus operandi* of evasion in relation to recorded transactions is through the following devices:

- i. Suppression of local purchases: This is practised through a variety of ways. First, sales are effected without bills. Secondly, more than one consignment of goods are transported under the cover of one bill. Thirdly, the system of safe delivery is followed. Fourthly, under-pricing or under-invoicing is resorted to. And, finally the bills of reputed firms are used.
- ii. Bogus dealer: Another common form of evasion of tax takes place through the agency of a 'bogus dealer'. The modus operandi is that the principal dealer who really makes the first sale provides a bill purporting to show that he has purchased the material in question from another dealer who does not really exist. Such a dealer gets registration and provides bills which look genuine. On investigation, the first seller is often not traceable at all. When sometimes the person is discovered, he is found to be a man of no means.
- iii. Misuse of user licenses: Sometimes, goods imported on actual users' licenses find their way to the market.
- iv. Concession to autonomous bodies: Several Reports of the Comptroller and Auditor General have pointed out that grant of concessions on sales to autonomous bodies has caused considerable sales tax evasion in the State.
- v. Under-invoicing: Some dealers adopt the method of under-invoicing. They maintain the sales accounts correctly but duplicate the sources of purchases.
- vi. Misuse of prescribed Forms: This method of evasion is through the use of those very Forms that are prescribed primarily to check the evasion of tax. Form F, Form H, Form 31, and Form III (in different subscripts) are included in this category.

Form-F is used to avoid tax by showing inter-State sales as consignment transfer. Form-H is widely misused for exports to Nepal. Goods are shown to be exported to that country in large quantities and dealers obtain customs certificates showing goods actually exported. In fact, these goods are not exported at all and instead sold locally. On verification, these customs certificates are not found genuine. Since there is no inter-country forum to verify the genuineness of these certificates, misuse of Form-H is on a large scale.

Form-31 has been considerably misused by the dealers who do not keep any permanent address or immovable property in the circle where they are registered. These dealers make bulk purchases of goods and sell them expeditiously charging comparatively low rate of profit. By the time the Department is able to detect it, these dealers disappear without paying any tax. Also, public undertakings illegally give their Form-31 (issued in their names) to their contractors, thus colluding in evasion of tax.

At times, the dealers apply for registration certificate to obtain Forms-III-A, III-B and III-C. After making heavy purchases against these Forms, they disappear. Consequently, the Department is unable to collect tax on the sale of goods purchased against these Forms. Misuse of Form-III-C (1 to 5) has become considerable due to the following reasons: First, these Forms are too complicated. Secondly, these are used in bulk. Finally, there is no check against manipulations by the dealer furnishing it.

vii. Misuse of provision of Section 6(2) of the CST Act: Under Section 6(2) of the CST Act, the subsequent sale made by the transfer of documents of title, when the goods are in transit, is exempt. However, it is noticed that many of the dealers are evading tax by falsely representing that no delivery has taken place before the completion of the subsequent sale. In most cases it is found that the intermediary dealer to whom the first inter-State sale is made, takes the delivery and then sends goods to the ultimate purchaser. Usually there is improper endorsement of RR and GR.

viii. Misuse of provisions of Section-4 of the UP Sales Tax Act: Under this Section exemption is granted to a large number of goods and institutions, whose sales and purchases are exempt from the tax. Accordingly, tax evaders take recourse to this Section and show their turnover as exempt under it.

Evasion through Unrecorded Transactions

This includes evasion through suppression or non-recording of turnover. To suppress the turnover, the dealer has to do the same with the inputs or purchases. Normally, this is done through manipulation of the stock register. This category of evasion is attempted through the following methods:

Suppression through MST holders: They are holders of Monthly Season Tickets (MST), which are quite cheap. The modus operandi of the MST holders is to contact various local dealers to determine their demand. Accordingly, these persons (who possess MST) commute to Delhi and purchase requisite goods and carry the same to the towns where the local dealers pay them the full price plus an additional Rs.25 to Rs.100 per piece (or consignment). These MST holders largely operate from towns situated within a distance of 250 to 300 kilometers from Delhi.

Evasion through rail transportation: The second method of suppression of sales is to import goods from outside Uttar Pradesh through the Railways. Since the Railways do not co-operate with the sales tax department and deliver the goods without bothering to obtain an official acknowledgment by the sales tax office, the dealers take delivery without informing the sales tax department. Sometimes, the goods received through the Railways are sold to dealers out-of-State after taking the delivery but shown as sale in the course of inter-State trade. Also, city booking agencies of the Railways pose a major problem for checking tax evasion. These agencies in most of the cities operate from thickly populated and narrow lanes. As the transportation of goods from railway station to city booking agency is treated as on "rails", the Department is generally deprived of access to the goods.

Non-recording of transactions: Another important source of evasion is non-recording of the movement of goods. Various devices are adopted. First, the transporters take diverse routes to avoid the checkposts altogether. Secondly, the transporters do pass through the checkposts but misdeclare the goods carried by them. Also, dealers in goods liable to first-point purchase tax (like foodgrains, oilseeds, deshi ghee, and gur) make purchases from villages either directly from producers or through local village traders but do not show the purchases and sales in their regular accounts books. Small manufacturers having an annual turnover between Rs.2 and 3 lakh also fall in this category as they do not show their actual turnover in books and pay no tax.

Enforcement Organisation

A suitable enforcement organisation for tax administration is extremely important to perform both the functional and the institutional activities of the Department. The existing vertical organisation of the Enforcement Wing is such that overall enforcement activity is under the

supervision of the Commissioner of Sales Tax, who is in charge of all the other wings too. Under the Commissioner, at the headquarters level, an Additional Commissioner (Administration) shares the responsibility of enforcement of the tax. In addition, there is one Assistant Commissioner (A.C.) who looks after both the checkposts and the mobile squads and another A.C. who is responsible for the SIB. These ACs coordinate the work of all the regional organisations and help implement the overall policy parameters prescribed by the Commissioner. At the regional level, the State is divided into 22 administrative regions and six SIB regions. Each administrative region is headed by a Deputy Commissioner (Executive) and each SIB region is supervised by the Deputy Commissioner (SIB).

Checkposts: To begin with, the Department established 15 checkposts in 1974. Over the years, new checkposts came into being and the number rose to 30 in 1980-81, and to 50 in 1990-91.

The staff at the checkposts are sanctioned and posted according to their grades. The larger checkposts have a special post of Assistant Commissioner (Checkpost and Mobile Squads) to supervise their work. Below the Assistant Commissioner there is a sales tax officer (STO) who is incharge of the checkpost or of the shift, depending upon its size.

At most of the checkposts, the officials have to face many problems while discharging their duties due to lack of infrastructural facilities. Many of the checkposts do not have the requisite facilities of sheds, weigh-bridges, godowns, parking places, platforms for physical verification, strong-rooms for cash, telephones, and requisite police protection.

The documentation requirements at the checkposts are stupendous. All the vehicles carrying taxable goods are required to submit Form-35 (Tripsheet) in duplicate. In addition, at Mohan Nagar checkpost, the dealers belonging to trans-Hindon area having intra-State transactions, are also required to use stamp of 'AA' series.

Form-31 is also required to be presented at the checkposts. This Form, after being posted into Register-1 is verified by the Officer on duty. One of the requirements of verification is to affix a specially designed ('BB'-series) stamp on the second foil of the Form. Register-1 records the summary at the end of

each shift. The contents of the gate pass are recorded in Register-2 at the checkpost. The original foil of Form-31 is collected and sent every week to each of the regions via the headquarters.

When goods enter the State to go over to the other States, the transporter is required to obtain an in-transit pass in Form-34 and a punched stamp of the issuing office. The certificate is recorded in Register-3. On presenting this Form at the outgoing checkpost, the entries are recorded in Register-4. The copy of transit pass is retained and a new punched stamp is affixed on the second copy.

Each checkpost has a unique trend of the inflow of goods. Raw materials such as coal, timber, iron and steel, and lime stone, are main items entering through border checkposts near Bihar; consumer goods come through checkposts in Western Uttar Pradesh, mainly from Delhi and Haryana; and commodities like marble and marble chips, *kirana* items, hides and skins come from Rajasthan and Madhya Pradesh.

The performance of the checkposts evaluated with reference to the number of vehicles checked and found carrying unauthorised goods clearly evidences the role the checkposts are performing. Their performance in terms of collection of penalty from defaulting vehicles also indicates an increase. Here, it is important to note that although checkposts play an important role and they might show statistical relationship with penalty or defaulting vehicles, the manner of their working in the State have much to be desired. The Study Team found during its visit to various checkposts that with the existing meagre facilities and the lack of needed manpower the checkposts cannot perform their jobs efficaciously. The Study Team found that the vehicles are checked only cursorily, also hardly five per cent of the vehicle are examined. The vehicles are parked away from the checkposts and the documents are submitted. In general, these documents are accepted without any verification. The present manner of checking being so cursory, these checkposts serve a little useful purpose. Above all, these checkposts cause national waste of vehicle time arising from the stoppage of traffic. Also, it is a common knowledge that these checkposts are a source of irritation to, and harassment of, the business community. A number of cases of harassment brought to our notice by the business community are so appalling that even if a small percentage of them were true, that would be sufficient to tarnish the image of the Department in the

eyes of the public. It is also agreed that checkposts are a source of corruption and it would, therefore, be a sound policy to abolish the checkposts in the longrun.

Mobile squads: These squads mainly shadow the work performed by the checkposts and provide a secondary check for all the vehicles prior to their entry into the town. In addition, these squads check the godowns of transporters to ensure that the goods stocked are covered by proper documents.

It has been observed that the mobile squads do not have godown facilities to store the seized goods. Hence, whenever a seizure takes place, such goods are kept in the office except for Mohan Nagar where a proper godown is available to these squads. There is no co-ordination among the units. This is mainly due to lack of wireless sets.

The total number of mobile squads being limited to 32, their area of operation is vast. For example, in Aligarh the unit remains busy with the main township area; the other smaller towns do not get proper attention. It has also been noted that the jurisdiction of DC(SIB) is also stupendous and the DC's have no time to visit the entire area.

An analysis of the performance of the mobile squads on the basis of their activities of checking the vehicles and godowns shows that over a period of time, the collection of fines through these squads has increased substantially. The checking of godowns of transport companies has reduced over a period of time. Consequently, cases of detention of unauthorised goods from these godowns have declined. There are specific phases (during April 87 to February 1988, August 1988 to March 1989 and again in January 1990) when there was considerable increase in their activity. The trend of total defaulters as well as per cent defaulters to total cases is on the decline, suggesting that there is a need for intensive work by the mobile squads.

Special investigation branch (SIB): These units have been established to conduct surveys and investigate the records (books of accounts) of the dealers who evade the tax. The cases for investigation are mostly referred to the SIB by the other units of the department. Sometimes, other sources (viz., complaints from some disgruntled employees) also help SIBs in getting some clues for investigation.

The SIB units carry out their functions under the direct supervision of the Deputy Commissioner (SIB) and with the cooperation of DC(Executive). The State is divided into 12 divisions. Each division functions under the overall supervision of a Deputy Commissioner (SIB).

Though the number of SIB units has increased from 10 to 20, its activities seem to have declined at least in terms of the number of surveys. Hence, the SIB has not been able to unearth the cases of evasion as well as of duplicate accounts at a desirable level. A study of the activities of the SIB indicates that its anti-evasion efforts have suffered considerably over a period of time. This is reflected in the ratio of the number of surveys conducted by the SIB to the total number of dealers. Also, regional variations exist in terms of number of surveys.

Other Measures

In addition to having the above anti-evasion machinery, the Department has taken various measures to combat the menace of tax evasion. The measures adopted by the Department could be classified into two categories: First, it has been the endeavour of the Department to apprise its officers of the various methods of evasion. This is done through circulars, monthly magazines and special instructions issued from time to time. And, secondly, the Department had attempted to give some incentives to the officers in the form of medals and cash awards. However, these incentives have been discontinued after 1988-89.

Reforming Enforcement Organisation

The existing enforcement organisation has the following weaknesses:

i. Inadequate verification for the issue of registration certificate (RC): The procedures laid down for the issuance of RC is not given due emphasis and the enquiry is performed perfunctorily. For want of adequate verification, the "bogus dealers" enter into the system.

ii. Lack of knowledge of stop-filers¹: It is essential to keep track of

^{1.} Stop-filers are those dealers who are registered with the department but stop filing returns and making timely payments.

submission of return and payment of due tax for all the registered dealers. However, this is not attempted and the Department lacks knowledge of stop-filers. This encourages unscrupulous elements to enter into the system.

- iii. Inadequacies in the penalty structure: Tax evasion could be checked when there is deterrent penalty. The existing penalty structure of the sales tax system in Uttar Pradesh is simple and the rates are extremely low. These are inadequate to deter anyone from evading the payment of tax.
- iv. Lack of requisite trained staff and incentives: Tax officials in Uttar Pradesh lack requisite training in assessment, audit, interpretation of the law as well as the process and procedures of enforcement. Also, there are no incentives for taking special pains to curb or unearth tax evasion. The incentive scheme which existed earlier has been abandoned.
- v. Misallocation of the staff: A large amount of time and energy of tax officers is allocated to full assessment of all the registered dealers. Hence, the time required on surveys and on other anti-evasion activities is simply not available.

Proposed Reforms

In view of the above weaknesses of the existing organisation, we recommend the following reforms:

i. Strict scrutiny of dealers seeking registration: The scrutiny of dealers seeking Registration Certificate (RC) needs to be tightened. It has been pointed out that presently the scrutiny of the new dealer is not being carefully done. With a view to checking the entrance of the new dealer into a system of registered dealers, the Study Team strongly recommends that a system of double-check be followed before an RC is issued. The double-check could be through two agencies. First, the existing system of verifying the bonafides of the dealers could be retained to have one check. Secondly, the new check could be through a regional agency of a "region". Any application for registration would go to both these agencies. Each one of these should be required to send a report on the bonafides of the dealer. Only when both the agencies approve the bonafides of the dealer, an RC should be issued.

- ii. Restoration of market surveys: The Study Team feels that the total number of dealers presently registered with the Department does not indicate capturing all the potentially taxable dealers of the system. This is mainly due to abandoning of the market surveys.
- iii. Providing each dealer with a TIN: The Department must provide just one registration number to all the dealers, whether under the GST or under the CST. This could be called a Tax Identification Number (TIN). Also, in the long-run, as recommended by the Tax Reforms Committee, the same TIN could be used for other commodity taxes too.
- iv. Efficiency in assessment of dealers: There is a considerable delay in completing assessment of the dealers. Most of the cases are assessed after three years. Such a long gap in assessment enables 'bogus dealers' to get into the system and misuse 'declarations'. The assessment must, therefore, be attempted immediately after the expiry of the year of filing the return.
- v. Establishing inter-State investigation cell: A great deal of evasion takes place through bogus inter-State sales. The Study Team feels that it is useful to establish an Inter-State Investigation Cell (ISIC) to check all the aspects related to exports to neighbouring countries as also the inter-State transactions. Such an ISIC is already operative in States like Karnataka.
- vi. Establishment of a legal cell: The existing practice for enforcement of tax laws is to have compounding of penalty for the offenders. This is mainly due to two reasons. First, once prosecution is launched and the case is taken up for hearing, the accused invariably contests the prosecution. This implies stagnation of the progress of other work of the Assessing authority. The Assessing authorities, therefore, have become averse to attempting prosecution and turn to the easy way of compounding offences. Secondly, the Departmental officers do not possess sufficient knowledge either of law or of administrative procedures to prepare a proper charge-sheet for a successful prosecution. In view of the above causes responsible for compounding, it is strongly recommended that the Enforcement Wing should have a Legal Cell attached to the Headquarters. Whenever prosecution cases are taken up by the Enforcement Wing, the cases should be handed over to the Legal Cell for filing charge-sheets and conducting trials.

- vii. Establishment of police cell: The Enforcement Wing should be reorganised to have a Police Cell to assist their work. This Cell should be headed by a person of the rank of a Deputy Inspector General (DIG). But the work of the Cell should be under the control of the Commissioner of Sales Tax.
- viii. Providing requisite infrastructure facilities at the checkposts and for the mobile squads: Almost all the checkposts lack requisite facilities for their efficient working. Most of these do not have godowns, parking place, platforms for physical verification and strong room for cash. It is essential that these facilities are provided at all the checkposts. An important pre-requisite at the checkpost is a weigh-bridge which is crucial to a proper examination of the vehicles. These bridges should be established but be owned by private personnel. The Department could simply assure them sufficient business by asking most of the vehicles to be weighed. This could be a very good practice to keep track of the correctness of the goods declared by the transporter.
- ix. Provision of adequate staff at the checkposts: Most of the checkposts do not have adequate staff to perform their functions properly. At many of the checkposts even the sanctioned staff is not made available. It is essential that an adequate number of personnel are posted at the checkposts, based on an Organisation and Methods (O and M) Study for each of the activity.
- x. Suitable location of checkposts: The Study Team observed that at some important checkposts, the location decided by the Department needs to be reviewed. The location of the Mohan Nagar and its supplementary checkposts, for example, is such that a vast area is not serviced either by Transport Nagar checkpost or by Karkarapul checkpost. It is essential that to check tax evasion, there must be re-location of some of the posts.
- xi. Creation of an independent unit for physical verification: Adequate facilities for physical verification are required at the checkposts. This includes necessary man-power and infrastructure facilities. Also, an important requirement is to have trained staff to undertake physical verification. For want of adequate staff only 2 to 3 per cent of the vehicles are physically checked. It is felt that at least 10 per cent of the vehicles carrying mixed goods need to be physically verified. All such vehicles normally mis-declare the contents in the vehicles. It is, therefore, recommended that the task of physical verification be separated from the routine work of the checkpost. For this purpose a special Physical Verification Team (PVT) comprising officers and associates be

installed at all the checkposts or at important checkposts on a rotation basis. Such an experiment of PVT at Gauripur (Meerut) checkpost has had exemplary results.

xii. Reforms in documentation: A large number of Forms have been prescribed under the U.P Sales Tax Rules. The number of Forms required to be used in the system is stupendous. We recommend reforms as follows:

Form III-B could be abolished. The series of Form III-C introduced for the goods taxed at the first purchase, could be rationalised. It is felt that these Forms are not clearly understood either by the Departmental officer or by the dealers. At many occasions erroneous decisions have been taken by the officers. Hence, we recommended to have two Forms i.e., Form-III-C(1) and III-C(2): the rest of the Forms of the series be abolished.

Form-31, a declaratory Form used for import of goods into the State by a dealer, causes increase in the work load of the Department due to administration of a large number of such Forms. Hence, applying this Form to all the imports is not useful. The Form may be mandatory for big dealers and that too only for commodities yielding more than one per cent of revenue.

Form-32 may be abolished. Form-35 is a trip sheet supposed to be filled-in and authenticated by the driver. However, the Study Team observed that these are in practice filled-in by some professional writers. At many of the busy checkposts these persons act as agents and manage the passing of vehicle without due Forms. Since Form-35 does not serve any useful purpose, we recommend that this be abolished.

xiii. Cross verification of documents: The existing system for cross-verification is to collect all the declarations through Form-31 at checkposts and to send them to the respective assessing authorities. However, the Study Team observed that inspite of the Forms reaching the Office of the assessing authority, these are not properly used by them due to paucity of time. It is, therefore, recommended that a system of computerisation be introduced to take care of such verification. A statement of sales and purchase of all the concerned dealers could be prepared. Such a statement could obviously be used by the assessing authority. To begin with, details of sales and purchases by large dealers having turnover of over Rs 3 lakh could be attempted for a few selected commodities.

xiv. Revision of penalty provisions: There seems to be a very dangerous trend in the State to compound all the offences. Instructions should, therefore, be issued to the officers of the Enforcement Wing that grave offences, especially offences that are suggested to be cognizable ones, should not be compounded. The Study Team feels that the penal provisions under the Act need to be revised to make them deterrent. In fact, all the provisions of penalty should be reviewed.

xv. Reward for cash incentives: Flow of confidential information is generally possible when some sort of cash incentive is given to the informers. Such a practice is prevalent in the departments of income tax, customs as well as central excise. Keeping in view the prevailing scheme of awards under departments of these central taxes, the Study Team proposes that under sales tax laws a cash award must be given for a case involving at least Rs.10,000 as tax and penalty.

Reorganisation of the Research Wing

In view of the increasing importance of collection and maintenance of the relevant data on a continuous basis for the efficient administration of sales tax and for the timely formulation of its policies, it is imperative to develop a sound information system for the tax. With this end in view the existing Research Wing at Headquarters Organisation needs to be restructured. Reorganisation is necessary in terms of both its scope and of its staffing pattern.

Conclusion

Sales tax is the most important source of government revenue contributing approximately half of the State's own tax revenue. However, its buoyancy as well as the per capita tax burden is low as compared to most of the neighbouring States. Also, the role of sales tax in financing the revenue expenditures is not as good as in most of the States. With a view to making the structure of tax more buoyant and raising further resources to finance revenue expenditure, the existing system needs to be assessed.

The Study Team finds that there are some weaknesses in the existing tax structure. First, there exists the problem of multiplicity of rates. This has arisen due to very fine gradation of tax rates for different commodities. This not

only blunts the intended progressive effects but creates the need for additional calculations by the dealers causing an increase in the cost of compliance. In addition, the existing tax is of cascading type. Since, the tax is levied at the initial stage of production-distribution process, most of the inputs and raw materials as well as capital equipments are taxed without any set-off and hence cascading takes place.

In the light of the above weaknesses, the Study Team recommends that the State should rationalise the structure as well as its operations. The attempt has to be aimed at both the immediate-run and at the medium-run reforms. We have presented measures to take care of both these aspects. We hope the reforms recommended would yield larger resources both in the immediate and in the medium-run.

Chapter 1

INTRODUCTION

In June 1990, the Government of Uttar Pradesh entrusted to the Institute the task of examining the sales tax structure in Uttar Pradesh along with its administrative procedures and anti-evasion measures. The emphasis is on the *modus operandi* of tax evasion and on an evaluation of the enforcement strategy of the Department. The Study is expected to make recommendations for structural reforms and improvements in the overall system.

Terms of Reference

The terms of the study are as follows:

- a. To analyse the existing sales tax rates and formulate principles of possible reforms in the rate structure;
- b. to identify possible sources of evasion and to have an analysis of flow of goods and trade practices adopted in respect of a few select commodities;
- c. to evaluate the anti-evasion measures adopted by the Department and to suggest changes in the organisational structure of the enforcement wing; and
- d. to recommend changes in the prescribed Forms, procedures and related laws to have an improved enforcement.

Interim Report

An Interim Report indicating sources of evasion of sales tax and a few recommendations suggesting improvements in the system was submitted in November, 1991. The Interim Report with some modifications, is incorporated into the relevant parts of the different chapters of this Final Report. The delay in submission of both the Interim and the Final Reports has been caused by several rounds of agitations in the State on account of the Mandal-Mandir issues and the consequent delay in the availability of the requisite data.

Selection of Samples

To carry out a thorough study of the flow of goods from one place to another, especially after imports, a sample representing all categories of checkposts was selected. The Study Team visited all these places to understand the administrative organisation and procedures prevailing at the checkposts and also to comprehend the flow of goods through these posts. Efforts were made to obtain necessary data of imports into as well as exports of goods out of the State. The Study Team also visited major trading centres in the State to comprehend the operations of the tax in the State.

The Study is essentially based on the data collected from the Department including checkposts, mobile squads and the Special Investigation Branch. The analysis has been further supplemented by personal dialogue with various functionaries of the headquarters and regional organisations as well as with various trade organisations.

Chapter Scheme

The Report is organised as follows: Chapter 2 is concerned with the analysis of trends in sales tax revenues in the State. In this chapter, an attempt has also been made to compare buoyancy of the tax as well as the tax effort of Uttar Pradesh with the neighbouring States. Chapter 3 discusses the existing sales tax structure of the State. This includes rates, exemptions, and point of levy.

The assessment of the Study Team regarding weaknesses of the existing sales tax system as also its recommendations are presented in Chapter 4. The next chapter analyses sources and *modus operandi* of tax evasion in the State. This includes evasion through recorded as well as unrecorded transactions. Also, it presents an account of flow of selected goods into the State and relates it with the *modus operandi* of evasion. The next chapter presents the enforcement organisation for sales tax administration in the State. It includes checkposts, Special Investigation Branches as well as mobile squads. The final chapter gives an assessment of the enforcement organisation as well as enforcement procedures. Along with the analysis of weaknesses in the existing system, this chapter puts forward recommendations to improve efficiency of the tax administration and to combat tax evasion in the State. The Executive Summary giving conclusions and recommendations of the Report is presented at the beginning of the Study.

Chapter 2

FISCAL IMPORTANCE OF SALES TAX

Sales tax was first levied in Uttar Pradesh with effect from April 1, 1948 to compensate for the loss arising from prohibition. Initially, its yield was low at a modest level of Rs.4.23 crore in 1948-49 but over the years it has occupied an important place in the fiscal structure of the State. Sales tax yield in 1970-71 was Rs.62.27 crore, whereas it increased to Rs.350.85 crore in 1980-81, and to Rs.1337.39 crore in 1989-90 (Table 2.1). As in most States, in Uttar Pradesh too, sales tax is the most important source of government revenue, yielding 54.62 per cent of the State's own tax revenue in 1989-90 (Table 2.2). This, however, is lower than the average for all the States. For 'all-States' the share of sales tax in States' own tax revenue was 57.93 per cent.

Growth and Buoyancy

The rate of growth² of total sales tax revenue during 1970-71 to 1989-90, as shown in Table 2.3, has been 16.92 per cent per annum in Uttar Pradesh as against 17.19 per cent per annum for all-States. As the growth of the Central Sales Tax (CST) is affected by factors beyond the control of the State, only the growth of the General Sales Tax (GST) is analysed independent of the CST. The rate of growth calculated separately for the General Sales Tax (GST)³ has been 16.79 per cent in Uttar Pradesh which is low as compared to the all-States aggregate and also the neighbouring States of Haryana and Rajasthan. However, the growth of the tax in Uttar Pradesh is high as compared to the other neighbouring States of Bihar and Madhya Pradesh.

Sales tax in Uttar Pradesh has shown positive responsiveness to the tax base. The buoyancy of the tax showing normal automatic growth in revenue due to growth in base (i.e., State Domestic Product) plus the effect of additional resource mobilisation,

^{1.} Sales tax yield comprises State general sales tax, Central sales tax, motor spirit tax and purchase tax being levied by the State.

^{2.} The growth rate has been calculated by the relationship $Y_t = ab^t$, where b = (1+r); Y_t is tax revenue and t is time which varies from 1 to n.

^{3.} General Sales Tax (GST) is defined as total sales tax minus CST. It includes UP Sales Tax, sales tax on motor spirit and purchase tax levied by the State.

suggest that the tax has been buoyant over the years (Table 2.3).⁴ The coefficient of buoyancy of the total sales tax revenue for the period 1970-71 to 1989-90 in Uttar Pradesh is 1.32. The buoyancy, is however, lower in Uttar Pradesh than in the neighbouring States except Madhya Pradesh, where it is 1.21. The coefficients of responsiveness estimated separately for the GST also shows that the buoyancy of the GST is low in Uttar Pradesh compared to Bihar (1.33), Rajasthan (1.46) and the all-States average (1.37) during the reference period. However, the buoyancy in Uttar Pradesh is high compared to Haryana, and Madhya Pradesh. Thus the growth rate as well as buoyancy of the tax in Uttar Pradesh is reasonably high.

Tax-Income Ratio and Tax Burden

In addition to responsiveness, the ratio of sales tax to SDP and the per capita State tax burden for Uttar Pradesh and for the neighbouring States for selected years as shown in Table 2.4, reveal that in 1989-90, the per capita sales tax burden in Uttar Pradesh was Rs.97.11 as compared to the all-States average of Rs.179.93. However, the per capita sales tax burden in Uttar Pradesh, as compared to the neighbouring States except Bihar (Rs.75.23) and Madhya Pradesh (Rs.92.35) is low.

As the comparison of per capita tax burden does not make any allowance for variations in per capita incomes, the tax burden in terms of sales tax-income ratios have also been compared. In 1989-90, this ratio in Uttar Pradesh for total sales tax was distinctly lower than that for Haryana, Rajasthan and all-States aggregate. However, when the tax-income ratio is analysed for the general sales tax alone, the ratio is low as compared to all-states average and Rajasthan only. The ratio is high as compared to Bihar, Haryana and Madhya Pradesh.

The fiscal importance of the tax can also be judged by its share in financing revenue expenditure as shown in Table 2.5. The sales tax-expenditure ratio of 17.47 per cent in Uttar Pradesh in 1989-90 is high as compared to Bihar. However, it is less than the all-states aggregate (25.01 per cent) and Haryana (24.40 per cent), Madhya Pradesh

^{4.} The buoyancy is estimated through the relationship

Log Y_t = Log a + b Log X_t

where Y_t is tax revenue and X_t is State income (or its component). b is the buoyancy coefficient showing change in tax revenue in respect to a unit change in State income.

(19.06 per cent), and Rajasthan (21.96 per cent). This comparison for general sales tax, however, shows that the tax-expenditure ratio in Uttar Pradesh is high in comparison to Bihar, Haryana and Madhya Pradesh.

Conclusion

The overall trend in the yield of sales tax in Uttar Pradesh in comparison with the neighbouring States indicates that the fiscal importance of the tax has increased. Although the tax burden does not compare favourably with other States, these performance indicators, suggest that the State is doing well in comparison to some of the neighbouring States but not doing so well in comparison to all-state average. However, it is believed that the buoyancy could be further increased by rationalising the structure and checking the tax evasion. An attempt would be made to analyse these aspects in the following chapters.

Table 2.1

Sales Tax Revenue in Uttar Pradesh (1970-71 to 1989-90)

(Rs Crore)

Year	Total sales taxes	General sales taxes	Central sales tax	GST as % of total sales taxes	CST as % of total sales taxes
1970-71	62.27	57.26	5.01	91.95	8.05
1971-72	70.50	65.41	5.09	92.78	7.22
1972-73	86.80	80.52	6.28	92.76	7.24
1973-74	101.18	95.91	5.27	94.79	5.21
1974-75	135.42	124.87	10.55	92.21	7.79
1055 51	200.26	101.70	16 50	02.04	7.96
1975-76	208.26	191.68	16.58	92.04	
1976-77	243.17	219.70	23.47	90.35	9.65
1977-78	246.03	226.68	19.35	92.14	7.86
1978-79	272.25	249.24	23.01	91.55	8.45
1979-80	302.52	280.55	21.97	92.74	7.26
1980-81	350.85	322.66	28.19	91.97	8.03
1981-82	453.35	408.87	44.48	90.19	9.81
1982-83	486.98	434.71	52.27	89.27	10.73
1982-83	551.14	496.77	54.37	90.13	9.87
1984-85	630.91	565.46	65.45	89.63	10.37
1704-03	030.71	303.40	05.45	07.05	10.0.
1985-86	734.26	651.93	82.33	88.79	11.21
1986-87	856.90	781.80	75.10	91.24	8.76
1987-88	954.03	879.38	74.65	92.18	7.82
1988-89	1090.22	993.88	96.34	91.16	8.84
1989-90	1337.39	1243.34	94.05	92.97	7.03

Source: Reserve Bank of India, Bulletin (Various Issues).

Table 2.2

The Share of Sales Tax in State's Own Tax Revenue in Uttar Pradesh and Neighbouring States (1989-90)

State	Sales tax revenue (Rs.crore)	State's own tax revenue (Rs.crore)	Share of sales tax in State's own tax revenue (per cent)
Uttar Pradesh	1337.39	2448.58	54.62
All-States	15060.11	25995.10	57.93
	-		
Bihar	643.85	924.81	69.62
Haryana	415.18	910.12	45.62
Madhya Pradesh	n 720.39	1577.86	45.66
Rajasthan	592.40	1072.51	55.23

Source: As Table 2.1.

Table 2.3

Growth Rate and Buoyancy of Sales Tax etc. in Uttar Pradesh and Its Neighbouring States (1970-71 to 1989-90)

Details	Growth rate (per cent)	Buoyancy coeffi- cient
Own Tax Revenue	15.77	1.23
Total Sales Taxes	16.92	1.32
General Sales Tax	16.79	1.31
Own Tax Revenue	16.18	1.28
Total Sales Taxes	17.19	1.35
General Sales Tax	17.43	1.37
Own Tax Revenue	13.67	1.12
Total Sales Taxes	16.44	1.33
General Sales Tax	16.56	1.33
Own Tax Revenue	16.92	1.28
Total Sales Taxes	17.82	1.34
General Sales Tax	16.90	1.29
Own Tax Revenue	16.28-	1.20
Total Sales Taxes	16.43	1.21
General Sales Tax	16.67	1.23
Own Tax Revenue	16.49	1.33
Total Sales Taxes	17.63	1.41
General Sales Tax	18.28	1.46
	Own Tax Revenue Total Sales Taxes General Sales Tax Own Tax Revenue Total Sales Taxes General Sales Tax Own Tax Revenue Total Sales Taxes General Sales Tax Own Tax Revenue Total Sales Taxes General Sales Tax Own Tax Revenue Total Sales Taxes General Sales Tax Own Tax Revenue Total Sales Taxes General Sales Tax Own Tax Revenue Total Sales Taxes General Sales Tax Own Tax Revenue Total Sales Taxes	Tate (per cent)

Table 2.4

Comparative State Tax Burden and Tax-SDP Ratio

Year	% of SDP		Tax as Per capita sales tax (Rs)		
			- Total	General	Central
		Genera			
Uttar Prad	lesh				
1970-71	1.46	1.35	6.96	6.40	0.56
1975-76	2.97	2.74	20.77	19.11	1.65
1980 -8 1	2.51	2.31	31.23	28.72	2.51
1985-86	3.01	2.67	58.37	51.82	6.54
1989-90	3.51	3.26.	97.11	90.28	6.83
All States					
1970-71	2.39	1.93	13.80	11.15	2.65
1975-76	3.48	2.81	31.31	25.27	6.03
1980-81	3.98	3.24	5 6.05	45.67	10.38
1985-86	4.75	3.90		89.95	19.53
1989-90	5.04	4.21	179.93		29.43
Bihar					
1970-71	1.70	1.25	6.68	4.93	1.75
1975-76	2.34	1.99	14.93	12.70	2.23
1980-81	2.97	2.63	27.37	24.28	3.10
1985-86	3.06		49.33	49.33°	N.A
1989-90	3.23	2.35	75.23	54.81	20.42
Haryana					
1970-71	2.00	N.A	17.09	N.A	N.A
1975-76	3.06	1.94	42.83	27.06	15.76
1980-81	3.52	3.52	80.92	80.92	N.A
1985-86	4.27	2.52	159.20	94.09	65.11
1989-90	4.36	2.79	256.92	164.38	92.54
Madhya Pr	adesh				
	1.06	0.78	8.02	5.94	2.08
1975-76	1.53	1.17	20.60	15.79	4.81
	1.43	1.11	31.44	24.48	6.96
1985-86	1.71	1.29	5 8.81	44.50	14.31
1989-90	1.75	1.34	92.35	70.79	21.56
Rajasthan					
1970-71	1.69	1.49	10.68	9.41	1.27
1975-76	2.62	2.20	22.38	18.78	3.60
1980-81	3.56	3.17	42.38	37.71	4.67
1985-86	4.34	4.34	85.25	85.25	N.A
1989-90	4.37	4.10	136.40	128.07	8.33

N.A Data not available.

Table 2.5

Contribution of Sales Tax to Financing Revenue Expenditure

Year	Sales tax as % of revenue expenditure			
	Total	General	Central	
Uttar Prad	och			
1970-71	18.35	16.87	1.49	
1975-76	25.67	23.63	2.05	
1980-81	20.44	18.80	1.64	
1985-86	19.82	17.59	2.22	
1989-90	17.47	16.24	1.23	
All-States	17.77	10.2	1.20	
1970-71	22.60	18.26	4.35	
1975-76	27.90	22.52	5.38	
1980-81	26.25	21.39	4.87	
1985-86	25.72	21.13	4.59	
1989-90	25.01	20.92	4.09	
Bihar	25.01	20.72	****	
1970-71	16.32	12.05	4.28	
1975-76	23.99	20.40	3.59	
1980-81	20.35	18.05	2.30	
1985-86	17.83	17.83	N.Á	
1989-90	16.32	11.89	4.43	
Haryana				
1970-71	22.31	N.A	N.A	
1975-76	26.47	16.73	9.74	
1980-81	26.45	26 45	N.A	
1985-86	27.43	16.21	11.22	
1989-90	24.40	15.61	8.79	
Madhya Pr	adesh			
1970-71	20.72	15.34	5.38	
1975-76	27.40	21.00	6.40	
1980-81	19.68	15.33	4.35	
1985-86	19.93	15.08	4.85	
1989-90	19.06	14.61	4.45	
Rajasthan				
1970-71	13.51	11.91	1.61	
1975-76	19.44	16.31	3.13	
1980-81	21.43	19.07	2.36	
1985-86	22.24	22.24	N.A	
1989-90	21.96	20.62	1.34	

N.A Data not available.

Chapter 3

EXISTING SALES TAX STRUCTURE

Sales tax was first levied in Uttar Pradesh as a multi-point tax in 1948. In addition, a single-point tax was also levied on a few select commodities. Initially there were many commodities enjoying exemptions. However, with the passage of time, and due to growing revenue needs of the State, many of the exemptions were given up. The point of levy was also gradually changed and by 1975, there was a complete switch over to a single-point structure.

Purchase tax was introduced on October 1, 1964 on four commodities, namely, foodgrains, gur, oil seeds and deshi ghee. The list was gradually enlarged to include several commodities.

Rates of Tax

Uttar Pradesh has attempted to frame a rate structure by which the burden of sales tax is low on necessities and the luxury items and consumer durables are taxed at a higher rate (Table 3.1). On the basis of these criteria, the existing rate structure could be analysed as follows:

Most of the necessities are taxed at a low rate. For example, cereals and pulses are taxed at 4 per cent, whereas other food articles and conventional necessities are taxed at rates ranging between 5 to 10 per cent. Books and stationery articles, domestic fuel items, kerosene and cooking gas, candles and match boxes, furnace oil, medicines, readymade garments and footwear are taxed at the rate ranging from 4 to 12 per cent.

Consumer durables and luxury items are normally taxed at higher rates. The list of such articles is very long and includes stainless steel, domestic electrical appliances, clocks, refrigerators, furniture, radios, and TV which are taxed at 12 per

^{1.} The exemptions included cereals, pulses, flour, gur, fish, salt, fertilisers, coal, fuel, wood, kerosene, ghani oil and paper. Some of the goods were exempted on payment of annual fees (compounding system). These goods included bones, bullion and specie, goods sold from army canteen, cotton waste, cooked food, lubricants, raw cotton, hides and skins, medicines and pharmaceutical preparations and tobacco (hookka).

Table 3.1

Sales Tax Rates and Points of Levy in Uttar Pradesh

			• •
SI. O No.	Commodity	Rate (%)	Point of levy
1.	Cereals and Pulses		
1.1	Atta, maida and suji	4	FS
1.2	Cereals and pulses	4	FP
	•		
2.	Other Food Articles	4-10	
2.1	Edible oils	5	FS
2.2	Vanaspati ghee	10	FS
2.3	Ghee (pure)	6	FP
2.4		8	FS
2.5		4	FP
2.6		8	FP
2.7		8	FS
2.8	• • •	8	FS
2.9		5	LP
	Milk food and powder	6	FS
2.11	Biscuits, breads & cakes, toffees etc.	5	FS
3.	Books and Stationery	6&8	
3.1		6	FS
3.2	Instrument boxes and other stationery	8	FS
4.	Fuel Items	4-8	
4.1	Firewood	4	FS
4.2	Coal and coke	4	LP
4.3		4	FS
4.4	Furnace oil	5	FS
4.5	Candles, match box, kerosene, cooking		FS
4.6	Crude oil		LP
4.7	Petrol	2 4	FS
5.	Toilet Articles	6-12	
5.1	Washing soaps	6	FS
5.2	Shaving products	8	FS
5.3	Cosmetics and hair oils	12	FS
5.4	Tooth brushes, and paste, toilet soap,	8	FS
	boot polish		
6.	Medicines	6	FS
7.	Garments and Footwear	4&8	
7.1	Cotton hosiery products and garments	4	FS
7.2	Footwear	8	FS
8.	Cycle and Accessories	8	FS

Table 3.1 (cont'd)

9.	Refreshment and Addiction Articles	5-26	
9.1	Aerated water	12	FS
9.2	Indian made foreign liquor	26	FS
9.3	Opium	26	FP
9.4	Ice	8	FS
10.	Consumer Durables Including Gold		
	and Silver	2-12	
10.1	Gold and silver and their coins	4	FS
10.2	Bullion and specie	2	FP
10.3	Articles of gold and silver	6	FS
10.4	Ivory products	8	FS
10.5	Marble and its products	6	FS
10.6	Synthetic gems and their stones	8	FS
10.7	Articles of stainless steel	12	FS
10.8	Ladies hand-bags	8	FS
10 9		8	FS
	Suit cases and attache cases	8	FS
	All kinds of stoves	8	FS
	Incandescent lanterns and lamps	8	FS
10.13	Domestic electrical appliances like	12	FS
10 14	AC, fan, refrigerators	10	EC
	Clocks and time pieces	12	FS
10.15	Aluminium wooden and raw furniture,	12	FS
10.16	steel almirahs, etc.	12	EC
10.16	Wireless reception and sound	12	FS
10 17	transmitting instruments	12	FS
	Cinema equipment	12 10	
	Heavy motor vehicles	10	LP FS
	Motor cars, cycles and their parts	10	FS
10.20	Lifts operated by power	8	FS
10.21	Tyres and tubes Aluminium wares	8	FS
	Fur and its articles	12	FS
10.23	Tabulating and calculating machines	12	FS
10.25	Binoculars and telescopes	12	FS
10.26	Sewing machines	8	FS
10.27	Vacuum flasks	12	FS
10.28	Playing cards	10	FS
10.29	Crockery and cutlery	10	FS
10.30	Floor and wall tiles	12	FS
10.31	Arms and ammunition	12	FS
10.32	Cigarette cases and lighters	8	FS
10.33	Sheets, cushions and pillows	12	FS
10.34	Other rubber products	8	FS
10.35	Pile carpets	10	FS
	Precious stones	10	FS
10.37	Dry cell batteries	8	FS

Table 3.1 (Cont'd)

10.39 10.40 10.41 10.42	Glass bangles Locks and keys Bedding material in cotton Musical instrument Plastic goods Synthetic mica products	8 6 6 8 8 10	FS FS FS FS FS
11.	Raw Materials	2	T C
11.1	Mica	3	FS
11.2	Manganese	4	FS
11.3		4	LP
11.4	Coal and coke (Section 14 of CST)	4 4	LP
11.5	Oil seeds (Section 14 of CST)		FP
11.6 11.7	Jute (Section-14 of CST)	4	FP FS
11.7	Cotton yarn (Section-14 of CST) Cotton waste	2 4	FS FS
11.8		4	LP
11.10	Iron and steel (Section-14 of CST) Cement and its items	10	FS
	Chemical fertilisers	5	FS
	Fungicide, pesticides	6	FS
	Bamboos	12	FS
	Timber	12	FS
	Tendu leaves	10	FS
	Copper wire	4	LP
	Goat hair	8	FS
	Raw wool, wool tops and yarn, sewing	2	FS
11,10	thread and balls, staple yarn, woollen	_	
	knitting yarn		
11.19		2	FS
	Cotton	$\frac{2}{4}$	LP
11.20		,	D.
12.	Lubricants and Other Aids to		
	Production	8-12	
12.1	Dyes, paints and lacquers	12	FS
12.2	Lubricants	11	FS
12.3	Potash and explosives, starch, caustic	8	FS
	soda and other chemicals		
13.	Machinery of All Kinds	8	FS
1.4	Double Maked I		
14.	Packing Materials	4	rc.
14.1	Empty tins and empty barrels	9/11	FS
14.2	Polythene and alkaline	8/11	FS
14.3	Bitumen as packing materials, cartons, bottles, etc.	, 8	FS
	· ·		
15.	General Rate	8	FS

Notes: FS: First-point sale; Source: Annexure A.4.1. FP: First-point purchase; LP: Last-point sale;

Table 3.2

Sales Tax Exemptions in Uttar Pradesh

I. Exemptions for Necessities:

Food Items:

- 1. Edible oils pressed on *Ghanies*, by human or animal power.
- 2. Eggs.
- 3. Fresh fruits and green vegetables.
- 4. Khandsari sugar.
- 5. Kutu, Ramdana, Singhara (Whether fresh, dried or boiled) Kutu flour and singhara flour.
- 6. Laiya (Murmura), Lava (Khil), Chiwra and parched gram.
- 7. Milk and milk-products.
- 8. Sugar.
- 9. Pure til oil.
- 10. Meat and fish, undried and untinned.

Non-Food Items:

- 1. Ambulance Vans.
- 2. Cattle fodder.
- 3. Country spirit.
- 4. Hearing aids.
- 5. Ink in powder, tablet or liquid form meant for writing.
- 6. Newsprint.
- 7. Slates, slate-pencils and chalks sticks.
- 8. Condoms and ICUD (commonly known as 'loop').
- 9. Religious pictures.
- 10. Shellac including stick lac, paseva, mulamma, button lac, and Kiri.
- 11. Sale of spectacles by doctors.
- 12. Earthen pots and toys.

II. Exemptions for Specific Institutions

- 1. Sales of 'Water Mark Paper' by Government treasuries and sub-treasuries in U.P.
- 2. Sale of postal stationery by post offices in the State.
- 3. Sale/purchase of any goods by or to certain specified institutions.

III. Exemptions to Raw Materials, Inputs and Packing Materials

Agricultural

- 1. a. Agriculture implements and parts thereof.
 - b. Tractor-driven or power-driven implements.
- 2. Fertiliser and manure other than chemical fertilisers.
- 3. Livestock.
- 4. Balanced poultry feeds.
- 5. Cane seeds.
- 6. Sanai and dhaincha seeds.
- 7. Seeds certified by the Certification Agency under the Seeds Act, 1956.

Table 3.2

Non-Agricultural:

- 1. Purchase and sale of brass, copper, zinc, or scrap thereof by a dealer known as karkhanedar who manufactures and sells art brassware, brass utensils or parts thereof, in his own gulli, daria, or para phattis for use by him in the manufacture of such art brasswares, brass utensils or parts thereof. And, purchase of the aforesaid unfinished goods (kora maal) by dealer other than karkhanedar.
- 2. Sales of bardana (packing material) and containers.
- 3. Sale of crepe-woven paper to newspaper establishments.
- 4. Sale of synthetic yarn or the manufacture thereof to any industrial unit set-up for crimping or texturising such yarn or to powerlooms.
- 5. Animal hair.
- 6. Bones.
- 7. Dommuts and mother of pearl.
- 8. Equipments generating or utilising renewable sources of energy.
- 9. Forgings and castings of razors and scissors.
- 10. Pan other than prepared pan.

Source: Annexure A.3.1.

cent. However, bullion and specie are taxed at 2 per cent.

Most of the other articles of general use such as washing soap, hair oil, cosmetics and other such items are taxed at the general rate.

It is, however, important to note that such criteria of progressivity are not necessarily a virtue of the commodity tax structure of a State. This kind of differential treatment is to be taken care at the Central level.

Exemptions

A large number of commodities are exempted from the tax (Table 3.2). These could be classified into four categories, namely, exemptions for necessities, for specific institutions, for services, and for other commodities.

- i. Exemptions for necessities: These exemptions are primarily granted on considerations of equity as well as administrative considerations. This is because any exemption to commodities consumed mainly by lower income earners helps to make the tax structure progressive. But not all necessities need be exempted on this rationale. For, that would deprive the government of a source through which every one could contribute to the resources needed for development. Hence, only those commodities which are crucial in the budgets of lower income groups should get exemption. Also, some items of necessities which cannot be properly administered fall in this category.
- ii. Exemptions for specific institutions: This kind of exemption is for goods sold to or by a particular social or economic institution. Such exemptions are intended either to encourage certain types of production in preference to others (for example, ghani oil in preference to machine oil; hand or cottage industry in preference to machinery industry) or certain institutions (e.g. cooperative societies, khadi village and small-scale industries, etc.) in preference to others. Some such exemptions in U.P. are as given below:
 - a. Sale of goods by certain notified organisations such as Lucknow and Dehradun branches of Kashmir Government Arts Emporium; hospitals/dispensaries run by government/charitable trusts; and Nari Kala Mandir, Lucknow:

- b. goods sold to notified agencies under specified conditions. These agencies for example are ITDC, when it sells goods to foreign tourists against foreign currency from its Varanasi aerodrome; American Community Emergency Fund Child Famine Relief; Ambassadors and Diplomats of foreign status; UNICEF; CARE, OXFAM, UN and its specialised agencies;
- c. exemptions on the sale of specified products of village industries as well as purchases of any goods connected with the manufacture of products of village industries or purchase of products of village industries, for example, bee-keeping, cottage match industries, manufacture of fire-works and cottage potteries industries;
- d. purchase of brass, copper, zinc, or scrap thereof by a dealer known as *Karkhanedar* who manufactures and sells art brassware, brass utensils or parts thereof, in his own *gulli*, *daria*, *or para phattis* for use by him in the manufacture of such art brassware, brass utensils or parts thereof on the condition that such art brasswares and brass utensils or parts thereof are sold, whether as such or after polishing, engraving or colouring.
- e. certain products used or produced or sold by handicapped persons/agencies on their behalf such as 'Chetna Candles', Lucknow; National Centre for the Blind, Dehradun; Artificial Limbs Corporation of India, Kanpur; and Rehabilitation Centre for the Crippled, Allahabad;
- f. specified commodities sold by certain organisations meant for government employees' welfare such as Canteen Stores Department, Military Canteen or UP Government Employees Welfare Corporation.
- iii. Exemption to services: Services are exempt from sales tax under the Constitutional provisions. Accordingly, the States are empowered to impose "Taxes on sale or purchase of goods". Services are not included in this clause. Sales tax is thus confined to goods, that is, tangible personal property alone. However, on some of the services Union Excise Duty is levied at the Central level.
- iv. Other exemptions: Some of the exemptions are granted under the sales tax law because those commodities are taxed through different statutes in lieu of sales tax. For example, additional excise duty in lieu of sales tax is levied by the Union Government on textiles, sugar and tobacco; and State governments levy tax on electricity through a separate statute. Hence, the sales tax is not levied on such items.

Point of Levy

At present, the sales tax system in Uttar Pradesh follows a single-point structure. Most of the commodities are taxed at the first-point. Hence, a major part of revenue is collected from manufacturers or importers. However, some of the commodities are taxed at the last-point.²

Input taxation

Raw materials are taxed at a wide range of rates varying between 2 and 12 per cent. Cotton yarn, sewing thread, raw wool, wool tops and yarn, wool knitting yarn, staple yarn and non-ferrous materials are taxed at 2 per cent. Cotton (including its waste), manganese, hides and skins, coal and coke, oil seeds, jute, iron and steel are taxed at 4 per cent. Chemical fertilisers are taxed at 5 per cent whereas other chemicals used in agriculture such as pesticides and fungicides are taxed at 6 per cent. Tendu leaves and goat hair are taxed at 8 per cent. Cement and its items are taxed at a high rate of 10 per cent and bamboo as well as timber at 12 per cent.

Lubricants and other items of production such as caustic soda and soda ash are taxed at 6 per cent but dyes, paints and liquor are taxed at a higher rate of 12 per cent whereas other similar items are taxed at a general rate of 8 per cent. Machinery of all kinds is also taxed at 8 per cent. All packing materials, in general, are taxable at 8 per cent. However, when finished goods are packed, the packing material is also taxed at the same rate as the finished goods.

Industrial raw materials and other inputs are either granted complete exemptions or are given concessional treatment to give impetus to industrial growth in the State. The concessional rate is applicable if the dealer has obtained a recognition certificate indicating the raw materials to be used in the manufacture of the intended

^{2.} These include chassis of vehicles (buses and trucks as well as fuel efficient motor cars up to 1000 cc); old discarded, unserviceable or obsolete machinery; raw wool; sawdust and charcoal; wires made of brass, copper, or their alloys; ramraj, geru, surkhi, sand lime, bajri, marble chips, etc.; old newspapers, raddi, etc.; lassi and hot drinks such as tea and coffee; sweetmeats; namkeens, cooked food; gazak; cakes, etc.; tapes and niwars (excluding cotton niwars and laces) ornaments made of gold and silver; articles of gold and silver with or without any other metal or alloy; and footwear of all kinds.

product. The manufacturers of exempt outputs are, however, not granted such concessions. Also, those availing themselves of such tax exemptions should sell their output in the State by way of local sale or inter-State sale.

A new manufacturer of notified goods such as bicycles, glassware, packing materials, pressure cookers, X-Ray equipment, tooth powder and paste, batteries, hosiery, and so on, (Annexure-A.3.1) are taxed at rates ranging between 2 and 4 per cent.

Concessional rate of tax is levied only on specified raw materials with certain conditions. For example, oil seeds, and raw materials (including accessories and components) and parts of locks and keys are taxed at 2 per cent; oil cake at 3 per cent and all other raw materials at 4 per cent. Tax exemption is available on the raw materials, accessories and components purchased by all export-oriented units in the NOIDA Export Processing Zone.³

Certain raw materials are exempt when used in the manufacture of notified goods, as specified in Annexure-A.3.2. For example, mentha herb is exempt when used for the production of mentha oil and mentha oil is exempt when used to manufacture menthol. Also, certain raw materials are taxed at a concessional rate when used to produce specified goods such as oil seed at 2 per cent, oil cake at 3 per cent and any other raw material or component or accessory at 2 per cent when used for manufacturing locks but at 4 per cent when used for other goods.

Surcharge on Tax

In addition to sales tax, the State levies a surcharge⁴ on all dealers. Presently, the rate of surcharge is 25 per cent of sales tax leviable on all goods.⁵ However, the tax

^{3.} This is applicable with effect from July 1, 1988 vide Notification No. ST-2-4435/X-7(6)/84-UP Act-XV/48 Order 80/dated 30.6.1988. This is permissible when the dealer is registered with the Development Commissioner of the Zone, and the goods manufactured are exported out of India.

^{4.} This is called Additional tax under the Act. Since the levy is a specified per cent on the tax amount, it is better called a surcharge.

^{5.} The rate of tax (with effect from October 1, 1970) was 0.25 per cent, on the taxable turnover exceeding Rs two lakh. This rate was enhanced to 0.5 per cent with effect from November 15, 1971 and to one per cent on the tax payable with effect from November 4, 1974. The rate of surcharge was 7.5 per cent on dealers whose total turnover exceeded Rs 25 lakh with effect from October 1, 1983 with


payable in respect of sales or purchase of declared goods is not taken into consideration for calculating surcharge.

Incentives to Industrial Units

As in other States, in Uttar Pradesh too, sales tax incentives have been provided for existing as well as new industries. The objective of providing these incentives are (a) to attract new industries, (b) to encourage village/small scale/pioneer industries in the State, and (c) to help industries to face competition from the other States in the country.⁶

These incentives are meant for new units but the existing units are also eligible for these concessions when these units are going in for diversification, expansion and modernisation.⁷

- 6. One of the concessions relates to treatment of inputs. See, Purohit, M.C (1986), "National Issues in States Sales Tax Structure," *Economic and Political Weekly*, Vol.21, No.7, February 15, pp.299-303.
- This concession was first provided with effect from May 26, 1956. The Government used to grant this incentive to an industry on its own merit. Later on, it was made conditional that (a) the turnover subject to relief should not exceed Rs.10 crore per assessment year; and (b) the manufacturer in question should not discontinue production of such goods for more than 6 months at a stretch on valid grounds. From September 30, 1982, industries were classified as 'pioneer', and 'prestigeous' units. The former were defined as those set-up in zero-industry tehsil, where there is no unit having an investment of Rs.1 crore and more. 'Prestigious units' are those set-up with an investment of Rs.25 crore or more. These units should be registered with the Government to become eligible to avail themselves of exemptions/deferment. 'Pioneer' industry was exempt from payment of sales tax for a period of 5 years in 18 developed districts (including Dadri Tehsil in Ghaziabad district) set-up between October 1, 1982 to March 31, 1985 (subsequently shifted to March 31, 1992) from the date of going into production. The period of exemption was 7 years for units located in 11 'zero-industry' districts, whereas it was 6 years for the unit located in the rest of 29 backward districts. Similarly, 'prestigious' industries were eligible for all concessions and incentives, which were available for 'pioneer' industry.



the provision that it shall not be passed on to the consumer. This differential rate system was given up and a uniform rate of 5 per cent on dealers with more than 10 lakh was levied with relaxation on restriction of not shifting the incidence of this charge. The rate of surcharge was raised to 10 per cent with effect from November 1, 1985. Since August 1, 1990, a surcharge at 25 per cent of tax leviable was introduced on all commodities.

In addition to sales tax exemptions, the incentives are in the form of deferment or interest-free loan. The repayment is made in easy instalments. Medium or large scale units could avail themselves of interest-free sales tax loan (equivalent to sales tax paid on finished goods sold within the State) for three years, subject to a maximum of Rs.30 lakh or 50 per cent of the value of fixed assets in the unit if located in normal areas, whereas if it was located in backward areas the period of incentive was five years subject to a maximum of Rs.50 lakh or 75 per cent of the value of their fixed assets. In the case of small scale industries also the interest-free sales tax loan is available equivalent to sales tax paid for sales within the State for units having machinery and plant worth above Rs.three lakh for three years subject to a maximum of Rs.50 lakh or 50 per cent of gross value of fixed assets if the unit was located in non-backward areas. If located in backward areas, the period and limit was the same as for other industries. Pioneer industries could also opt for sales tax deferment in lieu of exemption.

The scheme of incentives was further amended with effect from July 7, 19919 for those units which started manufacture of notified commodities on or after April 1990 (Table 3.3). The details of the scheme of incentives are shown in Table 3.4. The period during which exemption can be availed of has been enhanced. Now the units located in areas of 'A' category districts are eligible for exemptions upto 10 years, those in 'B' category districts it is nine years, whereas in 'C' category districts it is 8 years. Blanket exemption for the full period and for all goods has now been graduated on an annual basis. For the first two years, it is fully exempt. For the rest of the period the tax would be in the range of 10 per cent to 90 per cent of the normal rate of tax. The limit for this exemption has also been fixed. Location-wise, it is linked with the fixed capital investment (FCI) of the unit. The small scale industries are allowed up to 175 per cent of the FCI if located in 'A' category areas, 150 per cent of the FCI if in 'B' areas, and 125 per cent in the rest of the areas. Similarly, for the rest of the industries this limit is 150 per cent of the FCI if they are located in 'A' category areas, 125 per cent if in 'B' category areas, and equivalent to 100 per cent of the FCI if located in rest of the areas of the State.

^{8.} The deferment of loan schemes are administered by The Pradeshiya Industrial and Investment Corporation of UP, Ltd. (PICUP) on behalf of the State Government. On granting the loans it is transferred to the account of the sales tax department.

^{9.} Vide notification No.ST-2-1093/XI-7(42)-68-UP Act XV-48-Order-XC, dated July 27, 1991.

The PICUP had sanctioned interest-free sales tax loans to 8 units in the year 1989-90 amounting to Rs.27.42 crore; in 1990-91 it granted loans to 11 units to the extent of Rs.24.38 crore; whereas for the year 1991-92 the cases for such loans were under consideration for 13 units for an amount of Rs.12.81 crore. The unit-wise details are shown in Table 3.5.

Conclusion

Beginning with the multi-point tax in 1948, Uttar Pradesh has gradually switched over to a single-point tax. With a few exceptions, the tax is primarily collected from importers or manufacturers. Most of the conventional necessities are either taxed at the low rate or are exempted. Luxuries are taxed at a high rate of 12 to 15 per cent and items of general use are taxed at the rate of 8 per cent. Inputs are either granted complete exemption or are given concessional treatment through recognition certificate or incentive scheme. Concessional rates are also applicable to specified raw materials.

The average rate of tax is considerably affected by a large number of exemptions granted to necessities, specific institutions, and a variety of other exemptions including exemptions to new or expanding/diversifying industrial units. Also, the effective rate of tax is enhanced by a very high rate of surcharge; the present rate being 25 per cent of the sales tax. In the following chapter, we shall present our assessment of the existing sales tax structure in the State and put forward our recommendations for possible reforms.

Table 3.3

Manufacturers Prohibited for Concessions under the Scheme of New Units

- 1. Grinding of spices and other food products.
- 2. Photo/Xerox/Electrostat copier.
- 3. Photographic studios, cinematographic units.
- 4. Repacking of medicinal and toilet preparations.
- 5. Blending and repacking of tea.
- 6. Pan masala.
- 7. Cut or sawn wood/timber/saw-dust after sawing the wood/timber (saw-mill).
- 8. Potable alcohol such as foreign or country liquors and beer.
- 9. Thinner.
- 10. Isabgol.
- 11. Coal powder, fire wood, coal brackets and charcoal.
- 12. Calside Petroleum Coke Industry.
- 13. Brick manufactured except by compression method.
- 14. Truck body-building.
- 15. Wood Wool making.
- 16. Hard coke.
- 17. Gur, khandsari, rab and their byproducts.
- 18. Sweetmeat, *namkeens*, *reori*, *gajak* and commodities of like nature and restaurants.
- 19. Lime, surkhi, grit, stone chips, lime stone chips, lime stone powder.
- 20. Filtering oil after its purchase.
- 21. Ayurvedic and Unani oil making.
- 22. Glass bangles.
- 23. All kinds of pulses.
- 24. Cement, white cement, high alumina cement, cement sheet (plain or nalidar), cement jali excluding mini cement plants, having a maximum capacity of 50 tones per day and based on vertical shaft kiln.
- 25. Ice.
- 26. Flour mills (except roller flour mills).
- 27. Huller type rice-mill.

Table 3.4

Sales Tax Incentives to New Industrial Units (As on April 1, 1992)

 С А	Location of the Unit	Total period of tax	Rate of tax applicable(%)			Monthly limit for which
T E G O R Y	(District)	exemption or concessional treatment (Years)		In case of units with FCI exceed- ing Rs.50 crore	In case of other units	exemption from or reduc- tion in rate of tax is admissible
A.	Districts where no medior large scale industry exist	ium 10	I II IV V VI VII VIII IX X	Nil Nil Nil Nil Nil Nil Nil Nil Nil	Nil Nil 10 10 20 20 30 50 70	175 per cent of the FCI in case of small scale units and 150 per cent of the FCI in case of other units
В.	Economically backward districts	9	I II III IV V VI VII VIII IX	Nil Nil Nil Nil Nil Nil Nil Nil	Nil Nil 10 20 30 40 50 70 80	150 per cent of the FCI in case of small scale units and 125 per cent of the FCI in case of other units
C. C	Other districts	8	I II IV V VI VII VIII	Nil Nil Nil Nil Nil Nil Nil	10 30 40 60 70	125 per cent of the FCI in case of small scale units and 100 per cent of the FCI in case of other units

Notes:

- 1. The Government of India has classified the districts in UP as per the following categories:
 - A. District where no medium or large scale industries exist: Almora, Banda, Chamoli, Dehradun, Fatehpur, Hamirpur, Jalaun, Jaunpur, Kanpur (Dehat), Nainital, Pauri Garhwal, Sultanpur, Uttarkashi, Pithoragarh and Tehri Garhwal.
 - B. Economically backward districts: (i) Azamgarh, Bahraich, Ballia, Barabanki, Basti, Badaun, Bullandshahr, Deoria, Etah, Etawa, Farukhabad, Ghaziabad, Gonda, Hardoi, Jhansi, Lalit Pur, Mainpuri, Mathura, Mau, Moradabad, Pilibhit, Pratapgarh, Rai Bareilly, Rampur, Shahjahan Pur, Siddharth Nagar, Sita Pur and Unnao; (ii) The area of Allahabad District in south of the river Yamuna confluent Ganga (excluding area included under Nagar Mahapalika, Allahabad); (iii) The Taj Trapezium Area.
 - C. Other districts: Agra (excluding Taj Trapezium Area), Aligarh (excluding Taj Trapezium area) Allahabad (excluding the area in south of rivers Yamuna and confluent Ganga but including the area included under Nagar Mahapalika, Allahabad), Bareilly, Bijnor, Ferozabad, (excluding Taj Trapezium Area), Ghaziabad, Gorakhpur, Haridwar, Kanpur (Nagar), Lakhimpur kheri, Lucknow, Maharajganj, Meerut, Mirzapur, Muzaffar Nagar, Saharanpur, Sonbhadra and Varanasi.
- 2. 'Taj Trapezium Area' means the area within the trapezium formed by joining the following points with each other:
 - a. Intersection of 28° 45' North latitude and 77° 15' Fast longitude.
 - b. Intersection of 27° 45' North latitude and 77° 15' Fast longitude.
 - c. Intersection of 27° North latitude and 77° 30' East longitude.
 - d. Intersection of 27° 30' North latitude and 77° 30' East longitude.
- 3. FCI Fixed Capital Investment.
- 4. Small scale units recognised by the Directorate of Industries, UP as per the guidance of the Government of India. A small scale industrial undertaking FCI should not exceed Rs.60 lakh and that of ancillary industrial undertaking whose FCI should not exceed Rs.75 lakh.

Source: Office of the Commissioner Sales Tax, Lucknow

Table 3.5

Interest-free Loans Sanctioned by the PICUP in 1991-92

(Rs.'000)

					(RS. 000)
	Unit	Progressive sanctioned amount	Sanctioned amount	Charged	Year of sanction
1.	M/s Swastik Gears Ltd. Fatehpur	4080	4080	4080	1985-86
2.	M/s Bhartiya Vehicles & Engineering Co. Ltd., Ghaziabad	14332	14332	14332	1987-88
3.	M/s Indo-Gulf Fertilizers, Sultanpur	139110	139110	139110	1988-89
4.	M/s Zandu Pharmaceuticals Works Ltd., Unnao	494	494	-	1 9 88-89
5.	M/s IFCO, Amla Unit, Bareilly	136616	136616	-	1988-89
6.	M/s Indo-Gulf Explosive Babina, Jhansi	8515	19642	-	1985-86
7.	M/s SRF Nipodency, Ghaziabad	28905	28905	-	1985-86
8.	M/s Upcome Cables, Rai Bareli	35537	35537	-	1987-88
9.	M/s Hind Polymers (Unit of Modi Steels) NOIDA, Ghaziabad	8815	8815	-	1988-89
10.	M/s Hindustan Lever Ltd., Urai, Jalaun	13427	13427	-	1989-90
11.		116993	116993	-	1985-86
12.	M/s Raunaq Automobiles Components Ltd., Moradabad	1482	1482	-	1989-90
13.	M/s Asian Paints, Bulandshahr	5949	5949	-	1989-90
14.	M/s Saw Pipes Ltd., Mathura	5137	5137	-	1989-90

Source: PIICUP, Lucknow.

Goods and Classes of Persons Exempt from Tax Under Section-4 of the UP Sales Tax Act, 1948

Sl. No. Description of goods/class of persons and class of sales

I. Exemptions for Necessities:

Food Items

- 1. Edible oils pressed on Ghanies, by human or animal power.
- 2. Eggs.
- 3. Fresh fruits & green vegetables.
- 4. Khandsari sugar on which additional excise excise duty is leviable under the Additional Duties of Excise (Goods of Special Importance) Act 1967.¹⁰
- 5. Kutu, ramdana, singhara (whether fresh, dried or boiled), kutuflour and singhara flour.
- 6. Laiya (Murmura), Lava (Khil), Chiwra and parched gram.
- 7. Milk (Other than condensed milk (Other than powder of baby milk) and milk-products excluding (1) products sold in sealed containers, (2) Sweetmeats, (3) Ghee, (4) Butter, Cream and Cheese, (5) Ice Cream and Ice candy (6) Kulfi, (7) Milk shake, and (8) Lassi.
- 8. Sugar containing more than 90 per cent sucrose, but excluding khandsari sugar, confectionery, sweetmeats and sugar products, such as batasha, sugar candy, gatta sugar toys, (Chini ke Khilone) and illaichi dana.
- 9. Meat and fish, undried and untinned.

Non-Food Items:

- 1. Ambulance vans¹¹
- 2. Cattle fodder including green fodder, Chuni, Bhusi, Chhilka, Chokar, javi (popularly known as Ghurjai) and gowar de-oiled oil cake, de-oiled rice polish de-oiled rice bran or de-oiled rice husk but not including Khali (oil cake), rice polish, rice bran or rice husk.
- 10. On condition that the dealer thereof furnished proof to the satisfaction of the assessing authority that such duty has been paid.
- 11. On condition that the vans are sold to hospitals run for public welfare by the Central Government or a State Government or local body or a University or by a voluntary or charitable organisation having at least 50 beds for indoor patients, there being no discrimination on grounds of caste, creed or religion in the matter of admission or treatment of patients in such hospital, and the dealer furnished to the Assessing Authority a declaration from the competent authority of the hospital purchasing the ambulance van to the effect that the said van shall not be sold within five years of its purchase.

- 3. Country spirit.
- 4. Hearing aids.
- 5. Ink, in powder, tablet or liquid form meant for writing.
- 6. Newsprint.
- 7. Pure and perfumed til oil. 12
- 8. Slates, slate-pencils and chalks sticks.
- 9. Condoms and intra-uterine contraceptive device (commonly known as 'loop').
- 10. Religious pictures.
- 11. Shellac including stick lac, paseva, mulamma, button lac, and kiri.
- 12. Sale of spectacles, made by opticians or refrectionists at their clinic but frames and lenses purchased from dealers within U.P. to fit for individual user. 13
- 13. Earthen pots and toys.

II. Exemptions for Specific Institutions

- 1. Sales of 'Water Mark Paper' by Government treasuries and sub treasuries in U.P.
- 2. Sale of postal stationery by post offices in the State.
- 3. Sales of any goods by
 - a. the Lucknow and Dehradun branches of the Kashmir Government Arts Emporium;
 - b. the hospitals and dispensaries run by the Government, local bodies or institutions established for charitable purposes within the State;
 - c. the messes run by educational institutions in U.P. for the benefit of hostelers; 14
 - d. Nari Kala Mandir, Lucknow;
 - e. Orphanages in the State;
 - f. Indian Military Academy Bakery, Dehradun;
 - g. Restaurant cars attached to railway trains passing through;
 - h. the training-cum-production centres under the development schemes functioning under the ageis of the industries department, Government of UP;
 - i. the Tibetan-Nehru Memorial Foundation;
 - j. the Divine Life Society Rishikesh;
- 12. On condition that it is manufactured by manual labour in wooden kolhus.
- 13. On condition that such opticians or refrectionists maintain complete and accurate record of their purchases of frames and lenses and the price paid for and copies of the prescriptions showing their serial numbers, the particulars of the individual for whom they are meant and the price charged, and the records so maintained are open to inspection by the Assessing Authority.
- 14. On condition that the messes are run exclusively by the institutions themselves and not through contractors.

- k. the Tibetan-woman's Centre, Dehradun and the Handicraft Centre established by the Tibetan Welfare Office, Rajpur Road, Dehradun;
- l. the Jawahar Lal Nehru Memorial Fund from Anand Bhawan Allahabad; and
- m. the Canteen and Training School run by Tibetan Homes. Foundation, Gagenling, Mussoorie.

4. Goods sold to -

- a. foreign tourists against foreign currency by the India Tourism Development Corporation from its shop established at Varanasi aerodrome;¹⁵
- b. the American Community Emergency Fund Child Famine Relief;
- c. the Ambassadors and diplomats in India;
- d. United Nations International Children's Emergency Fund;
- e. the CARE (Co-operative for American Relief Every where);
- f. the OXFAM;
- g. the United Nations and its specialised agencies in U.P; and
- h. (1) the Government of Bhutan or (2) to His Majesty the King of Bhutan or a member of the Bhutan Royal Family or (3) to the Indian Military Training Team, Bhutan the Dantak Project Bhutan or (4) to the Representatives of India in Bhutan or the Border Roads Organisation, or (5) to any dealer or private individual resident in Bhutan for their use or for resale in Bhutan. ¹⁶
- 5. Sale of cooked food and medicines by Gita Bhawan, Swarg Ashram, Rishikesh.
- 6. Sale of ayurvedic medicines by Swarg Ashram Trust, Swarg Ashram, Rishikesh.
- 7. Sale of goods produced in the course of training by the National Centre for the Blind, Dehradun.
- 8. Sale of Chetna Candles by 'Chetna' Nirala Nagar, Lucknow.
- 9. Sale of artificial limbs and rehabilitation aids by Artificial Limbs Corporation of India, Kanpur.
- 10. Sale of all ayurvedic medicines by Ayurvedic Sewa Samiti Baba Kali Kamli, Rishikesh.
- 15. Provided that the Corporation produces office copies of cash memos/bills issued in receipt of such sale bearing the name of foreign tourist his passport number with the name of country issuing the passport, the passenger ticket number, flight number and name of the air transport concern, the particulars of the purchaser and the amount of foreign currency received in consideration of the sale.
- 16. On condition that the dealer furnishes to the Authority a Certificate duly signed and certified under the Official Seal by the authorities to the effect that the goods are for export to and use in Bhutan and have actually entered in to the territories of Bhutan.

- 11. Goods sold to or by the Rehabilitation Centre for the Crippled, Allahabad.
- 12. Sales to as well as purchases and sales by:¹⁷
 - a. Canteen Stores Department, Military Canteen, or
 - b. UP Government Employees Welfare Corporation, all goods, other than those specified in the list below:
 - i. Arms including rifles, revolvers pistols, parts and accessories thereof and ammunitions for the same, but excluding *khukhri*, *bhala*, *chura*, and *talwar* and ammunition for .12 bore shot guns.
 - ii. All electrical goods, instrument, apparatus, appliances and all such articles the use of which cannot be made except with the application of electrical energy, including electrical earthenware, and porcelain, electrical equipments plants and their accessories required for generation, distribution and transmission of electrical energy, electrical motors and parts thereof, and all other accessories and component parts whether sold as a whole or in parts, but excluding fans, lighting bulbs, fluorescent tubes (including their starters, chokes, fixtures, fitting and accessories) torches, torch bulbs, torch cells, dry cell batteries, iron, toaster, kettle, mixicum-grinder and oven,
 - iii. Bhang, Ganja, opium and charas.
 - iv. Carpets of all kinds excluding cotton carpets and pile durries.
 - v. Chassis of motor vehicles and bodies or tankers or motor caravans built or meant for mounting on chassis.
 - vi. Cinematographic equipment including cameras, projectors and sound recording and reproducing equipment, lenses, films and filmstrips and cinema carbons, cinema slides, raw films, and components, parts and accessories required for use therewith.
 - vii. Metal safes, cash boxes & almirahs, all kinds of metal furniture, whether sold in assembled or unassembled form, parts of metal furniture, furniture made of plastics primarily from fibre glass, any kinds of reinforced plastics, upholstered furniture & furniture in the manufacture of which laminated sheets are used.

^{17.} On condition that it is certified by an officer not below the rank of Commanding Officer or, as the case may be the Executive Director or an Officer not below the rank of Deputy Director duly authorised by him, that the goods are meant for being sold to members of the armed forces of India/other defence establishment/Ex-servicemen, employees and ex-employees of the State Government.

- viii. Sheets, cushions, pillows, mattresses & other articles made from foam rubber, plastic foam or other synthetic foam or fibre foam or rubberized coir.
- ix. Motor trucks, motor buses, motor cycle combinations, motor cars, jeeps and other motor vehicles, excluding motor scooters & motorettes (mopeds).
- x. Office machines and apparatuses including tabulating, calculating, duplicating, cash registering, cheque writing, accounting, statistical, indexing, card-punching, franking and addressing machines and typewriters, computers (including central processing units & peripheral devices, teleprinter and auxiliary machines, components, parts, spare parts and accessories of such office machines and apparatuses.
- xi. Photographic enlargers, lenses, papers, plates and cloth and components, parts and accessories thereof.
- xii. Refrigeration and air-conditioning plants and all kinds of refrigeration appliances and equipments, including refrigerators, deep freezers, mechanical water-coolers, room coolers, air-conditioners, air coolers, bottle-coolers, walk in coolers and components, parts and accessories thereof, and refrigeration materials including polystyrene foam.
- xiii. Tyres and tubes and parts and accessories of motor vehicles other than tyres and buses of motor cycles, motor cycles, motor cycles, motor scooters and motorettes mopeds.
- xiv. a. Wireless transmission and reception equipment, instruments and apparatuses including transistor, radios and components, parts and accessories thereof such as transistors and electrical valves, but excluding transistor radios other radio and accumulator costing less than Rs.1200.
 - b. Sound transmitting, equipment, instruments and apparatuses including telephone in telecom devices and loudspeakers, all amplifying equipment used with audio-video and electronic equipment excluding sound amplifying and transmitting apparatuses carried on the persons and specifically meant for use in hearing aids, and components, parts and accessories of such equipments and apparatuses.
 - c. Sound recording equipments, instruments and apparatuses such as dictaphones, cassette machines, and components parts and accessories thereof excluding tape recorders and recording cassette and reel tapes.

- d. Other audio-video and electronic equipments, instruments and appliances including television receiving sets, television cameras and transmitting equipments, record players and changers whether without speakers or with built-in speaker, gramophones, gramophone and combinations of two or more audio or video equipments such as radios, cassettes, record players, television and the like and components, parts and accessories of such equipments instruments and appliances.
- 13. Sale of woollen hosiery by Tibetan Refugee Foundation, Nainital.
- 14. Sale of any goods to M/s Vibhuti Glass Works Ltd.
- 15. Sale of Indian made foreign liquor to or by the Indian Tibetan Border Police Canteen.
- 16. Sale of any goods by the Tibetan Women Centre, Dehradun and the Handicraft Centre established by the Tibetan Welfare Office, Rajpur Road, Dehradun.
- 17. Sale of products manufactured by ONGC Mahila Samiti Vocational Centre, Dehradun.
- 18. Condoms and intrauterine contraceptive device (commonly known as 'loop').
- 19. Educational films & filmstrips, certified by the Central Board of Film Censors to be predominantly for educational institutions in U.P.
- 20. Religious pictures.
- 21. Shellac including stick lac, paseva, mulamma, button lac, and Kiri.
- 22. Institutions in U.P. certified by the All India Khadi and Village Industries Commission or the U.P. Khadi and Village Industries Board.
 - a. on the sale of products of Village Industries specified below;
 - b. on the purchase of any goods connected with the manufacture of products of village industries or purchase of village industries specified below:
 - i. Bee-keeping.
 - ii. Cottage match industries manufacture of fire works and aggarbattis.
 - iii. Cottage pottery industry, excluding bricks and tiles.
 - iv. Cottage soap industry.

^{18.} On condition that the dealer supplying such goods to the said institution furnishes a certificate from the said institution duly countersigned by the District Village Industries Officer of the UP Khadi and Village Industries Board, to the effect that the goods purchased by it are connected with the manufacture of products of the aforesaid village industries or are products of such village industries.

- v. Flaying, curing and tanning of hides and skins and ancillary industries connected with the same, and cottage leather industry.
- vi. Ghani oil industry.
- vii. Hand-made paper.
- viii. Manufacture of cane, gur and Khandsari.
 - ix. Palm-gur making and other palm product industry.
 - x. Processing, packaging and marketing of cereals, pulses spices, condiments, *masalas*, etc.
 - xi. Manufacture and use of manure and methane gas from cow-dung and other waste products (such as flesh of dead animals, night soil, etc.).
 - xii. Limestone, lime shell and other lime products industry.
- xiii. Manufacture of shellac.
- xiv. Collection of forest plants and fruits for medicinal purposes.
- xv. Fruit and vegetable processing, preservation and canning including pickles.
- xvi. Bamboo and cane-work.
- xvii. Blacksmithy manufacturing.
- xviii. Carpentry (and servicing not involving the use of power: power may be used in case of manufacture of *Ambar Charkha* and their accessories).
- xix. Fibre (other than coir).
- xx. Manufacture of household utensils of aluminum.
- xxi. Manufacture of katha.
- xxii. Manufacture of gum resins.
- xxiii. Manufacture of *Lok Vastra* cloth.
- xxiv. Poly-vastra which means any cloth woven on handloom in India from yarn handspun in India from a mixture of manmade fibre with either cotton, silk or wool or with any two or all of them or from a mixture of manmade fibre yarn handspun in India with either cotton, silk or woollen yarn handspun in India or with any two or all or such yarns.
- xxv. Processing of maize and ragi.
- 23. All kinds of cloth manufactured on handloom, whether plain, printed dyed or embroidered, including *dhoties*, *sarees*, bed-sheets, bed-covers, *chadars*, counter-panes, table-cloths, pillow covers, and kerchieves, scarfs, napkins, dusters, shawls, *lohees*, *lihafs*, *jholas*, hemmed and frilled towels, organs and *duggas*. And out of handloom cloth, and woollen blankets and rugs manufactured on handloom.
- 24. Cane goods and plastic cane goods other than cane or plastic cane furniture.
- 25. Chains and ornaments made of any metal or alloy, other than of gold and/or of silver or of any of their alloys.
- 26. Charkha and parts thereof.

- 27. Chikan cloth not manufactured in mills and garments made of handloom cloth or mill-made cloth and bearing hand-made chikan work.
- 28. Cigars, cigarettes, biris (both machine made and hand-made, and tobacco in any form, whether cured or uncured and whether manufactured or not including the leaf stalk and stems of the tobacco, plant and all products of tobacco but including any part of a tobacco plant while still attached to earth.
- 29. Durries manufactured on handloom or petloom.
- 30. Hand-made glass phials.
- 31. Hand-spun cotton yarn.
- 32. Honey.
- 33. Horn combs and all other articles made from horn.
- 34. Kalabattu and zari.
- 35. Niwar made on handloom.
- 36. Sawan, mandua, kakun and manjhri (or ankri).
- 37. Sewaiyan, bari, mungauri, papad and kachri.
- 38. Textiles of the following varieties manufactured on powerloom excluding *durries*, carpets druggets, hosiery goods, ready-made garments, hessian or jute cloth and cotton, rayon or nylon type cord fabrics, tyre cord or tyre cord warpsheets and PVC/HDPE fabrics, but including the following goods:
 - a. Cotton fabrics of all varieties;
 - b. rayon or artificial silk fabrics, including staple fibre fabrics, of all varieties;
 - c. woollen fabrics of all varieties;
 - d. fabrics made of a mixture of any two or more of the above fibres, viz. cotton rayon, artificial silk, staple fibre or wool;
 - e. on a mixture of any one or more of the above fabrics with pure silk fibre does not predominantly by weight over any other single fibre; and
 - f. canvas cloth, tarpaulins and water-proof cloth.

III. Exemptions to Raw Materials, Inputs and Packing Materials

Agricultural

- 1. Agriculture implements and parts, accessories and attachments thereof, as per details given below:
 - Agricultural implements worked by human or animal power, hand-hoe or khurpa, sickles, spade, baguri, hand-wheel hoe budding/grafting knife, secateur pruning sheer or hook, hedge shear, sprinkler, raka. sprayer, duster. sprayer-cum-duster, kudali or kudal, garden fork, garden hatchet, lopper, axe, shovel, billhook (Single edge or double edge), soil injector jandra, wheel barraw, winnowing fan or winnower, dibbler, gandasa, peddler, leveler or scoop, scrapper, fertiliser seed broad caster, sheller, groundnut decoaticator, manure or seed sereen, flame gun, seed grades, tasla, tangli, yoke, plough, harrow, cultivator or triphali,

seed drill, fertiliser drill, seed-cum-fertiliser drill, planter plank or float, ridger, ditcher, bund former, thrasher, or palla, transplanter, chaff-cutter, parsian wheel and bucket chain, washer chain, crop yield judging hoops, purand mhot parts, reaper, mower, sugarcane crusher, cane juice boiling and grating roller and crowbar; and

- Tractor-drewn or power driven implements: Plough, harrow, cultivator or tiller, seed drill, fertiliser drill or fertiliser-cum-sheet drill, fertiliser broadners, planter, plank float, leveler or scoop, bund former, ridger/pudder, ditcher, cage-wheel, sprayer, duster or sprayer-cum-duster. roll, hoe rotary hoe or rotovator, reaper or mower, harvester, combine, potato harvester or spinner, groundnut digger groundnut thrasher, shaff-cutter, sheller. decoaticator, seed-grader, winnower, seed self-propelled combine, poultry feed grinder and mixer, and transplanter.
- 2. Fertiliser other than chemical fertilisers.
- 3. Livestock.
- 4. Balanced poultry feed.
- 5. Cane seeds.
- 6. Pan other than prepared pan.
- 7. Sanai and dhaincha seeds.
- 8. Seeds certified by the Certification Agency¹⁹ under the Seeds Act, 1956.

Non-Agricultural

1. a. Purchase of brass, copper, zinc, or scrap thereof by a dealer known as *karkhanedar* who manufactures and sells art brasswares, brass utensils or parts thereof, in his own *gulli*, *daria*, or para phattis for use by him in the manufacture of such art brasswares, brass utensils or parts thereof; and 20 b. Purchase of the aforesaid unfinished goods (Kora maal) by dealer other than karkhanedar. 21

- 20. On condition that such art brasswares and brass utensils or parts thereof are sold in an unfinished condition (kora maal) without polishing, buffing, engraving or colouring (Siayh Kalam).
- 21. On condition that such art brasswares or brass utensils or part thereof are sold. whether as such or after polishing, engraving or colouring (Siyah kalam) within the State or in the course of inter-State trade or commerce.

^{19.} When sold in sealed bags or containers.

- 2. Sales of *bardana* (packing material) and containers by a person who deals exclusively in goods declared tax-free under the aforesaid Act, but sells packing materials and containers only as incidental to his main business.
- 3. Sales of brasswares and ingots (gullies) and utensils made in whole or part of brass bronze (kansa) bell metal, brass bronze (phool) or german silver or steel scrap (Chura) glass of manufacturers of such art brasswares.
- 4. Sale of crepe woven paper to newspaper establishments.²²
- 5. Sale of synthetic yarn of the manufacturer thereof to any industrial unit set-up in U.P. for crimping or texturising such yarn or to powerlooms in U.P.
- 6. Animal hair.
- 7. Bones, including horns and hoofs, but not including crushed bones.
- 8. Dommuts and mother of pearl.
- 9. Equipments generating or utilising renewable sources of energy including those detailed below:
 - 1. Flat plate solar collectors.
 - 2. Concentrating and pipe type solar collectors.
 - 3. Solar cookers.
 - 4. Solar water heaters and systems.
 - 5. Air/gas/fluid heating system.
 - 6. Solar low pressure steam system.
 - 7. Solar crop drier and systems.
 - 8. Solar stills and desalination system.
 - 9. Solar pumps based on solar thermal and solar photo-voltaic conversion.
 - 10. Solar power generation system.
 - 11. Solar photo-voltaic modules and panels for water pumping and other application.
 - 12. Wind mills and any specially designed devices on wind mills.
 - 13. Any special devices including electric generators and pumps running on wild energy.
 - 14. Bio-gas plants and bio-gas engines.
 - 15. Agricultural and municipal waste conversion devices producing energy.
 - 16. Equipment for utilising ocean waves and thermal energy.
 - 17. Ocean thermal energy conversion system.
 - 18. Fuel efficient wood burning stores improvised *choolha*.
- 10. Forgings and castings of razors and scissors.²³
- 22. On condition that the selling dealer furnishes to the Assessing authority a certified copy of the allotment order issued to the newspaper establishment by the Registrar of Newspapers.
- 23. On condition that razors and scissors made therefrom are sold within the State or in the course of inter-State trade or commerce.

Raw Materials and Components Entitled for Concessions

- In the case of a dealer being a new unit, holding a recognition 1. certificate, the date of starting production whereof falls on or after October 1, 1982, no tax shall be payable or, as the case may be, tax shall be payable at the concessional rate of 4 per cent in respect of the sale to or, as the case may be, purchase by such new unit of sub-assemblies and consumable stores required for use in the manufacture by it of the notified goods mentioned in column 2 of (a), and
- 2. In respect of the sale to or, as the case may be, purchase by any holding a recognition certificate as aforesaid, of machinery, plant, equipment, spare parts, processing materials, fuel or lubricants and, in cases not covered by sub-clause above, of consumable stores and sub-assemblies, required by such dealer for use in the manufacture by him of any of the notified goods mentioned (b) and (c) tax shall be payable at concessional rate of 4 per cent;

provided that no concession under this notification shall be admissible

- if the turnover of goods manufactured by the dealer is exempt from tax under Section 4 of the Act; and
- in respect of the sale to or purchase by distilleries and breweries and dealers engaged in the manufacture of paper, catechu (Katha), matches, empty match boxes, match splints and match veneers.

Sl.No. Name of notified goods

Bicycles, tricycles perambulators, and parts and accessories 1.

- thereof including seat tops (Saddle).
- 2. Glass/glassware including optical glass in all its forms but including ornamented or cut glass bangles.
- 3. Oils extracted by solvent extraction process.
- 4. All kinds of packing materials including cases & Containers.
- 5. Rubber and rubber products.
- Pencils other than lead pencils. 6.
- 7. Paints, varnishes, enamels, thinners and allied surface coating products and constituents thereof.
- 8. Vitreous enameled products.
- 9 Pressure cookers and parts thereof.
- Sports goods including sports shoes and play field and 10. gymnasium equipment.

Annexure - A.3.2 (Cont'd)

- 11. Iron and steel as defined in Section 14 of the Central Sales Tax Act, 1956.
- 12. All kinds of batteries and their parts.
- 13. Electric furnace, and parts and accessories thereof.
- 14. a. Lighting fixtures for use with bulbs, tubes or mercury vapour lamps, but excluding:
 - i. Bulbs, tubes or mercury vapour lamps,
 - ii Wooden boards, switches, external wiring and all other wiring materials like batters, cleats, clips etc.
 - b. Accessories of lighting fixtures, namely, chokes, starters, seats, holders, and condensers for power factor correction.
- 15. Measuring and controlling equipment and photo-electricals, heating elements, resistance wires, regulators and gauges for measuring equipment.
- 16. X-Ray, infrared and high frequency equipment and their component parts for medical and industrial application.
- 17. Rexine, linoleum and flocked, velvety or suede type plastic cloth.
- 18. Small tools, cutting tools, portable power tools and other workshop tools.
- 19. Tooth powder and tooth paste.
- 20. All kinds of buttons.
- 21. Canvas shoes.
- 22. Electric switch gear and motor starters.
- 23. Miniature and auto bulbs.
- 24. Hosiery products.
- 25. Fountain pens, ball pens, artist pens.
- 26. Earthenware crockery.
- 27. Stoneware crockery.
- 28. Porcelain crockery excluding bone china crockery.
- 29. Stoneware including hospital stoneware.
- 30. Electrical porcelain, (insulator and electro-procelain).
- 31. Chemical porcelain.
- 32. Technical porcelain.
- 33. Porcelain tiles.
- 34. Nuts, bolts, screws and nails.
- 35. Exercise books.
- 36. Cast iron manhole covers and frames, cast iron pipes and fittings and cast iron weight.
- 37. Woolen sweaters and cardigans.
- 38. Vanaspati including refined coconut oil, refined groundnut oil and margarine.
- 39. Arc welding electrodes.

(b) Specified Raw Materials Exempted when Used for the Notified Goods as Given Below

Mentha oil	Mentha herb
3.6 .1 1	Michilia licio
Menthol	Mentha oil
Rice	Paddy
Leather board	Leather cuttings
Carpets	Hand spun woollen fibre
	popularly known as 'Deshi Kati'.
Harrows	Steel discs
Atta, maida suji manu-	- Wheat, if purchased from
factured by roller floor	the Food Corporation of
mills	India
Bakery products	Atta, maida & suji
, , , , , , , , , , , , , , , , , , , ,	
	3
-	Lime stone
lime stone powder	
	Leather board Carpets Harrows Atta, maida suji manufactured by roller floor mills

Annexure - A.3.2 (cont'd)

(c) Concessional Treatment for Specified Raw Materials as Detailed Below

	~		
Sl. No	Name of notified o. goods	Name of raw materials etc.	Rate of tax on raw materials etc.(%)
1.	All other goods	 Oil seeds Oil cake Any other raw materials, accessories and component parts and packing materials 	2 3 4
2.	Locks of all kinds, their keys and parts	Any raw materials accessories and component parts	2

- 3. Sales Tax Act exempting the raw materials accessories of component parts purchased by a dealer owning an export oriented industrial unit established in NOIDA Export Processing Zone set up by the Government of India, with effect from 1.7.88 under the following conditions:
 - 1. That "the purchaser" holds a letter of Authority Form appended hereto granted in this favour by the Development Commissioner of the said Zone;
 - 2. That the selling dealer furnishes to the Assessing Authority the declaration referred to in rule 25-B of the Uttar Pradesh Sales Tax Rule, 1948, within the time prescribed there-under, after obtaining the same from "the purchaser"; and
 - 3. That such manufactured goods are exported out of the territory of India by "the purchaser".

Sources:

- 1. Vide Notification No.ST-2-4519/X-7(19)/87-UP Act-XV/48 order-87/dated 2.8.1987. The concession is available under Section 4B of the UP Sales Tax Act, 1948.
- 2. Notification No. ST-2-4435/X-7(6)/84-UPAct.-XV/48-Order-80/dated 30.6.1988, and ST-2-8198/X-9(7)/86 dated 30.2.1988 under section 4-C of U.P.

Chapter 4

RATIONALISING SALES TAX STRUCTURE

Having commenced with a multi-point tax, the structure of sales tax in Uttar Pradesh has undergone various changes. Gradually, it has shifted to a single-point tax with some exceptions. Hence, most of its revenue is derived from the first-point tax and only some of the commodities are taxed at the last-point in the State.

Weaknesses of the Existing Structure

The overall assessment of the existing sales tax structure in the State shows that the system has the following weaknesses:

i. Lack of uniformity. One of the problems that the existing sales tax structure in Uttar Pradesh confronts relates to the lack of uniformity in rates. A comparative statement of rates of sales tax in neighbouring States, as given in Annexure-A.4.1, shows that the variations in rates cause diversion of trade as well as shifting of manufacturing activity from Uttar Pradesh to the other States having low rate of tax or higher tax incentives.

These variations in tax rates keep the Department on its toes. Every time it notices diversion of trade or receives representation from traders or manufacturers, changes in the rate structure are attempted. This not only keeps the rates changing every now and then but also creates a 'tug of war' among different States.

ii. Multiplicity of rates: Another weakness of the existing sales tax system in Uttar Pradesh is the multiplicity of rates. This has arisen due to very fine gradation of tax rates for different commodities. At present there are 17 rates ranging from 0 to 26 per cent. The multiplicity of rates not only blunts the intended progressive effects but creates the need for additional calculation by the dealers causing an increase in the cost of compliance while not really benefitting revenue. More importantly, it creates many disputes relating to classification of commodities for the application of appropriate rates.

iii. Cascading taxes: The first-point sales tax is a cascading type of tax. As the tax is levied at the initial stage of the production-distribution process, most of the inputs and raw materials as well as capital equipments are taxed without any set-off. All the taxes on these items become part and parcel of the price of the final product and hence cascading takes place.

Although there is a procedure for refund of tax on exports, this is possible only for the taxes levied at the last one or two transactions. When the tax is levied at the initial (or the first) stage, it becomes impossible to identify the quantum of tax. Hence, no refund of tax even on exports is possible in a first-point tax. Thus cascading takes place both due to the first-point tax on final goods and to the input taxation at the first stage.

iv. Revenue loss due to incentives: Another important weakness of the existing structure in Uttar Pradesh, as in other States, relates to the exemptions and incentives provided to industrial units. Although an exact estimate of loss of revenue on account of these incentives is difficult, available data indicate that due to these concessions the base has been eroded by 20 per cent. More importantly, the number of units availing these concessions has been increasing year after year (Tables 4.1 and 4.2).

The Specific Setting for Rationalisation

In the light of the above weaknesses, it is extremely important to rationalise the sales tax system in the State. This has to be attempted in a specific setting keeping the following specific features in view:

First, the sales tax system of the State is a sub-set of the overall tax system of the country. The State's tax system is largely restricted to activities and transactions that take place within its borders.

Secondly, keeping in view the significant differences between building a regional tax system (the sub-set) and guiding the overall national tax policy, we have always to keep in view the possibilities of diversion of trade and investment. This may sometimes lead us to follow the "average" policy of the neighbouring States.

Finally, there are a number of common principles that the sub-set should follow along with the national system. For example, the principle of economic rationality, mainly followed by the Centre, should be given due consideration in framing tax policies by the States. Similarly, the administrative expediency of the tax structure should also be kept in mind.

Objective Criteria

Keeping in view the above specific setting, we attempt below the rationalisation of the sales tax system in Uttar Pradesh. We would keep in mind the following criteria while suggesting rationalisation:

- i. Growth objective: The tax policy should be able to raise resources for the development of the State. Accordingly, it should aim at having a tax structure that would be revenue-elastic.
- ii. Equity considerations: The structure should fulfil the criterion of equity by casting proportionately larger burdens on the better-off sections of the population and taking a token contribution from the poorer sections of the society, as far as possible.
- iii. Administrative expediency: It should be so administered as to cause the least harassment to the taxpayers and to result in low compliance costs.
- iv. Coordination: It should follow the national objectives of overall tax policy and should be in consonance, in essential respects, with the structures prevailing in the neighbouring States.

Rationalising Sales Tax Structure

With the above objectives in view, in this chapter we indicate changes required in the structure of the sales tax system in Uttar Pradesh.

Three-rate schedule: As there are very fine gradations in the rates of tax for different commodities, a large number of rate categories exist in the State. As in most other States, the number of rates in Uttar Pradesh are 17. These range from 0 to 26 per cent. This multiplicity of rates, as stated earlier, blunts the progressive effects that are intended from rate differential. Also, it requires additional calculations by the dealers causing an increase in the cost of compliance. Although it is true that progression could be introduced through some gradations in the rates, there is certainly no justification in having as many as 17 rate categories. Thus, there is a clear need to rationalise the number of rates.

Table 4.1

Loss of Revenue due to Sales Tax Concessions to New Units in Uttar Pradesh (1982-83 to 1987-88)

(Rs.lakh)

Years	Number of units getting concession	Loss of sales tax revenue	Loss of revenue as per cent of total sales tax revenue
1982-83	140	24	0.07
1983-84	487	473	1.02
1984-85	964	2899	5.49
1985-86	1530	4203	6.69
1986-87	2130	9051	12.63
1987-88	3663	14468	17.91

Source: Office of the Commissioner of Sales Tax, Lucknow.

Table 4.2

Loss of Sales Tax Revenue due to Exemption to the State Employees Welfare Corporation (1988-89 to 1990-91)

(Rs. lakh)

Items	Purchase	ST amount
1988-89		
Vanaspati ghee	1098	210
General articles	2437	138
Vehicles	1598	160
Total	5954	507
1989-90		
Vanaspati ghee	2490	274
General articles	2380	152
Vehicles	2392	239
Total	7262	665
1990-91		
Vanaspati ghee	3257	385
General articles	2588	93
Vehicle	4185	438
Total	10030	917

Source: Office of the Deputy Commissioner (Executive), Department of Sales Tax, Lucknow Region.

We recommend that the State should have only four rates - 0, 4, 8 and 15 per cent. A high rate of 25 per cent could be maintained for Indian made foreign liquor (IMFL). Table 4.3 gives such revenue neutral tax rates for the State of Uttar Pradesh. We have demonstrated with the available data that the State would not stand to lose revenue by making such adjustments in tax rates.

Select exemptions: One of the reforms in the present structure is to make the rates truly general. That is, it should apply to all the commodities with very few exemptions. Presently, the sales tax structure of U.P. has a plethora of exemptions. These exemptions range from a few essentials to specific State activities and to State Employees Welfare Corporation.

Most of these exemptions do not serve any useful purpose and a lot of revenue is lost due to these exemptions. Table 4.2 shows that a single exemption to State Employees Welfare Corporation cost the exchequer a sum of Rs.917 lakh in 1990-91 with benefit disbursed to a variety of income-groups. It is, therefore, essential that the exemptions be reduced to the barest few.

Point of levy: An important problem in the sales tax structure of Uttar Pradesh relates to the point of levy. As stated earlier, starting with a multi-point tax, the State has slowly gone in for a complete switch-over to a single-point system. This has affected both the revenue compliance and revenue-elasticity of the tax system in the State.

It is ironical that in the existing sales tax system in Uttar Pradesh whereas the choice in favour of first-point levy was primarily made on the considerations of administrative expediency, it has significantly affected tax compliance and enhanced the evasion of tax in the State. In fact, there are reasons to believe that over the years the evasion of tax has considerably increased. It is a matter of common knowledge that the survey officers of the Department are not allowed to inspect the shops in the market. The situation is so deplorable that the officials are physically manhandled if they ever attempt to go to the market for any official work. We are given to understand that the dealers have good political support for their action and hence the Department is unable to take any legal action against such lawlessness.

Table 4.3

Revenue Implications of the Recommended Three-Rates Structure

Name of Commodity	Tax Rate (%)	Changes in yield
	Existing	Proposed	
Consumer goods: Food items			
Aerated water & soft beverages	12	15	54.19
Atta, Maida, Suji	4	4	-
Cooked food	4	-	-63.18
Deshi ghee	6	8	60.57
Foodgrains	4	4	-
Groundnut oil	10	8	- 4.37
Gur	2	4	1731.69
Ice	8	8	-
Iceca n dy	8	8	-
Khandsari sugar	4	4	-
Kirana	8	8	-
Oil of all kinds	5	8	459.56
Rice bran, rice polish & husk	4	4	-
Tea & coffee	8	8	-
Vanaspati including refined cocon oil	ut 10	8	- 658.29
Consumer goods: Non-food items			
Agarbatti & dhoopbatti	12	8	- 38.17
Aluminum wares	8	8	-
Articles made of stainless steel	12	15	17.09
Brassware	10	8	- 32.37
Cosmetics & toilet requisites	12	15	123.85
Cotton carpets & pile durries	6	8	1.47
Cotton hosiery	4	4	-
Electric goods & appliances	12	8	- 587.22
Exercise books of outside paper	6	4	- 16.82
Footwear	8	8	• -
Fountain pens, ball points, pencils	8	8	•
Glass bangles	10	8	- 44.44
Glassware except optical lenses & bottles	12	8	- 167.53
Hurricane lanterns, chimneys & bo	ttles 8	8	-
Jute & jute goods	6	4	- 129.01
Kerosene oil	8	8	-
Matches	8	8	-
Medicines & pharmaceutical preparations	6	8	1890.04
Ready-made garments	4	4	-
Sanitary goods	12	15	57.08
Soap other than washing soap	8	8	•
Stationery	6	8	48.87

Table 4.3 (cont'd)

Washing soap and other washing	6	8	487.72
materials Woollen goods including knitting wool	6	8	52.13
Consumer goods: Luxury and durables			
All clocks & accessories	12	15	23.09
Artificial jewellery	8	8	-
Bicycles, tricycles & accessories	8	8	-
Cameras, lenses, films etc.	12	15	16.27
Carpets except cotton carpets	10	8	- 9.88
Crockery, cutlery & porcelain ware	10	15	57.90
Furniture other than iron & steel	12	15	39.56
Gold & silver ornaments	6	81	15.64
Iron & steel furnitures	12	15	70.52
Mattresses, cushions & pillows of plastic	12	15	3.49
Motor vehicles, motor tyres & tubes	10	8	- 960.18
Motorcycles, scooters & accessories	10	8	- 523.26
Pearls of all kinds	10	15	5.29
Pure silk cloth	8	8	-
Radio radiograms, spare parts and	12	15	28.99
accessories			
Refrigerators, room coolers & materia	al 12	15	257.80
Scents & perfumes	12	15	55.15
Sewing machines & parts	8	8	_
Sound transmitting equipments	12	15	126.02
Tape records, dictaphone, gramophone		15	13.04
Raw materials			
Bones	6	4	- 13.93
Bristles	8	4	- 9.34
Coal	4	4	-
Dressed hides & skins	4	4	-
Firewood	4	4	-
Iron & steel	4	4	-
Non-ferrous metals	4	4	-
Oil seeds	4	4	-
Raw & ginned cotton	4	4	-
Resin	8	8	-
Tendu leaves	10	8	-13.87
Woods & timber of all kinds	12	8	- 426.50
Intermediate goods:	0		
All lubricants	8	8	-
Bitumen, roadtar & compounds	8	8	-
Bricks	8	8	-
Cardboard & straw board	10	8	-32.51
Caustic soda	6	8	9.30

Table 4.3 (cont'd)

Cement	10	8	-1432.70
Chemical fertilizers	5	8	3329.15
Chemicals		8	-
Cotton yarns	8 2 8	4	1387.19
Dyes & colours		8	•
Foam rubber products	12	15	57.25
Gold & silver	2	4	105.88
Hardboard	10	8	- 21.84
Khandsari molasses	12	8	- 52.35
Molasses except khandsari molasse	s 8	8	-
Paints & varnishes	12	8	- 361.26
Paper of all kinds	6	8	278.02
Pipes & fittings	8	8	-
$R\dot{a}b$	8	8	-
Silk yarn	2	4	86.43
Spirit & spirituous liquors	26	25	-115.21
Tapes, niwar & laces	4	4	-
Tiles of all kinds	12	15	34.55
Other commodities			
All arms and ammunition	14	15	5.94
Electrical equipments, plants &	12	15	887.99
accessories			
Machinery & spare parts	. 5	8	1749.13
Mill stores & hardwares	8	8	-
Tractor, tractor parts & accessories	4	8	1169.68
Typewriters, calculating machines &	: 12	15	10.00
Parts			
Weights & measures	8	8	-
Other goods not specified above	8	8	-
Net Additional Yield			9193.27
			

Note: Tax revenue calculations are based on turnover data for the year 1990-91 obtained from the department.

As the first-point sales tax has to be administered through checkposts, surveys and through verification of various Forms issued by the Department, for want of the requisite surveys, the operation of the first-point sales tax is almost impossible.

In addition to the above, the economic analysis of the existing system shows that the first-point tax suffers from many serious shortcomings. First, cascading takes place under the first-point tax because normally complete set-off is not given in respect of inputs used in manufacture. In addition, the increased cost of holding inventories leads to higher interest payments and additional cascading. Secondly, taxes on inputs lead to changes in relative factor prices and produce inefficiency in the techniques of production. Thirdly, since the proportion of value-added at different stages of production differs from commodity to commodity, the first-point tax is biased against those commodities which have larger value-added at the earlier stages of production. In particular, there is an unintended bias in favour of commodities such as consumer durables in whose case the proportion of value-added is substantial at the retail stage. Fourthly, the first-point tax has a lower taxable base than the last-point tax and hence it has to be levied at a higher rate for deriving the same amount of revenue. Finally, the first-point tax pushes functions beyond the tax point and promotes vertical integration of firms, and, therefore, militates against the objective of promoting ancillary industries.

In view of the above adverse economic effects arising from the first-point tax and due to the declining administrative efficiency causing increase in the evasion of tax under the first-point, as discussed above, it is recommended that in the immediate-run there should be an admixture of the first-point and a system of multi-point with set-off.

The first-point tax may be continued on a majority of commodities but on a few select commodities it is recommended that a multi-point tax with set-off be levied. Under this system, the rate of tax would be the same as for the first-point levy, but the same commodities would suffer tax at later stages as well. However, set-off would be provided for the amount of tax paid at the early stages. Thus, the tax on later stages would be payable on the value-added alone. If the tax is evaded at the first-point, the second dealer would have no voucher to show any proof for payment of tax at the first-point. The whole of the tax liability would then fall on the second dealer. The tax liability of the first and the second dealer can be illustrated as follows:

Amount in Rs.

First Dealer
Sale price of the first dealer
Tax @ 10 per cent to be paid by the first dealer
100.00
10.00

Second Dealer

Purchase price (including tax) when goods are bought from the first dealer	110.00
Transport and other costs @ 20 per cent	22.00
Mark-up 20 per cent	26.40
Sale price of the second dealer Tax (@10per cent) to be paid by the second dealer Tax already paid by the first dealer (deduct)	158.40 15.80 -10.00
Tax liability of the second dealer	5.80
••	

This chain would continue further to the other transactions as well.¹ Thus, the illustration indicates that this tax would be collected in different stages, which is an essential characteristic of the value-added tax.

We, therefore, recommend that in the immediate-run, the State should attempt to have an admixture of the first-point tax and the multi-point with set-off. In regard to those commodities that (i) have fixed trade channels, (ii) have easy traceability at the first-point, and (iii) do not have much value-added after the first-point transaction, there is no harm in continuing the first-point tax. The State should, however, introduce multi-point with set-off for those commodities which have no fixed trade channels, involve a significant amount of tax evasion, and also have large amount of value-added after the first-point transaction has taken place. However, to begin with this should be restricted to a few select commodities, not exceeding five or six. These could be automobile parts, lubricants, edible oils (including oil seeds, cake and oil), foodgrains, vanaspati and those commodities that have high value added after the first-point transaction.

Set-off for Input Tax: Treatment of inputs has to be reformed in such a way that the sales tax system will not cause adverse economic effects of cascading. Also, the tax treatment should not go against neutrality and administrative expediency.

A review of practices among different States shows that the treatment of inputs and raw materials varies among the States. Many of the States do not exempt raw materials but provide for a concessional treatment. Raw material bought by

^{1.} See for details Purohit, Mahesh C. (1993) Principles and Practices of Value Added Tax: Lessons for Developing Countries, Gayatri Publications, PB No. 8495, Ashok Vihar, Delhi-110 052.

manufacturers is exempt from tax in Delhi, Punjab, Haryana, Himachal Pradesh and Jammu & Kashmir. In Gujarat, the manufacturer has the option to buy raw materials against that payable on manufactured goods. However, several other States do not fully exempt the inputs paid by the manufacturers. Many States provide for some concessional treatment, the nature of which, however, varies. Maharashtra, Karnataka and Orissa tax raw materials at a concessional rate of four per cent. Bihar also grants concessional treatment and taxes raw materials at the rate of three per cent. Another category of input taxation in the country is of those States who do not grant any concessional treatment. Assam falls in this category.

A review of various practices in different States shows that there is a tendency to buy several raw materials from outside the State to save higher rate of tax on their use. The same has been witnssed in Uttar Pradesh as well. In fact, there has been an increase in the diversion of trade due to the policy of higher input taxation in Uttar Pradesh. We, therefore, recommend that in the immediate-run, both from the point of economic effects and for the avoidance and evasion of tax, the State should follow a policy to allow all manufacturers to buy raw materials and other inputs at a concessional rate of 4 per cent. Further, it should allow full set-off of the tax paid on raw materials against any sales tax required to be paid on the output. This would also necessitate doing away with the provision of recognition certificate.

The estimates of loss of revenue on account of this concession indicate that the State would stand to gain some revenue on account of abolition of the Recognition Certificate. Since, the evasion through this certificate is considerable, the revenue loss due to concession to other inputs (not using Recognition Certificate) would be partly compensated. However, it is possible that in the short-run, the State may suffer an immediate short-fall in the sales tax revenue but this would be inconsequential in the long run.² Such a treatment is important in view of the judgment of the High Court of Haryana and further ratification by the Supreme Court in disallowing discriminatory treatment for consignment/inter-State sale for taxation of raw materials.³

^{2.} Purohit, Mahesh C. (1988) Structure and Administration of Sales Taxation in India, Reliance Publishing House, New Delhi-110008.

^{3.} Until recently many of the States used to grant exemption to raw materials used in the manufacture of taxable goods sold within the State. It has now been held by the Supreme Court in *Goodyear India vide 76 STC 71* that levy of such a tax on raw materials is beyond the legislative competence of the State.

From the revenue point of view, however, the State may adopt this in phases. The first phase should include abolition of the Recognition Certificate and allowing input tax at the rate of 4 per cent with set-off from the tax payable by the final good. This should be accompanied by a similar set-off for a specified list of raw materials that are basic to most of the large units in the States. The second phase could expand this concession to the rest of the units except those having "industrial incentives". Finally, all the units could be brought under this scheme within a period of five years. Phasing this scheme would avoid any major revenue loss to the State.

Incentives for Industrialisation: The analysis of the existing tax incentives, as presented in Chapter 3, shows that basically these are in the form of (a) concessional rate of tax on purchase of inputs; (b) tax-free purchases of raw materials; (c) concessional rate of tax on sales of the finished goods; (d) tax-free sales of finished goods; (e) tax-deferment or interest-free loans to manufacturers. An evaluation of these concessions requires a variety of data which could enable us to examine their effectiveness. Unfortunately, we do not have sufficient data on all these aspects. However, the available data, as given in Table 4.1, show that these concessions have eroded the tax base by approximately 18 per cent. Hence, the revenue implications are obviously consequential.

In addition, we have to keep in mind the following aspects: First, it is important to realise that in a federal set-up, when one State offers liberal tax concessions, in the short-run, it may succeed in diverting investment from the other States, but in the long-run, the other States would feel compelled to grant similar or larger concessions in order to avoid the outflow of investment from the State. It is, therefore, important that the States shall give only reasonable tax concessions for industries in backward areas both for attracting them and for making them competitive until they are established and can stand on their own. At the same time the States should not vie with one another to attract industries through over-generous tax concessions to the extent they would collectively stand to lose revenues and the regional industrial development would be achieved at the cost of uneconomic location of industries in the country as a whole.

Secondly, any blanket exemption to a small scale sector is not desirable. On the one hand, it causes unduly large loss of revenue to the Government, and on the other hand, it opens ways for the evasion of tax in the system. Besides, a small unit is not necessarily an "uneconomic" unit which must get this concession. To understand this aspect, let us examine its implications. A small scale unit is defined as one whose investment in plant and machinery does not exceed Rs.3.5 crore. Investment including

building may exceed this level. Now, a manufacturing unit with a fixed investment of this order would have a turnover ranging anywhere between Rs.3 and 8 crore or even Rs.10 crore. Even if we take the most conservative estimate of turnover of Rs.3 crore, it would be seen that the exemption of a dealer with such a high turnover would not be warranted, while non-manufacturing dealers with as low a turnover of Rs.1.5 lakh are liable to register themselves and pay taxes. It would be useful to note that the exemption limit for a manufacturer (not covered under incentives schemes) is Rs.1 lakh.

Finally, the concessional treatment offered by the State must necessarily follow the national priorities. Whereas the Union Government is giving subsidies/capital grants for industrial diversification, States should not indulge in giving concessions for attracting industries without regard to regional development/backwardness. Such concessions would be contrary to the national priorities and cannot be justified. Hence, it is recommended that in the medium-run all these incentives for industrialisation be confined to backward areas alone. No blanket exemption should be allowed.

Conclusion

Rationalising the sales tax system in Uttar Pradesh is overdue. Piecemeal attempts made almost every year by the Department, sometimes through ad hoc Committees have done more harm to the system than good. Over the years, the structure has become extremely complicated. It is, therefore, high time that the steps towards rationalisation should be attempted.

The reforms highlighted above include reducing the number of rates, attempting uniformity of rates, rationalising exemptions, set-off of input taxation, and introducing a multi-point tax with set-off. To begin with, the State may like to introduce this tax on a few select commodities such as automobile parts, lubricants, edible oils (including oil-seeds, cake and oil) foodgrains and those commodities that have high value-added after the first-point transactions. Incentives provided for industrialisation further complicates the tax structure. Apart from loss of revenue, these concessions, help increasing tax evasion. We shall take these further when we discuss issues related to tax evasion.

Rates of Sales Tax in Uttar Pradesh and Its Neighbouring States (Per cent ad valorem)

Annexure - A.4.1

Sl.No.	Commodity	UP	DEL	BIH	HAR	HP	MP	RAJ
1. Cer	eals and Pulses		*****					
1.1	Atta, Maida and Suji	5.00	Е	4	4	3+5	3	4
1.2	Cereals and Pulses	5.00	Е	4	4	3+5	3/2	4
1.3	Paddy	5.00	E	3	4	3+5	2.5	4
2. Oth	er Food Articles							
2.1	Coffee Powder	10.00	7	9+1	8	8	10	10
2.2	Cooked Food and Sweets	6.25	6	6+1	8	8	3	10
2.3	Curd, Lassi and Buttermilk	6.25	E	E	E	E	E	E
2.4	Edible oils	6.25	5	2	6	8	3	6
2.5	Eggs	E	E	E	E	E	E	E
2.6	Fresh Fruits	E	E	E	E	E	E	E
2.7		7.50	5 E	8+1 E	8	· 8	6 2	6 E
2.8 2.9	Gur (Jaggery) Khandsari	10.00 5.00	E	E	4 E	8	E	E
2.9	Meat and Fish in Containers	10.00	7	8+1	8	8	12	10
	Milk Food and Powder	7.50	7	8+1	8	8	3/8	6
2.12		10.00	7	9+1	8	8	4	10
	Pepper	10.00	7	9+1	8	8	4	10
	Potatoes and Onions	E	Ė	5+1	Ē	Ē	E	E
	Salt (in containers)	Ē	Ē	E	Ē	Ē	E	Е
	Tea Leaves	10.00	7	9+1	8		2/10	10
2.17	Vanaspati Ghee	12.50	5	9+1	8	8	12	8
3. Book	s and Stationery							
3.1	Books and Maps	E	E	8+1	Ε	E	6	E
3.2	Instrument Boxes	10.00	E	8+1	8	8	6	E
3.3		10.00	. 7	9+1	8	8	6	10
3.4		7.50	Ē	6	E	E	5	Ę
3.5	Writing and Other Papers	7.50	5	6+1	8	8	5	6
	estic Fuel Items	40.00	_	- 1	0	0	10	E
4.1	Candles	10.00	5	7+1	8	8	12	E
4.2	Charcoal	5.00	E 3	7 4	4 4	8 4	3 4	10 4
4.3 4.4	Coal and Coke	5.00 10.00	<i>5</i>	9+1	8	8	16	10
4.4	Cooking Gas Firewood	5.00	E	7+1	8	3	3	E
4.6	Furnace Oil	6.25	7	8	8	8	14	10
4.7	Kerosene	10.00	3	0	8	8	3	10
4.8	Kerosene Inferior	E	3	6	8	8	Ë	E
4.9	Kerosene Superior	Ē	3	Ö	8	8	Ē	Ē
	Match Boxes	10.00	4	9+1	8	4	3	6

5 Trail	lot Antiolog			•				
	let Articles	10.00	_	0 1	0	0	10	10
5.1	Boot Polish	10.00	5			8	12	10
5.2		15.00	10			11	16	12
5.3		15.00	10			11	12	12
5.4		10.00	10			11	12	10
5.5		10.00	15	8+1		8/11	12	6+8
5.6	Toilet Soaps	10.00	8	8+1		11	6	8 .
5.7		10.00	10	8+1		8	12	10
5.8	Tooth Paste/Powder	10.00	5	8+1		8	12	10
5.9	Washing Soaps	7.50	8	8+1	8	8	6	8
6. Med	licines	7.50	4	7	8	8	3	6
7. Gar	ments and Footwear							
7.1	Cotton Hosiery Products	5.00	2	5+1	5	8	3	4
7.2	Footwear	10.00	5,7	8+1	8	8	12	10
7.3	Ready-Made Garments	5.00	['] 5	7+1	4	4	3	4
8. Cycl	e and Accessories	10.00	5,7	8+1	8	8	8	4
9. Refr	eshment Articles							
9.1	Aerated Water	15.00	7	11+1	Ε	11	8	15
9.2	Bhang	Е	Ε	Ε	Ε	8	E	36
9.3	Biscuits	6.25	7	9+1	Ē	8	12	10
9.4	Bread	6.25	E	4+1	8	E	E	E
9.5	Cakes and Pastries	6.25	6	8+1	8	8	12	10
9.6	Country Liquor	E	7	E	Ē	Ē	E	E
9.7	Foreign Liquor	32.50	10	25+2	\tilde{E}	30	Ē	25
9.8	Ganja	E	Ë	E	Ē	8	Ē	36
9.9	Ice	10.00	5	7+1	8	8	12	10
	Indian Made Foreign Liquor	32.50	25	25+2		30	Ē	Ë
9.11		32.50	Ĕ	E	E	8	8	36
	Toffees and Chocolates	6.25	9	8+1	8	8	12	10
10. Con	sumer Durables Including Gold	and Silver						
10.1	Air Circulators and Fans	15.00	10	16+1	10	8	12	12
10.2	All Kinds of Leather Goods	10.00	10	8+1	8	11	12	10
10.3	All Kinds of Stoves	10.00	7	8+1	8	8	10	10
10.4	Aluminum Furniture	15.00	10	12+1	8	11	14	10
10.5	Aluminum Wares	10.00	7	8+1	3	8	3	10
10.6	Arms and Ammunition	15.00	10	16+1	10	11	16	15
10.7	Articles of Gold and Silver	7.50	1/2	4+1	2	8		2+5
10.8	Articles of Stainless Steel	15.00	10	8+1	3	11	8	15
10.9	Bedding Stuff with Cotton	7.50	5	7+1	8	4	8	10
10.10	Binoculars and Telescopes	15.00	10	15+1	12	11	16	10
10.11	Bullion and Spicies	2.50	1/2	7+1	1/2	4	2.5	1
	Cigarette Cases and Lighters	10.00	10	15+1	12	11	16	10
	Cinema Equipments	15.00	10	13+1	12	11	16	10

			•					
10.	14 Clocks and Time Pieces	15.00	10	13+1	10	11	12	12
10.	15 Crockery and Cutlery	12.50	7	8+1	10	11	14	12
	16 Domestic Electrical Appliances	15.00	10	12+1	10	8/11	12	12
	17 Dry Cell Batteries	10.00	5	8+1	8	8	10	8
	18 Dry Fruits	12.50	7	9+1	, 8	8	10	10
	19 Fireworks	15.00	10	7+1	8	8	16	6
	20 Floor and Wall Tiles	15.00	10	13+1	10	11	16	10
	21 Fur and Its Articles	15.00	10	13+1	4	11	16	10
	22 Glass Bangles	10.00	7	E	Ė	Ë	Ĕ	Ë
	23 Gold and Embroidery Work	E	É	8+1	Ē	8	6	Ē
	24 Gold and Silver and Their Coins	5.0	0	22+1	8	4	8	1
	25 Heavy Motor Vehicles	12.50	10	4	4	11	3	6
		10.00	5	9+1	8	8	12	Ë
	26 Incandescent Lanterns and Lamps	10.00	7	13+1	8	8	16	10
	27 Ivory Products							
	28 Ladies Hand-bags	10.00	7	10+1	8	8	12	10
	29 Lifts Operated by Power	15.00	10	8+1	10	8	12	10
	30 Locks and Keys	7.50	7	8+1	8	8	12	10
	Marble and Its Products	7.50	7	13+1	8	8	16	15
	32 Motor Cars	12.50	10		8/10	11	10	10
	33 Motor Cycles and Allied	12.50	10	10+1	10	11	10	12
	Motor Parts	12.50	10	10+1	10	11	16	12
	35 Musical Instruments	10.00	7	7+1	12	8	12	E
	66 Other Rubber Products	10.00	7	10+1	8	11	16	10
10.3	37 Other Steel Furniture	15.00	10	13+1	10	11	14	10
10.3	88 Pile Carpets	12.50	10	13+1	10	11	16	10
10.3	9 Plastic Goods	10.00	5,7	7+1	12	8	12	10
10.4	0 Playing Cards	12.50	10	13+1	8	8	12	10
	1 Precious Stones	12.50	7	10+1	8	8	16	E
10.4	2 Refrigerators and Air-conditioners	15.00	10	16+1	10	11	1612	2+15
	3 Sewing Machines	10.00	10	8+1	8	8	6	10
	4 Sheets, Cushions and Pillows	15.00	E	10+1	10	8/11	16	12
10.4	5 Sound Transmitting Equipments	15.00	10	10+1	12	11	16	12
	6 Steel Safes and Almirah	15.00	10	13+1	10	11	14	10
	7 Suit Cases and Attache Cases	10.00	10	10+1	8	11	12	10
	8 Synthetic Gems and Their Stones	10.00	7	10+1	8	8	12	E
10.4	9 Synthetic Mica Products	12.50	É	13+1	10	11	16	10
	0 Tabulating and Calculating Machine		10	14+1	10	11	16	12
	1 Tyres and Tubes	10.00	17	9+1	10	11	16	12
	2 Vcuum Flasks	15.00	7	10+1	10	11	16	10
	3 Wireless Reception Instruments	15.00	10	10+1	12	11	16	12
	Wooden Furniture	15.00	10	12+1	8	11	14	12
10.5	, wooden i dimidio	15.00	10	1 1 1 1	J		• '	
11. Ra	w Materials							
11.1	Bamboos	15.00	7	12	8	30	4	E
11.2	Betel Leaves	E	Ε	Ε	Ε	Ε	E	E

44.0		40 50	_	, ,		_		
11.3		12.50	7	11+1	12	8		16/12
11.4		6.25	E	6	E	E	3	6
11.5		5.00	3	4	4	4	4	4
11.6		5.00	7	8+1	8	8	8	4
11.7		5.00	E	4	4	4	4	4
	Cotton Waste	5.00	5	8+1	2	4	4	4
11.9	Cotton Yarn (Section 14 of CST)	2.50	E	2	2 2 2	4	2	2+5
	0 Fungicide	7.50	5	4+1	2	8	8	4
	1 Goat Hair	10.00	7	8+1	8	8	8	Ε
	2 Hides and Skins	5.00	2	4	4	4	4	4
	3 Iron and Steel (Section of CST)	5.00	4 3	4	4	4	4	4
	4 Jute (Section 14 of CST)	5.00	3	3	4	4	4	E
11.1	5 Manganese	5.00	7	7+1	8	8	8	10
11.1	6 Manure (Organic)	E	Е	E	Ε	Ε	3	Ε
11.1	7 Mica	3.75	7	8	8	4	4	
11.13	8 Non-Ferrous Metals	2.50	7	8+1	8	8	-8	10
11.19	Oil Seeds (Section 14 of CST)	5.00	3	4	4	4	4	4
11.20	Pesticides \	7.50	E	4+1	2	Ε	3	4
11.21	Raw Wool, Wool Tops and Yarn	2.50	5	8+1	4	8/4	3 E	4 5
	2 Sewing Thread and Balls	2.50	2 2	2	1	4	3	4
11.23	3 Staple Yarn	2.50	2	0	2	4	3	1.5
11.24	Frendu Leaves	12.50	Ē	12	Ē	8	16	10
11.25	5 Timber	15.00	7	12+1	8	30	18	10
	Woollen Knitting Yarn	2.50.	5	8+1	2	4	12	4
44.5	• •							
	el Items	_				_		
12.1	Aviation Gasoline	E	7	25	8	5	14	10
12.2	Aviation Spirit	E	7	25	8	5	14	10
	Aviation Turbine Fuel	E	7	4	8	5	14	10
	Crude Oil	2.50	7		8	4	4	4
12.5	High-speed Diesel Oil	E	7	14	E	5	18	16
12.6	Lights Diesel Oil	E	7	14	8	5	16	16
12.7	Motor Spirit	E	7	9	8	5	16	10
12.8	Petrol	5.00	7	9	8	5	18	18
13. Luk	oricants and Other Aids to Productio	n						
13.1	Caustic Soda and Soda Ash	10.00	7	7+1	8	8	6	10
13.2	Dyes, Paints and Lacquers	15.00	7	12+1	8	8	16	15
13.3	Lubricants	13.75	7	9+1	8	8	12	10
13.4	Other Chemicals	10.00	7	8+1	8	8	12	10
13.5	Potash and Explosives	10.00	7	8+1	8	8	16	12
13.6	Starches	10.00	7	8+1	8	8	3	10
15.0		10.00	•	011	J	U	J	10
14. Mac	chinery of All Kinds	10.00	7	8+1	8	11/8	12	10

15. Pac	king Materials							
15.1	Bitumen as Packing Materials	10.00	5	8+1	8	8	4	4
15.2	Cartons	10.00	7	9+1	8	8	4	4
15.3	Empty Bottles and Corks	10.00	7	8+1	10	11/8	4	4
15.4	Empty Tins and Empty Barrels	5.00	7	8+1	8	11/8	4	4
15.5	Polythene and Alkaline	10/13.75	7	7+1	8	8	4	4
15.6	Wooden Boxes	10.00	7	8+1	8	8	4	4
16. Gen	eral Rate	10.00	7	8	8	8	8	10

Note: For Uttar Pradesh the rates have been adjusted by 25 per cent due to surcharge in lieu of abolition of octroi duty in the State.

E Exempt.

Chapter 5

SOURCES AND MODUS OPERANDI OF EVASION

One of the terms of reference of the Study relates to identification of possible sources of evasion. Since evasion is widely practised through legal as well as illegal means, this chapter analyses all types of possible sources that account for evasion of sales tax in the State.

Various sources of evasion, as practised in Uttar Pradesh, are presented in a schematic diagram given as Exhibit 5.1. It is shown that one of the important sources of evasion is through recorded transactions. It implies that the particular transactions are recorded by the dealers, but in the books of accounts these are shown as exempted or taxable at a lower rate of tax. Another important source of evasion is through unrecorded transactions which include evasion by suppression or concealment of particular transactions of purchase or sale. These transactions are not recorded in the books of accounts at all. We present below a detailed analysis of both these methods of evasion.

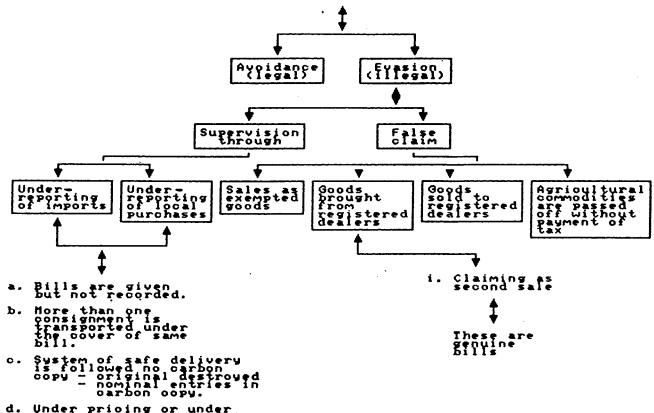
Evasion Through Recorded Transactions

Evasion in relation to recorded transactions is attempted through false claims for exemptions often on account of alleged sales (a) of exempted goods, (b) of goods bought from registered dealers, and (c) to registered dealers in other States. Agricultural commodities (such as *gur*, *khandsari*, foodgrains, oilseeds) and their products are often passed off without payment of tax, by manipulation of documents. When such a method is followed, original and duplicate copies of bills and other related documents are also manipulated. The *modus operandi* of evasion in recorded transaction is through the following devices:

i. Suppression of local purchases: Evasion through suppression of local purchases is made possible by suppressing the sales of another dealer entering into the same transaction. This is practised through a variety of ways. First, sales are effected

^{1.} Since evasion of sales tax differs from one commodity to another, generally on the basis of sources of production or supply, we present a schematic flow of a few select commodities in an Annexure-A.5.1 to this chapter.

Exhibit 5.1 SCHEMATIC DIAGRAM OF EVASION OF SALES TAX IN UTTAR PRADESH



without bills and are not accounted for. Secondly, more than one consignment of goods are transported under cover of one bill for the same quantity, that is, the same bill is rotated more than once. Thirdly, the system of safe delivery is followed, wherein the bills are initially issued to the buyer with or without making carbon copies. After the buyer intimates the seller about the safe delivery of goods without any interruption, the seller makes entries for a negligible amount in the carbon copy, if it has not been made out already, or erases or alters the figures if a carbon copy has already been made out. The buyer, on the other hand, destroys the bills without accounting for the purchases. Fourthly, under-pricing or under-invoicing is resorted to. And, finally the bills of reputed firms are used. That is, the dealer buys goods in small quantities from a reputed firm but alters the figures in the bills to claim the second-sale exemptions of a larger quantity.

ii. Bogus dealer: Another common form of evasion of tax takes place through the agency of a 'bogus dealer'. Such dealers are registered with the sales tax department and are, therefore, tax collecting agents for the first sale. The other dealers, whether registered or unregistered, buy tax-paid goods. Hence they are not liable for payment of tax on those transactions. Roping in a 'bogus dealer' to get registered with the Department implies loss of entire tax revenue on such transactions. The modus operandi is reported to be as follows: The principal dealer who really makes the first sale provides a bill purporting to show that he has purchased the material in question from another dealer in the State and, therefore, the sale in hand is a second sale. Such bills produced for verification look genuine. On investigation, the first seller is often not traceable at all. When sometimes the person is discovered, he is found to be a man of no means who by no stretch of imagination could have conducted any kind of business and from whom nothing at all could be recovered. Often, he may be someone in the employment of the so-called second seller who is seeking exemption.

iii. Misuse of user licenses: Sometimes, the goods imported on actual user's licenses find their way to the market either because they are not needed by the actual user's license-holder for the manufacturing process or because they fetch a high price. With a view to satisfying the requirements under the income tax law, needy purchasers are required to support the purchases with vouchers. As no vouchers can be issued by such dealers, dummies come into existence. Such dummies issue invoices bearing the registration number and the required declaration, thereby posing as first sellers.

iv. Concession to autonomous bodies: Several Reports of the Comptroller and Auditor General of India (CAG) have pointed out that grant of concessions on sales to autonomous bodies such as Zila Parishad, Nagar Mahapalika or Municipal Board, State Electricity Boards, Road Transport Corporations, Development Corporations have caused considerable amount of evasion of sales tax in the State.² This resulted in a loss of revenue amounting to Rs.2,71,347 during 1977-78 to 1980-81. Sale of chassis of motor vehicles to Nagar Mahapalika, Varanasi in 1977-78 at a concessional rate resulted in evasion of tax by Rs.13,585. Sales of foam sheets to State Road Transport Corporation, Sahibabad during 1976-77 at a concessional rate resulted in loss of revenue of Rs.19,032.3 At Dehradun, sales of resin at a concessional rate which was later used to manufacture turpentine oil resulted in a loss of revenue of Rs.43,620.4 Similar cases have been reported for the years 1976 to 1979 for sale to Nagar Mahapalika, Municipal Board or Zila Parishad, Varanasi Vikas Pradhikaran, Jal Sansthan and Nagar Mahapalika. Likewise, grant of concessions in purchase tax has also been reported in many of the Reports of the Comptroller and Auditor General of India.⁵ Concessions have been availed of by the dealers themselves at Varanasi (reported loss of revenue of Rs.1,24,699), and at Lucknow (loss of revenue Rs.76,104), etc. Similar cases are reported in other districts too.

v. Under-invoicing: Some dealers adopt the method of under-invoicing, that is, they show purchases and sales at much less value than the actual purchase and sale price. Another variety of this type of evasion is where a dealer, though he imports goods from outside the State, evades payment of tax on the sale of such goods by showing that the purchases were made by him from within UP and for this purpose he

^{2.} Government of Uttar Pradesh, Report of the Comptroller and Auditor General of India (Revenue Receipt), for the year 1983-84, Lucknow, Pp 16-17. In Kanpur and Varanasi circles, high frequency induction heating equipment and gases sold to a Central Government undertaking were taxed at a lower rate during 1977-78 to 1980-81.

^{3.} Government of Uttar Pradesh, Report of the Comptroller and Auditor General of India for the year 1984-85, Lucknow, p.17.

^{4.} *Ibid*, p.17.

^{5.} Section 4-B of the U.P Sales Tax Act provides for special tax relief for purchase of raw materials by manufacturers for use in the manufacture of certain notified goods provided the manufactured goods are sold by them in the State or in the course of inter-State trade or commerce or in the course of export out of India. However, units engaged in the manufacture of paper, *katha*, matches, empty match boxes, match splints and match veneers are not entitled to such relief.

gets cash memos printed in fictitious names of registered dealers and produces the same in support of his contention that his purchases are from within UP. The dealer thus maintains the sales accounts correctly and duplicates the sources of purchases.

vi. Misuse of prescribed Forms: This method of evasion is through the use of those very Forms that are prescribed primarily to check the evasion of tax. These have come to be used by many of the dealers to evade the tax and produce these Forms as documentary evidence favouring them. We present below the modus operandi with respect to each of the Forms.

Form-F

This Form (as shown in Exhibit 5.2) is used to avoid tax by showing inter-State sales as consignment transfer. The consignor shows the goods to have been sent outside the State on consignment transfer to such States where either there is no tax on these goods or where the goods are taxable at a very low rate and from where he can obtain Form-F. In all such cases, the consignee in the other State who issues Form-F and the consignor in UP are well known to each other. In some cases, it is found that the dealer of Uttar Pradesh himself obtains registration certificate in another State. This enables him to issue this Form. Usually, the goods are not sent to the other State but are sold in UP. Only the transactions are camouflaged as consignment transfer. As there is no cross-checking of such transactions, the dealer is able to evade the tax through the use of this Form.

To claim exemption on inter-State sale by the consignor certain proof has to be filed. The usual proofs are the evidence of despatch of goods, the account of sale received from the ex-U.P. commission agents and the payment of tax by such agents to their respective State governments. The account of sale should show the expenses incurred on behalf of the Principals as well the charge of commission or *arat* as their remuneration for the services rendered to the Principal. The consignment agent has to maintain correct and complete accounts in such a form, that proves the sale on commission basis. In case, the above proofs are not filled by the consignor, its despatch to the consignee can be treated as inter-State sales and assessed to CST by the State in which Principals are having their business.⁶

^{6.} It would also not be out of place to consider whether Form-F is conclusive evidence of stock transfer. Ordinarily the production of the prescribed mode of evidence is adequate and sufficient to obtain the prescribed benefit. But Section 6-A (2) goes a little further and provides for the possibility of an enquiry being conducted by the Assessing authority. At the same time the sub-section requires

The question whether a transaction is stock-transfer or sale arises on the adequacy of evidence of such sales as well as status of the consignee, that is, the consignment agent. As regards status, the question for determination is whether the so called commission agent is really the commission agent or broker. There are certain tests for determination. Such tests are whether, the consignee has the full right to disposal of goods without the consent of the principal, whether he has full possession of the goods and whether there is any nexus between the consignor and the ultimate buyer in the other State. These factors can be determined from the terms of contracts or in the absence of a written contract from the conduct of the parties.

The dealers involved in the evasion of tax under the cover of stock transfer and consignment sales mostly sell the goods directly under pre-existing contract of sale at the destination, but the documents are prepared in such a manner that the Assessing authority in his office cannot find fault until spot checking is done and conclusive evidence is collected against such dealers.

Form-H

Through use of Form-H (Exhibit 5.3) under Section 5(3) of the Central Sales Tax Act, sale or purchase preceding actual sale in the event of export is exempt on fulfillment of two conditions, namely, (a) that the actual exporter (called 'A') purchases the goods from the dealer (called 'B') after having prior order of purchase from a foreign buyer; and (b) that those very goods are exported which were purchased from 'B'. The dealer 'B', for claiming the benefit of Section 5(3) of Central Sales Tax Act, obtains Form-H from 'A' and furnishes to his Assessing authority. Since 'A' is generally outside the jurisdiction of the Assessing authority of the dealer 'B', it is not possible to verify the genuineness of Form-H given by the dealer 'A'. Collusion between 'A' and 'B' results in evasion by 'B'.

It has been noticed that Form 'H' is widely misused for exports to Nepal. Goods are shown to be exported to that country in large quantities and dealers obtain customs certificates showing export of goods to Nepal. In fact, these goods are not exported at all and instead sold locally. On verification, these customs certificates are

that any enquiry shall be confirmed only by ascertaining whether the particulars contained in the prescribed declarations, are true. Thus sub-section (2) clearly lays down that a correct and true declaration referred to in sub-section (1) along with evidence of despatch of the goods would be adequate and sufficient to prove that the movement of the goods had been occasioned otherwise than as a result of sale.

not found genuine. Mostly these certificates have been printed in collusion with the concerned officers and look similar to the genuine certificate. As there is no inter-country forum to verify the genuineness of these certificates, misuse of form-H is on a large scale.

Form-31

This Form has been considerably misused by the dealers who do not keep any permanent address or immovable property in the circle where they are registered (Exhibit 5.4). They have a tendency to disappear without paying due tax after doing heavy business with the help of this Form in a short time. These dealers make bulk purchases of goods like vanaspati, tea and motor parts and sell them expeditiously charging comparatively low rate of profit. By the time the Department is able to detect it, these dealers disappear without paying any tax. The second dealer purchasing goods from such registered dealers cannot be taxed on his sale because his purchases are covered by cash memos issued by a duly registered dealer.

Also, cases have come to the notice where even public undertakings give Form-31 issued in their names to the contractors, thus colluding in tax evasion in the name of cutting down their own expenses.

Form-III

At times, the dealers apply for registration certificate to obtain the Forms in series III, namely, Form-III A and Form-III B (Exhibits 5.5 and 5.6). After making heavy purchases against these forms, they disappear. Consequently, the Department is unable to collect tax on the sale of goods purchased against these Forms. Misuse of Form-III C (1 to 5) needs special mention in this context. First, these Forms are too complicated for the traders and for the Departmental officers. Secondly, these are used in bulk and as of to-day, it is very difficult for the Assessing authorities to check each and every transaction. Finally, there is no check against manipulations by the dealer furnishing it.⁷

^{7.} Judgement of Allahabad High Court in Commissioner of Sales Tax Vs. Hanuman Trading Co. 1979 UPTC p.809 read with Commissioner Sales Tax Vs. Ishwar Chand Gyan 1985 UPTC p.329. Purchase of foodgrains, oilseeds, etc. (good on which purchase tax is payable) on behalf of ex-UP principals has been held to be inter-State purchase and not liable to tax. Tax evaders make enteries in books in such a way as to get the benefits of the above rulings. The decision has further been upheld by the Supreme Court in September 1992.

FORM-F केन्द्रीय विकय कर

मूल प्रति Original

(रजिस्ट्रीकरण और कुल विकी) नियम, 1957 THE CENTRAL SALES TAX

(Registration & Turnover) Rules, 1957.

ਸ਼ਰੂ 'ਚ' FORM 'F'

(अंतरिती द्वारा जारी की आने वाली घोषणा का प्रवप) (नियम 12 (5) देखें) (FORM OF DECLARATION TO BE ISSUED BY THE TRANSFEREE) (See Rule 12 (5))
है कम संस्था N 223853
बारी करने नाले राज्य का नाम उत्तर प्रदेश Name of the issuing State UTTAR PRADESH
्र जारी करने वाला कार्यालय
बारी करने की ट्रारीस Date of justic
जिस व्यक्ति को जारी किया गया है उसका नाम और पता रजिक्ट्रेशन प्रमाण - पत्र संख्या सद्दित Name and address of the person to whom issued along with his registration Cartificate No.
}
रजिस्ट्रीकरण जिस तारीच से वैध है Date from which registration is valid SEAL OF issuing authority,
ट्रें केवा में To
(अंतरक)
अंतरिक के रिजिस्ट्रीकरण प्रमाण पत्र की सं.
Registration Certificate No. of the Transferor
प्रमाणित किया प्राता है कि मुझे / हमें निम्नलिक्षित विवरण के अनुसार माल शाप्त हो गया है और सम्बन्धः उसका दिसाव हो गया है।
Certified that the goods transferred to me l us as per details below have been received and duly accounted for.
भेने गये माल का विषरण Description of the goods sent
मात्रा वा वजन Quantity or weight
भारत का प्रत्य Value of the goods
बीजढ की संदया और तारीच वा बाल्पन या कोई जन्म इस्तावेब जिसके अधीन बाल मेजा गया वा Number and date of invoice, or challan or any other document under which goods were sent
जहां से माल भेजा गया था उस रेल, स्टीमर वा केरी - स्टेशन या एवर - पोर्ट या डाकबर वा सड़क पप्तेबहुन कंपनी कार्वालय का नाम Name of Railway, Steamer or Ferry Station or Air Port or Post Office or Road Transport Company's Office from where the goods were despatched
रेल रसीद या डाफ रसीद या माल ग्सीद की संख्या और तारीन्स, जिस के साथ तारी की ट्रिंग सीट या कोई मन्य इस्तावेग जिससे परिवहन साधन उपदर्कित हो
No. and date of Railway Receipt or Postal Receipt or Goods Receipt with trip sheet of lorry or any other document indicating the means of transport
अंतरिती द्वारा क्रिस तारीक को परिदान किया गया Daie on which delivery was taken by the transferee
उपर्युक्त विषरण मेरे सर्वोत्तव ब्राग और विश्वास के भनुभार सत्व है। The above statements are true to the best of my knowledge and belief. (इस्ताकर) (Signature)
(पोचना वर इस्ताक्षर करने वासे स्थान्त का नाम) (Name of the person againg the declaration)
 (अंतरिती के संबंध में घोषणा पर इस्ताक्षर करने वाले स्वक्ति की देखिया)
* (Status of the person signing the declaration in relation to the transferor)
 (अंतरक के अंध में पोचना पर इंग्लाक्ट करने पात म्यक्ति की हैतिक्त)
* (Status of the person signing the declaration in relation to the transferor)
हारीण :-
णबो सागू न होता हो उसे काट रें। "Strike out whichever is not applicable,
(दिग्ल : भारा 13 (4) (e) के अर्थाल विरचित निक्मों के अनुसार निर्भारण प्राधिकारी को दिका जाना है)

(NOTE : To be furnished to the assessing authority in accordance with the rules framed under section 13(4) (e).

FORM H

केन्द्रीय विकास कर THE CENTRAL SALES TAX (रविवर्शकरक क्षेत्र आको) क्षेत्रक, 1967 (M668TRATIONA TURNOVER) RULES, 1967 "सक्ष्म क्ष" विकास सम्मानम्म "FORM H" CERTIFICATE OF EXPORT

de ap

液 5.	पथ 12 (10) देखिए] [See rule 12 (10)]
St. Si.No. P 261139	
Ma SI.No. P 201139 1	
अर्थ वाले को ताल का नाल उत्ताद प्रदेश Name of issuing State UTTAR PRADESH जारी बाले काना कार्नाकर Office of issue कार्नाकर माने कार्नाकर का नाल की कृत कार्नाकर कार्	मारी पार्ट एमें अधिवारी के म Seel of the Haward Buffle
Name of issuing State UTTAR PRADESH	Soot of the mount outre
अती सामे कान कार्याच्य	वारी कार्ने की नार्निक
Office of issue	Data of issue
🖟 - निर्वालको का गाम की। पूरा पता Name and complete address	of the exporter
प्रे निर्माणको का केटीच जेवन का स्रोधनिक,1966 के संपत्ति (तिप्रोकल से के (fany	Residence on the exporter under the Central Sales Tax Act.
₹ ≒ ₹ To	
•	
(विकास का नाज की एवं भार) (Name and complete address of the seller)	
Revent and companie accress of the seller)	
Sales are registration number of the seller	
(क) ब्रुक्तिक राज्य क्रिका कर सिक्षे के क्रानीत	
(a) under the relevant State sales tax law	<i>y</i>
(क) केदीन विकास सामितिक, 1966 के सन्तीत	
(b) under the Central Sales Tax Act, 1956	
अस्तर I — प्रमाणित किया जाता है कि इससे कह अस्ति ह	
	s. के अनुकर बार से कर किया नया साम (किसकी निशिन्दियां नीचे अनुन् यों को बर (1) औ र (2) के प्रिकेट्सिय
ें कि / इपने, काल के राज्य क्षेत्र के कहा जिस्सा के बहुका में, उच्च अनुसूध र	में बर (3) है (6) वक 4 मिर नम् न्योंने के अनुसार, मेचन मिना बीर इस्त बार की / इसने कार मी
	पोजन वे हिन्, हो निर्फा दे लिए वा उस दे सम्बन्ध ने कर दिला था।
Certificate I - Certified that the goods (the particulars v	whereof have been specified in items (1) and (2) of the Schedule below) supplied that
A Control of the Alexandrian	purchased from you
me/us, in the course of export out of the territory of f	dated
said goods were purchased from you by me/us after, a	and for the adroose of complying with, the agreement or order No
datedfor or in relation to such exp	07) । के राव्य केंद्रीय निका कर वरिनियत, 1866 के प्राचीन कर से हुए का दांच कियों क्रम्य व्यक्ति है नहीं किया स
At 10 at & part & all are sports at & 10 gr. 4 and and	3 4 4 3 - 4 4 3 ·
Conflicate H.—H is further continued that non-Lability	to tax under the Central Sales Tax Act, 1956 in respect of goods referred to
Certificate I has not been claimed from any other person	n and that no other certificate for such non liability has been issued to any of
person in India in respect of those goods.	
and the state of t	हैं सम्बक्ति नाम को है / इव हुए निर्वात के प्रत्याद कुन. आका कई / बूदे तो है / इव हुए नाम के किए गण
	न्ता है, हेवे पुत्रः आनमा के तन्त्र के बारे है उन्तर बाव के नारत है पुत्रः आनात की अ ध्य हे एक नाल की अर्ग
The profession with a further continued that in case the c	goods covered by this cerbficate are reimported into India by merus after th
export, I/we undertake to inform the sales tax author	rity of the person to whom this certificate has been supplied, about the fact
such reimport within a period of one month from the d	late of reimport of the said goods into India.
1	METER THE SCHEDULE
°. द — का €	के विकितियां A — Particulars of goods
(1) क्या का विकास	
(1) Description of goods	
(९) माच भी नामा	
(2) Quantity of goods	***************************************
	काम की B - Details regarding export
(3) দিলদ বাতা, বাতা বা দৃশি জীলা— ফুব্র ব্রচন আ নাম নিজে রীকা (3) Name of airport, seaport or land customs station three	
(3) श्रिक्ता व वायान होता है के अपने का वायान के प्रतिप्राण के स्वर्ण के स्	
	or other means of transport through which the export has taken place.
(5) जाता के ताल - पुरुष केर के होजा जात के निर्मात के तरून के रूप के रू	म्यु पोरम्परः / क्यर −पर / वेट एकेट् का कार वाह्य वाक्रिय वा हाक एकेट् वा किकी कम इस्तानेत का क्रक
और mite (ऐंडे मेच्या गोजनरम / बहुम —यह / रेंच रमीद / माम नहर र	
(5) Number and date of air consignment note / bill of ladi	• • • • • • • • • • • • • • • • • • •
receipt / goods vehicle record/ postal receipt / other	ing/railway receipt or goods vehicle, record or postal receipt or any other docume
	ing/railway receipt or goods vehicle record or postal receipt or any other docum htter of India (Certified copy of such air consignment note/bill of lading/railw
***************************************	ing/railway receipt or goods vehicle record or postal receipt or any other documi htter of India (Certified copy of such air consignment note/bill of lading/railw
(६) ज्ल व (5) वे निर्देश राजनेत के मर्जन निर्मेन निर्माण का क	ing/railway receipt or goods vehicle record or postal receipt or any other documinter of India (Certified copy of such air consignment note/bill of lading/railw document to be enclosed).
(৪) জন আ (১) ই নির্মিত হেলাইড উ লেজি নির্মান কি নির্মান কর কর ভা (৪) Description, quantity/weight and value of the good	ing/railway receipt or goods vehicle record or postal receipt or any other documinter of India (Certified copy of such air consignment note/bill of lading/railw document to be enclosed). River, and / one officially is a supported under the document referred to in item (5) above.
(6) कर वर (5) वे निर्दित राजनेव के अपनेत निर्मात निर्मात कर ना वर्ण का (6) Description, quantity/ weight and value of the good	ing/railway receipt or goods vehicle record or postal receipt or any other documinter of India (Certified copy of such air consignment note/bill of lading/railw document to be enclosed). Reve, and / our all up : ds exported under the document referred to in item (5) above.
(6) ज्या वर (5) वे निर्दिष इक्तानेत के शर्मात निर्मात केह गर वस व्य (6) Description, quantity/ weight and value of the good	ing/railway receipt or goods vehicle record or postal receipt or any other documinter of India (Certified copy of such air consignment note/bill of lading/railw document to be enclosed). River, and / size aft ago: ds exported under the document referred to in item (5) above.
(e) ज्या वर (5) वे निर्दिष इकावेश के शर्मात निर्मात निर्मात का का (6) Description, quantity/ weight and value of the good ज्या का निरमा के शरीका इस और विस्तार के स्पूर्ण को है और कोई	ing/railway receipt or goods vehicle record or postal receipt or any other documenter of India (Certified copy of such air consignment note/bill of lading/railw document to be enclosed). किस्स, सम्ब / प्रमा कीर पूरा ds exported under the document referred to in item (5) above.
(6) ज्या वर (5) वे निर्दिष राजानेव के बार्चात निर्मात निर्मात का व्या (6) Description, quantity/ weight and value of the good ज्या का निर्मा के बर्गाका इस और विशव के ब्युक्त को है और कोई। The above statements are true to the best of my ân	ing/railway receipt or goods vehicle record or postal receipt or any other documenter of India (Certified copy of such air consignment note/bill of lading/railw document to be enclosed). किस्स, सम्ब / प्रमा कीर पूरा ds exported under the document referred to in item (5) above.
(6) one of (5) it fifte smith it amin from the me on it (6) Description, quantity/ weight and value of the good one or them it willow on all three it again of it in object the above statements are true to the best of my in column in other countries with date	ing/railway receipt or goods vehicle record or postal receipt or any other documinter of India (Certified copy of such air consignment note / bill of lading / railw document to be enclosed). किला, बाब / प्राप्त की कृष । dis exported under the document referred to in item (5) above.
(6) ज्या वर (5) वे निर्दिष इस्तानेव के वर्णात निर्मान निर्मान का व्य (6) Description, quantity/ weight and value of the good ज्या का निर्मा के करीका बार की विकास के ब्यूचन करें हैं और कोई The above statements are true to the best of my an ब्यामार केत सामें Signature with date	ing/railway receipt or goods vehicle record or postal receipt or any other documenter of India (Certified copy of such air consignment note/bill of lading/railw document to be enclosed). किल्ल, बार्च / बान बीर कुर । dis exported under the document referred to in item (5) above.
(6) ज्या वर (5) वे निर्दिष एकानेव के मार्थात निर्मान किए गा, वाग वर्ष (6) Description, quantity/ weight and value of the good ज्या का किया के करीका इस बीर विकास के प्रमुख्य तक है और कोई। The above statements are true to the best of my kn हपाला किर सार्थि Signature with date बच्चाना कर स्थापन का बुकाइस कार्य की कारित का सा	ing/railway receipt or goods vehicle record or postal receipt or any other documenter of India (Certified copy of such air consignment note/bill of lading/railw document to be enclosed). किल्ल, सन्द / प्रमाण की पूरा। ds exported under the document referred to in item (5) above. हारागण Verification d स्त्र किली वर्ष महि । lowledge and belief and nothing has been concealed therefrom.
(e) ज्या वर (5) में निर्दिष एकानेव के व्यक्ति निर्मात किए गा वाण का (6) Description, quantity/ weight and value of the good ज्या का निर्मा मेरे क्योंका इस और निरम्ब के बच्चमा तक है और कोई The above statements are true to the best of my lin हणावर कीर सार्थिक Signature with date बच्चमार का हकाब्रा कार्य की मारित का तम	ing/railway receipt or goods vehicle record or postal receipt or any other documenter of India (Certified copy of such air consignment note/bill of lading/railwidocument to be enclosed). किला, बार्च / काम कीर पूरा dis exported under the document referred to in item (5) above.
(6) ज्या वर (5) वे निर्दिए एकानेव के मार्चात निर्मान किए मा बाग का (6) Description, quantity/weight and value of the good ज्या का निर्मा के करीका इस बीर विश्वक के बचुका तक है और कीई The above statements are true to the best of my kn हफावा केत सार्चा Signature with date बच्चावर के क्यांच्य कर बच्चावर कर संस्थानकों के क्यांच्य कर इसाबा कर बंद्यावर्गकर.	ing/railway receipt or goods vehicle record or postal receipt or any other documenter of India (Certified copy of such air consignment note/bill of lading/railwidocument to be enclosed). किला, बार्च / काम कीर पूरा dis exported under the document referred to in item (5) above.
(6) ज्या वर (5) में निर्दिष्ट एकारेव के क्यांत निर्मान किए ग्यू कार का (6) Description, quantity/ weight and value of the good ज्या का निर्मान केरे क्योंका इस और किस्सा के ब्युक्त करें है और कोई व The above statements are true to the best of my kn हणावर केर लगाव अपना कर प्रमाद कर के क्यांचा कर मानि	Ing/railway recept or goods vehicle record or postal recept or any other documenter of India (Certified copy of such air consignment note/bill of lading/railwidocument to be enclosed). There, and / size aft spt Size exported under the document referred to in item (5) above. ###################################

	व्याप्त त्रांका (कांक्स) संबद्ध सामान	क्षेत्र केलाक प्रजास अधिकार विकास अधिकार		क्रिका पान मही / उन्हों नहीं ।		TO THE OWNER WITH A PROPERTY OF THE OWNER WITH THE	CONTROL OF STATE OF S	THE PROPERTY OF THE PROPERTY O		रती प्राप्त की प्राप्त की स्थान प्राप्त की किया महामूख्य के किया महामूख्य के किया महामूख्य के किया के किया महामूख्य के किया के किया की महामुख्य क	THE THE PROPERTY OF THE PROPER		A THE STATE OF STATE		THE PROPERTY OF THE PROPERTY O	THE REPORT AND THE PROPERTY OF	March remarke the structure when one the the standards of a state of the standard of the stand	は、一般の一般の一般の一般の一般の一般の一般の一般の一般の一般の一般の一般の一般の一	は、一般の一般の一般の一般の一般の一般の一般の一般の一般の一般の一般の一般の一般の一	TO SHAPER STATE OF THE PARTY OF		000	Y	CONTRACTOR OF THE PROPERTY OF	(10)	FORM 31	
O		0	0	0	0	O	0	0	0			ار در این میروند میراند و در		1 (4										~~~			
6	8	2	9	8		3	2		0		`}* }****			14 15				11	المراز المراز			198	9			The same	
O	10	O	O	O		T. C	٦ <u>/</u> ۲	C)	70				3/	C		O		Ų		Y			\mathbf{O}_{i}			
1 3	*	3	2	*****	0	N	IA'	H	8	aw		HW.	1/33	M.B.	H		OK		OD		AB	na'		10		-	

•

Exhibit 5.5

**[FORM III-A]

Original

U. P. No
[See Rule 12-A of U.P. Sales Tax Rules, 1948].
(Certificate in respect of goods liable
to tax at the point of sale to the con-
sumer to be given by the registered
dealer purchasing the goods for sale in
the same condition).
Signature of issuing office
Date from which it is effective
I Proprietor/Partner/ Karta of Hindu Undivided Family/ Director/Person duly authorised under Rule 77-A by M/s
2. I further certify that our said firm has purchased for sain in the same condition
Signature
*Proprietor Partner Karta Director Person duly authorised

Strike off whichever is not applicable.

Exhibit 5.6

FORM III-B

[See sub-rule (1) of Rule 25-B of the U. P. Sales Tax Rules, 1948]

To be given by the purchasing dealer holding a certificate of recognition to the selling dealer who may claim exemptio from tax or the concessional rate of tax, as the case may be, under sub-section (1) of Section 4-B of the U. P. Sales Tax Act.

Original

Office of issue
Date of issue
Name of purchasing dealer to who
issued alongwith his recognition certif
cate No
Date from which recognition certificate
🤄 valid
Seal of Issuing Authority
To
(Seller)
Certified that the goods specific below ordered for in my/our pureba-
below ordered for in my/our pureba- order Nodatedpus chased from you as per bill/cash mem
chased from you as per bill/cosh more
Nodated supplied under challan/invoice No
dated are for use as raw materia
in the manufacture of goods notified under notification Nodated
and that the said manufactured good
would be sold in the manner contemp
lated in sub-section (2) of Section 4-B.
Certified that I hold the recognition
certificate No. issued to me/us by
the Sales Tax Officer Circle No
dated and which is effective
from Certified that I/we carry on
business at (full address) on cor the
name and style of
Details of goods purchased
Name Quantity/Weight Value As.
Date & Signature and Status
Place of the person signing the ceri-
ficate
Note. To be furnished to the Sales Tax Officer).

vii. Misuse of the Provision of Section-2 of the CST Act: Another important source of evasion in Uttar Pradesh relates to misuse of the provisions of Section 6(2) of the Central Sales Tax Act. Under this section, the subsequent sale made by the transfer of documents of title when the goods are in transit is exempt if the selling dealer (called 'B') obtains Form-E-1 (Exhibit 5.7) from the first selling dealer (called 'A') and Form-C (Exhibit 5.8) from the purchasing dealer (called 'C'). This Section, in corroboration with Rule 6 of the CST Act, enables the dealer to purchase goods under the CST law and sell to a dealer in another State without importing them into the State. What actually happens is that 'B' sells the goods after taking delivery of the goods and the transaction is liable to tax under the UP Sales Tax Act but by obtaining and furnishing the aforesaid Forms, 'B' is able to show it as a sale under Section 6(2) of the CST Act and claims exemption on his sale. The dealer 'C', on his part, does not sell these goods and generally shows it as used in manufacturing or packing of the goods with the result that the sale of the commodity which was actually taxable goes tax-free.

Thus, many of the dealers are evading tax by falsely representing that no delivery has taken place before the completion of the final sale. As a matter of fact, in most cases, the intermediary dealer to whom the first inter-State sale is made takes the delivery and then he sends goods to the ultimate purchaser. Usually it is found that the endorsement of RR and GR is also not proper. Thus, the very purpose of endorsement of RR/GR is forfeited and this amounts to taking delivery under first RR/GR. Usually, the delivery is taken by the first purchaser who further sells these goods. However, the dealer by false representation claims the transaction to be covered under Section 6 (2).

It is also found in many cases that the second and the subsequent sale has been made to unregistered dealers and then the claim has been made for exemption under Section 6(2). This is improper. Section 6(2) requires that all the concerned parties should be registered dealers under the CST Act. These parties must produce Form-C, the only exception being the Government department. Hence, any sale made to an unregistered dealer (other than Government department) is not valid for exemption under Section 6(2).

viii. Misuse of the Provisions of Section 4 of the UP Sales Tax Act: An important feature of the U.P Sales Tax Act enabling the dealers to evade tax relates to Section-4 of the Act. Under this section exemption is granted to a large number of goods and

^{8.} If there is a subsequent sale, Form E-II is issued (Exhibit 5.9) by the first or subsequent transferor.

FORM E-I

S. T. 76

Original

THE CENTRAL SALES TAX (REGISTRATION AND TURNOVER) **RULES**, 1957

)()	S. T. 76
10	Origina
10000	THE CENTRAL SALES TAX (REGISTRATION AND TURNOVER) RULES, 1957
)0)0	Name of State-UTTAR PRADESH
10	FORM E-1
30	FORM L'I
90 90	
10 10 10	Serial no Nº 702280
747	
10 10 10	Certificate under sub-section (2) of section 6, Central Sales Tax Act [See rule 12(2)]
30	[Fo be issued (in duplicate) (i) by the selling dealer who first moved the
20000000	goods in the case of a sale falling under section 3 (a) or (ii) by the dealer who makes the first inter-State sale during the movement of the goods from one State to another in the case of a sale falling under section 3 (b).]
90	A. Name of the selling dealer
90	B. (i) Name of the purchasing dealer
00	(ii) Address (with State)
00	
6000	C. (i) Name of place and State in which movement commenced
00000000	(ii) Name of place and State to which the goods have been consigned by the signatory
00	D. (i) Infoice no. and date
00	(ii) Description, quantity and value of goods
000000	(iii) Number and date of the declaration Form "C" received from purchasing dealer with name of State of issue
000000	(iv) Number and date of the Railway Receipt, Trip Sheet of lorry, any other document of other means of transport
000000	I/We the selling dealer mentioned above do certify that I/we am/are registered under the Act and am/are holding registration certificate no datedin the State of
00000	I/we further certify that I/we will pay have paid tax under the Ait on the sale of the goods covered by documents whose particulars are given above, to the appropriate Sales Tax authority of the State of
00	Signature
00 00	
000000000000000000000000000000000000000	Status or relationship of the person (e.g., manager, partner, proprietor, director, other-in-charge of the Government business)
00	Dated Address
00	(with name of the State)
00	
0000000 000000000000000000000000000000	[Note-10 be furnished to the prescribed authority in accordace with the rules framed under section 13 (3) by the appropriate State Government].

Exhibit 5.8

FORM E-II

S.T. 77.

Original THE CINIRAL SALES TAX (RIGISTRATION AND TURNOVER) **RULES, 1957** Name of State—UTTAR PRADESH FORM E-II Serial no.02080 Certificate under sub-section (2) of section 6, Central Sales Tax Act [See rule 12(2)] [To be issued (in duplicate) by the first or subsequent transferer in the series of sales referred to in section 6(2)(a) or second or subsquent transferer in the series of sales referred to in section 6(2)(d). A. Name of the dealer effecting a sale by transfer of the documents of title to the goods. B. (i) Name of the purchasing dealer..... (ii) Address (with name of State)...... C. (i) Name of place and State in which movement commenced...... (ii) Name of place and State to which the goods have been consigned D (i) Invoice no. and date (ii) Description, quantity and value of goods..... (iii) Number and date of the declaration form "C" received from purchasing dealer with name of State of issue (iv) Number and date of the Railway Receipt Trip sheet of lorry for any other document of other means of transport..... TWe the selling dealer do certify that: (a) I am/We are registered under the Act and am are holding registration certificate no. dated in the State of....., (b) I. We having purchased the documents of title to the goods during their movement from one State to another referred to in item C above, against a certifica'e no..... in Form El E-II, have now effec'ed a subsequent sale during such movment by transferring the same in favour of the purchasing dealer whose address is given in the certificate: (c) the dealer from who I. We purchased the documents of title to the goods during the movement referred to in (b) above, has certified (i) that he has paid/will pay the tax or (ii) that the tax has been/will be paid by any of the preceding transerers of documents of title to the goods. Signature..... Status or relationship of the person (e.g. Place..... manager, partner, proprietor, director, Officer-in-charge of the Government business) Address (with name of the State)

Note— To be furnished to the prescribed authority in accordance with the rurles framedfunder section 13(3) by the appropriate State Government.

मूस प्रति Original

केन्द्रीय विक्रय कर THE CENTRAL SALES TAX (रजिस्ट्रीकरण और आवर्त) नियम,1957 (Registration & Turnover) Rules,1957 प्रक्रप 'ग' घोषणा का प्रकप (नियम 12 [1] देखिए)

FORI नारी करने वाले राज्य का नाम Name of issuing State नारी करने वाला कार्यालय Office of issue उस केता व्योहारी का नाम जिसे नारी किय Name of the purchasing deale बह तारीख जिससे रिक्ट्रीकरण विधि मान्य Date from which registration कम संख्या Serial No. 25M 187 सेवा में, To प्रमाणित किया जाता है कि Certifie ** संख्यांक विल / केश मेमो / चालान सं. ** ordered for in our purchase	जारी करने की तारीख Date of issue या जाए और रिजस्टर करने के प्रमाण पत्र की संख्या er to whom issued alongwith his Registration Certificate No. वारी करनेवा है is valid state of the s
आरी करने वाले राज्य का नाम Name of issuing State आरी करने वाला कार्यालय Office of issue उस केता ज्योहारी का नाम जिसे आरी किय Name of the purchasing deale वह तारीख जिससे रजिस्ट्रीकरण विभि मान्य Date from which registration कम संख्या Serial No. 25M 187 सेवा में, To प्रमाणित किया जाता है कि Certifie ** संख्यांक वित्त / कैश सेमो / पातान सं. ** ordered for in our purchase	उत्तर प्रदेश UTTAR PRADESH ———————————————————————————————————
Name of issuing State बारी करने वाला कार्यालय Office of issue उस केता ॰योहारी का नाम जिसे बारी किय Name of the purchasing deale वह तारीख बिससे रिबस्टीकरण विभि मान्य Date from which registration कम संख्या Serial No. 25M 187 सेवा में, To प्रमाणित किया बाता है कि Certifie ** संख्यां प्रमाणित किया बाता है कि Certifie ** संख्यां विस / केश मेमो / पातान सं. ** ordered for in our purchase	UTTAR PRADESH ———————————————————————————————————
श्री करने वाला कार्यालय Office of issue उस केता ॰योहारी का नाम जिसे जारी किय Name of the purchasing deale वह तारीख जिससे रजिस्ट्रीकरण विभि मान्य Date from which registration कम संख्या Serial No. 25M 187 सेवा में, To प्रमाणित किया जाता है कि Certifie वस्त / केश मेमो / पालान सं. **,ordered for in our purchase	जारी करने की तारीख Date of issue या जाए और रिजिस्टर करने के प्रमाण पत्र की संख्या er to whom issued alongwith his Registration Certificate No. या करने या करने वाधिकारी के seal of issuing authority and the seal of issuing authority and the seal of issuing authority and the seal of the se
Office of issue उस केता भीहारी का नाम जिसे जारी किय Name of the purchasing deale बह तारीख जिससे रिजस्ट्रीकरण विभि मान्य Date from which registration कम संख्या Serial No. 25M 187 सेवा में, To प्रमाणित किया जाता है कि Certifie ** संख्यांक बिल / केश मेमो / पालान सं. ** ordered for in our purchase	Date of issue या जाए और रजिस्टर करने के प्रमाण पत्र की संख्या er to whom issued alongwith his Registration Certificate No. बारी करनेवा is valid SEAL OF Issuing autho £ (S
उस केता न्योहारी का नाम निसे बारी किय Name of the purchasing deale वह तारीख जिससे रिजस्ट्रीकरण विभि मान्य Date from which registration कम संस्था Serial No. 25M 187 सेवा में, To प्रमाणित किया बाता है कि Certifie ** संस्थांक वित्त / कैश मेमो / पातान सं.	er to whom issued alongwith his Registration Certificate No. बारी करनेवा प्राधिकारी के is valid 218 + (1
Name of the purchasing deale बह तारीख जिससे रजिस्ट्रीकरण विभ मान्य Date from which registration कम संस्था Serial No. 25M 187 सेवा में, To प्रमाणित किया जाता है कि Certifie क्संस्यांक विल / केश मेमो / पालान सं. क्रिक्टांवर कर कर हैं।। (Certifie	er to whom issued alongwith his Registration Certificate No. बारी करनेवा प्राधिकारी के is valid 218 + (1
वह तारीख जिससे रजिस्ट्रीकरण विभि मान्य Date from which registration कम संस्था Serial No. 25M 187 सेवा में, To प्रमाणित किया जाता है कि Certifie ** संस्थांक विल / केश मेमो / पालान सं. ** ordered for in our purchase	হৈ নাই কৰিব is valid SEAL OF issuing author 218 + (1
वह तारीख जिससे रिजेन्द्रीकरण विधि मान्य Date from which registration कम संख्या Serial No. 25M 187 सेवा में, To प्रमाणित किया जाता है कि Certifie ** संख्यांक वित / कैश मेमो / पातान सं. ** ordered for in our purchas	is valid 218 + (1
Date from which registration कम संख्या Serial No. 25M 187 सेवा में, To प्रमाणित किया जाता है कि Certifie क्स संख्यांक कि / कैश मेमो / पालान सं.	218
क्रम संस्था Serial No. 25M 187 सेवा में, To प्रमाणित किया जाता है कि Certifie ** संस्थांक कित / केश मेमो / पालान सं. ** ordered for in our purchase	218
प्रमाणित किया जाता है कि Certifie ## संस्यांक कित / केश मेमो / पातान सं. ## ordered for in our purchase	£ (S
प्रमाणित किया जाता है कि Certifie ** संख्यांक कित / केश मेमो / चालान सं. ** ordered for in our purchase	. ()
प्रमाणित किया जला है कि Certifie ** संस्यांक वित / केश सेमो / पालान सं. ** ordered for in our purchase	
प्रमाणित किया जाता है कि Certifie ** संस्थांक कित / कैश मेमो / चातान सं. ** ordered for in our purchase	
श्रमाण्या क्या अता ह कि Certifie ** संस्यांक वित / कैश मेमो / पातान सं. ** ordered for in our purchase	ed that the goods तारीख
बित / कैश मेमो / पातान सं. **.ordered for in our purchase	साराच्या पाल इत्यार यात्र आपक्र होता साम
बिस / कैश मेमो / पासान सं. ***********************************	
**, ordered for in our purchas	तारीख के अन्तर्गत आर्युत्ति किया गया व
cupplied as not Bill (Cost	e order Nodt.
supplied as see Bill / Cash -	
supplied as per bill/ Cash me	emo / Challan Nodtdt
as stated below*	
नीचे कथित बिन / कैश मेमो / यालान सं	ı. तारीख के अनुसर आपसे कप किया <i>।</i>
=	
purchased from you as per Bi	ill / Cash Memo / Challan Nodtdt.
as stated below*	
संख्यांक	ं तारीखबाले आपके बालान के अभीन प्रदत्त माल,
P. J J	
supplied under your challan N	łodt,
are for	पुनर्विक्य ** resale
वित्र	त्य के तिए मात के बनाने / प्रसंस्करण ✓
us	e in manufacture/processing of goods for sale
खन	न में उपयोग use in mining
	के के उत्पादन / क्लिप्न में उपयोग
।।९४	e in generation/distribution of power
	स्यं/पुनर्जिज्ञय के लिए गाल के पैक करने के लिए है. cking of goods for sale/resale
-	
और केन्द्रीय विकास कर अभिनियम, 1956	8 के अर्थान जारी किए गए मेरे/हमारे रजिस्टर करने के प्रमाण पत्र की संस्ट्या
तारीख के अन्तर्ग	ति आता है।
and are covered by my/our r	registration certificate No dt it
under the Central Sales Tax A	
++यह और प्रभाणित किया अला है कि	में / इसराज्य में, जिसमें इस प्ररूप के अन्तर्गत आने वासे गास
	भारा 7 के अभीन रजिस्ट्रीकृत नहीं हूं/हैं।
•• it is further certified that 17	'We am/are not registered under section 7 of the said Act in the S
of	in which the goods covered by this Form are / will be delivered.
केता न्यौहारी का पूरा नाम और पता	
Name and address of the pure	chasing dealer in full
	तारीच Date
The above statements are true to	eld के अनुसार सत्त्व है। to the best of my knowledge and belief (इसाक्षर)(Signature)
The above statements are true to	to the dest of my knowledge and belief (\$4144) (Signature)
्यापणा पर हत्यादार करन वाल ज्याका व	NI TIM I
[Name of the person signing the	
[व्यवहारी के संबंध में घोषणा पर हस्ताक्षर	करन बाम क्यांक का शिक्षत j
I STATUS OF THE DECKON SIMPLIFY	करने वाने व्यक्ति की देखियत] the declaration in relation to the dealer]
Carrier of the beloof signify t	Particulars of Bill / Cash Memo / Challan
 # बिल / केश मेमो / चालान की विशिष्टियाँ # 	
 श्रील / केश मेमो / चालान की विशिष्टियों क तारीख संख्या 	(94
 # विल / केश मेमो / चालान की विशिष्टियाँ = 	্ৰেন্স Amount
 श्रेल / केश मेमो / चालान की विशिष्टियों क तारीख	Amount
	Amount
# विल / केरा मेमो / यालान की विशिक्षियों # तारीख	Amount In a Name and address of the seller with name of the State strike out whichever is not applicable
 विल / केश मेमो / यालान की विशिक्षिण कारीख संख्या Date Нविकता का नाम और पता तथा राज्य का नाम औ काग्र नहीं है उसे काढ दीजिए ** S (टिप्पण : समुक्ति राज्य सरकार हता धार 	Amount

institutions, whose sales and purchases are exempt from the tax. Accordingly, tax evaders take recourse to this section and show their turnover as exempt under this clause.

Section 4-A provides for exemption from tax for certain goods (for a specified period) manufactured by a new (or diversification of the existing) unit. According to this clause the exemption ceases after a specified period. But the Study Team came to know that these units close down their operations after the expiry of the "specified-period" and crop-up again under a different name, even when they continue to use the old plant and machinery. It is also learnt that these units show the turnover of other units as their own in order to claim tax exemption. Thus, the concession under "new units" is misused by many industries.

Also, under Section 4-B the manufacturer is entitled to purchase raw materials free of tax. The exemption from tax is available only for the notified goods and under specified conditions. The manufacturer is required to issue a declaration on Form-III-B to the dealer selling goods to the manufacturer. However, these Forms have been misused. The Reports of the Comptroller and Auditor General of India have also pointed out evasion through the misuse of such Forms. In Haldwani, a dealer manufacturing hume pipe, spun pipe and water storage tank purchased iron wires on the strength of such declaration Forms.⁹ In Sultanpur, on various dates between February 29 to November 17, 1980 the dealer misused Forms-III-A. He made tax-free purchases against these Forms and the Department could not find the whereabouts of the dealer resulting in a loss of revenue of Rs.2 lakh.¹⁰ In Shikohabad, a dealer holding a recognition certificate for the manufacture of glassware, made tax-free purchases of firebricks for Rs.3.83 lakh. This was done on the strength of declaration Form-III-B. As firebricks are not raw materials for the manufacture of glassware the dealer was not entitled to make tax-free purchases.¹¹ Similarly, in Agra, a dealer holding a recognition certificate for the manufacture of leather board, made tax-free purchases of chemicals. In Kanpur, a dealer holding a recognition certificate for the manufacture of hand and animal driven agricultural implements made tax free purchases of iron and steel and in Lucknow, a dealer of dyes and colours purchased colours and after processing and

^{9.} Government of Uttar Pradesh, Report of the Comptroller and Auditor General of India, (Revenue Receipt), for the year 1985-86, Lucknow, p.32.

^{10.} Ibid, Pp.85-88.

^{11.} Ibid, p.89.

repacking sold them as tax-paid goods. Various instances of this nature have been narrated in the Report of the Comptroller and Auditor General of India, for the year 1986-87 as well.

Evasion through Unrecorded Transactions

This category includes evasion through suppression or non-recording of turnover. To suppress the turnover, the dealer has to do the same with the inputs or purchases. Normally, this is done through manipulation of the stock register. This category of evasion is attempted through various methods described below:

i. Suppression through MST holders: One of the methods of suppression of sales is to import goods personally from outside Uttar Pradesh by periodically visiting the neighbouring States (mostly Delhi) and bringing goods along with other domestic luggage. In fact, a new class of middlemen consisting of unemployed youths has come up over the years. These persons largely operate from towns situated within a distance of say about 250 km from Delhi. They hold Monthly Season Tickets (MST), which makes commuting quite cheap.

The modus operandi of the MST holders is to contact various local dealers to determine their demand. Accordingly, they purchase the requisite goods from Delhi and carry the same to the towns where the local dealers pay them the full price plus an additional commission. Most of the goods brought from Delhi are portable ones (viz., electronic goods, select kirana items and goods of general merchandise).

Evasion through MST holders has become a regular source of income for the unemployed youths and a convenient method of tax evasion for the local dealers. For the Departmental officers, it is practically impossible to check these MST holders who generally move in a crowd. Sporadic checks made by the Mobile Squads, at some places, have resulted in violent retaliation by the commuters and their supporters. The impression of the Departmental personnel is that this kind of suppression causes evasion to the extent of 10 per cent of the potential tax.

^{12.} Such towns include Ghaziabad, Meerut, Mathura, Agra, Moradabad, Bareilly, Kanpur, Lucknow and Varanasi.

^{13.} The additional sum depends upon the type of commodity and the amount of UP Sales Tax involved.

ii. Transportation through railways: The second method of suppression of sales is to import goods from outside Uttar Pradesh through the railways. The present procedure is that the dealer on getting an advice or railway receipt from his consignor should submit copies of Form-31 to the Sales Tax Officer to obtain an acknowledgment on a copy before taking the delivery of the goods from the railways. However, in practice the importing dealers do not follow this procedure. The railway personnel do not cooperate with the sales tax department and deliver the goods without bothering to take an official acknowledgment by the sales tax office. Hence, the dealers take delivery of goods without informing the sales tax department.

.

Also, city booking agencies of railways pose a major problem for the tax department. These agencies in most of the cities are opened in thickly populated and narrow lanes. As the transportation of goods from the railway station to the city booking agency is treated as on "rails", the Department does not have any access to the goods. On delivery from the city booking agencies, the place being too narrow and populous, the traders do not allow the Department to work smoothly for any proper check. Hence, this method of getting delivery through railways is an important modus operandi of evasion.

iii. Non-recording of goods: Yet another important source of evasion is non-recording of the movement of goods through the roadways. Various devices are adopted. First, the transporters take diverse routes to avoid the checkposts altogether. Secondly, the transporters do pass through the checkposts but misdeclare the goods carried by them. As the *modus operandi* of evasion under this source is primarily based on the prescribed Forms, we have discussed this method in greater details under 'misuse of Forms' analysed in an earlier section of this chapter.

Also, dealers in goods liable to first-point purchase tax (like foodgrains, oilseeds, deshi ghee and gur) make purchases from villages either directly from cultivators or through the local village traders but do not show the purchases and sales in their regular accounts books.

Small manufacturers having an annual turnover between Rs. 2 and 3 lakh also come in this category as they do not show their actual turnover in books and pay either no tax or much less than what is payable under the law.

Conclusion

The modus operandi of evasion comprises evasion on recorded transactions and on unrecorded transactions. The former category includes evasion through false claims. Such evasion in recorded transactions is practised mainly through the manipulation of accounts, misuse of forms and through false claims. The Reports of the Comptroller and Auditor General of India have time and again pointed out evasion through such methods. The latter category includes transactions that are concealed and not recorded in the books of accounts. Evasion through unrecorded transactions is normally practised by manipulation of the stock register. Three methods are generally adopted for this. First, there is the method of importing goods through commuting dealers. Secondly, the goods do not get recorded when imported through the railways. Thirdly, the goods transported through the roadways avoid checkposts. And fourthly, the transporters give false declarations at the checkposts. Also, misuse of forms is resorted to. As these sources of evasion have intimate links with the flow of goods, before presenting reforms in the system to curb these measures in the next chapter, we present in an annexure to this chapter (Annexure-A.5.1) a schematic flow of a few select commodities.

Commodity Flows Survey

The analysis presented in the text of the chapter shows that the evasion of sales tax has a variety of *modus operandi*. It differs from one commodity to another, generally on the basis of sources of production or supply. A commodity that marks fixity in its flow from origin and records constancy in its movement from wholesale to retail, has relatively low quantum of evasion. On the contrary, a commodity which follows flexibility in its pattern of trade is more susceptible to changes due to a particular structure of tax and hence yields to larger evasion of tax. To illustrate this problem and to recommend possible reforms in the administrative system of the tax, in this Annexure we present a schematic flow of a few select commodities, marketing channels which have been identified in consultation with the sales tax department. The commodities selected for the purpose are foodgrains, oilseeds, khandsari, auto-parts, and medicines. In selecting these commodities we have given due emphasis to agricultural as well as non-agricultural sectors.

Foodgrains

Uttar Pradesh is a major foodgrains producing State. Both in terms of quantum of output and in terms of sales tax yield, ¹⁴ its contribution is significant. Over the years, the State has witnessed substantial growth in this sector, especially during the post high yielding variety-era. Hence it produces substantial marketable surplus ¹⁵ in cereals, as well as in pulses. In this annexure, we however, examine the flow of aggregate foodgrains and take them separately when necessary.

In general, the studies available on the subject, ¹⁶ reveal that approximately 60 per cent of the gross produce of foodgrains is marketable surplus. However, there are

^{14.} The revenue from foodgrains has increased from Rs.8 crores in 1973-74 to Rs.88 crore in 1990-91 resulting in an annual growth rate of 12.17 per cent per annum.

^{15.} Marketable surplus is defined as M=Y-I; where M is the marketable surplus, Y is output and I represents varying requirements [such as wages (w), seeds, feed and wastage(s), quantum of produce as rent (r) and producer's consumption (c)]. Thus M = Y - (C+W+S+r).

^{16.} See Mishra, G.P. Fahimuddin, and B.K. Bajpai, Estimation of Marketable Surplus of Foodgrains in Uttar Pradesh, Giri Institute of Development Studies, Lucknow.

significant regional variations. Whereas the Western Region produces surplus of the order of 66 per cent, the other regions show a declining proportion of output as surplus. In descending order, the surplus of various regions varies from 65 per cent in Bundelkhand to 57 per cent in Hill Region.¹⁷ It is important to note that over the years the marketable surplus of total foodgrains has increased but there is a considerable decline in its share in pulses.

Of the five regions of the State, the Western region has the highest (75 per cent) marketable surplus in the marginal and small land holding groups. This is followed by Bundelkhand Region with 73 per cent marketable surplus in these groups of farmers. Since these groups do not have distress marketable surplus, it is economically meaningful that their surpluses have emerged significantly higher.

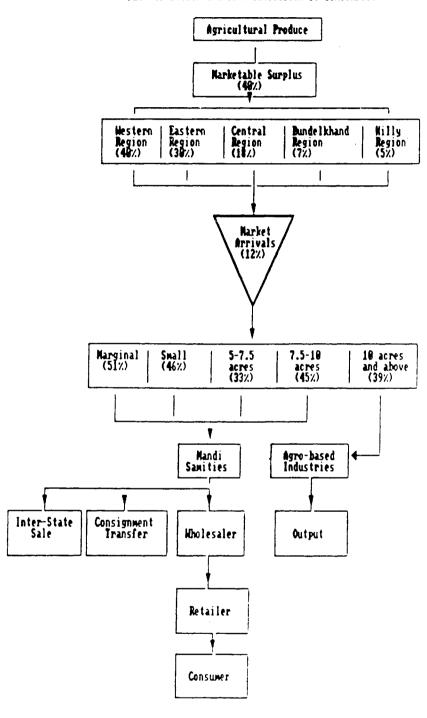
The schematic diagram of the flow of foodgrains from production to market arrivals, as given in Exhibit 5.1.A., shows that the marketable surplus does not really reflect the market arrivals. A part of it is hidden from the marketing channels. Hence, the market arrivals as a proportion of output, as reported by the *Intelligence Wing of the Directorate of Agriculture* are very low; it is 15 per cent of the output. This shows that the reported market arrivals are not a function of output, they depend upon various market forces.

An analysis of total market arrivals through different agencies shows that licensed traders of the *Mandi Samities* (Regulated Markets) account for 40 per cent of the total. The State sponsored procurement agencies, agro-based industries and village merchants or agent of the wholesalers account for 21, 24 and 15 per cent, respectively.

The Mandi Samities control the flow of trade and are supposed to check exploitation of producers from traders. With this objective in view, the State has approximately 300 such regulated markets. In these markets, the operating trading firms are wholesalers, commission agents and retailers. The structure of the market is such that the large dealers constitute about 25 per cent of the total but procure approximately 85 per cent of the foodgrains.

^{17.} The generation of higher marketable surplus in the Western Region is due to better performance of HYVs but in Bundelkhand Region this is owing to skewed distribution of land holdings and comparatively smaller size cultivations.

Exhibit 5.1A
FLOW OF FOODGRAINS FROM PRODUCTION TO CONSUMPTION



The analysis of flow of foodgrains suggests that from whom the traders purchase foodgrains and to whom they sell has an important bearing on the nature and the structure of regulated markets as also on the structure and the evasion of the tax. The experience shows that in the first place, they directly purchase grains from the producers at a low rate. Then, as sellers they realise profits through sale at high price. In most cases the traders purchase foodgrain from the producers, village traders, agents and others in the market. In some cases, agents also purchase from these producers and other sellers in the market. However, most of these purchases are not properly reported; there is considerable non-recording or under-reporting of the arrivals.

The modus operandi of sales is through commission agents. In the records of the dealers it is shown as a sale by the farmer, through the commission agent to an out of State dealer. Hence, these transactions do not attract purchase tax of the State. In addition, the Mandi Samities do not co-operate in revealing the correct market arrivals. Primarily, one gate-pass is used by the Samiti for various deliveries of outflow of foodgrains. That is, on one gate-pass of the Samiti not only one purchasing dealer takes delivery and transports the foodgrains to his own place but the same gate-pass is rotated many times. Thus, the outflow from the Samiti is kept artificially very low.

Once the foodgrains leave *Mandi Samities*, the flow is characterised by exports or distribution through wholesalers. The number of dealers at the next stage of distribution is very large. These traders are small dealers in medium grain *mandies*. They sale foodgrains to consumers.

Groundnuts

Groundnut (*Arachis* and *Hypogaea*) is one of the principal oilseeds and an important source for the extraction of edible oil. It is a tropical crop but cultivated in both tropical as well as sub-topical regions lying between 45°N and 35°S and even at altitudes up to 1000m, provided summers are long enough to permit the crop to reach maturity.

In Uttar Pradesh, this crop accounts for 3.6 per cent of the total area under groundnut and for 3 per cent of the total output in India. The share of UP in gross irrigated and total area under groundnut is approximately 0.02 per cent and 0.8 per cent, respectively. In general, groundnut is produced mainly in the districts of Badaun, Hardoi, Sitapur, Bareilly, Lakaimpur, Kheri, Moradabad, Shajapur, Unnao, and Farrukabad districts, accounting for 80 per cent of total area and output in the State. Also, it is grown only in *Kharif* season and almost entirely under rainfed conditions.

Estimates of growth rates during last some years indicate that the production has declined in UP. Whereas the total production of oilseeds in 1965-66 was 1,507 thousand tonnes the production declined to 1,170 thousand tonnes in 1988-89, showing a fall of 22.4 per cent. In fact, there is a greater decline (49.9 per cent) in the area cultivated for oilseeds during the same period.

There are three popular varieties of groundnut crop, viz., spread, semi-spread and bunch variety. Normally, the spread variety of plants are ready for harvesting after 115 to 120 days of sowing whereas the bunch type is a short-term crop fit for harvesting after 85 to 90 days of sowing.

The flow of groundnuts in the State, as shown in Exhibit 5.2A, encompasses three major activities, namely production at farm level, marketing of groundnut, and extraction of oil. The marketing system however involves marketing of groundnut with or without shell (that is kernel), and edible oil, oil cake, and de-oiled cake extracted from the kernel.

The marketing channels however vary from one place to another. In general there are six major marketing channels:¹⁸

I : through private commission agents in the regulated market.

II : through cooperative societies acting as commission agents in the regulated market.

III : farmers selling directly to cooperative oil mills.

IV: through village traders procuring directly from farmers in unregulated markets.

V : farmers selling directly to private oil mills

VI : farmers selling directly to decorticating units which sell to oil mills in other States.

^{18.} Ranade, C.G., K.H. Rao and D.C. Sah (1982), Groundnut Marketing: A Study of Cooperative and Private Trade Channels, Indian Institute of Management, Ahmedabad.

It is interesting to note that some of these channels have been functioning simultaneously in many of the villages. In many cases commission agents act as traders to engage in *benami* transactions. Both traders and private oil mill owners provide production credit in order to seek an assurance for procuring groundnut.

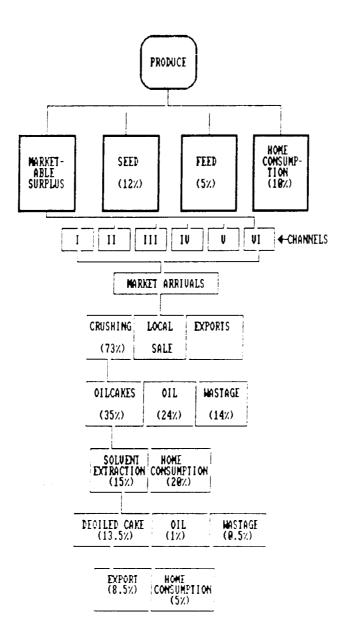
In some cases, the small growers, who cannot afford either the transport charges or the storage charges to dispose of their produce to village-merchant-cum-commission-agents accept the low price quoted by itinerant traders. They are virtually seized with the problems of rural indebtedness and accept advance money in order to incur expenses for the agricultural operations before harvest. At the time of the harvest the local traders who act as commission agent collect the produce from the field of the farmers, at the price favourable to them.

Another system of marketing groundnuts is from those growers who contact the mill-owners or wholesalers and sell their produce directly to them. The margin of profit in such transactions is high because it is not eroded by the market charges and by the profit of the middlemen. This type is prevalent only in certain areas where the big growers of groundnut notify the auction dates directly to mill-owners or wholesalers and arrange for sale of produce in bulk at their premises at a favourable price.

Marketing operations are conducted by the commission agents at most of the marketing centres. Growers take their produce to the agents. Dealers or traders approach the agents for sale of their produce. Buying and selling take place in front of the office of the commission agents. Traders are given chits and they mark the prices for the lots. Agents collect the marked chits. The highest bid is announced and if this is acceptable to the farmer, commission agents make payments to the grower and later collect from the buyers or dealers.

The sale of groundnut through commission agents is prevalent in unregulated markets. In some parts of the State, growers directly approach the dealers/mill-owners and dispose of their produce. Mill-owners give crop loan to groundnut growers; in return, they accept groundnut (pods) from the farmers. In such trade practices, unlike the case with the regulated markets, growers do not get a fair price. The small agriculturists sell their produce in the village to the creditor who is a village sahukar; more often than not, the price received by the grower is lower than the market price.

Exhibit 5.2A
FLOW OF GROUNDMUTS



The owners of decorticating units in many places discharge three functions: As wholesalers, the commission agents and the processors. The major hurdle for the small growers, as the Study Team noticed, is their financial indebtedness which does not permit them to bring their produce for sale to other dealers at the fair market price.

Khandsari

Khandsari is a kind of sugar in the manufacture of which neither a vacuum pan nor a vacuum evaporator is employed. The process of its manufacture involves crushing of sugarcane in animal or power driven crushers. The juice is collected in pans or tanks. The juice clarified with the aid of herb (and also with the use of solution of sujji khar) is boiled in a series of 4-5 pans one after the other called Bel to obtain the desired concentration. The hot thick syrup is stocked in earthenwares charas or jars, barrels or tanks known as crystallizers. Natural cooling helps to form crystals or dana in the thick syrup which is known as Rab or massecuite which is purged in the centrifugals to obtain khandsari.

The molasses coming out of the centrifugals are collected and either converted into *Radda Gur* or reboiled after treatment with lime water to yield *Galawat*. On purging this we get second process khandsari. A third process khandsari can be obtained from the molasses of the second process *Salawat*.

Khandsari is produced with or without the aid of sulphitation plant. In sulphitation process, sulphur dioxide gas obtained by burning of sulphur is used to purify the sugarcane juice. This improves the quality of khandsari and also the percentage recovery from sugarcane. As regards production from different sizes of centrifugal, the estimates made available by the National Institute of Sugar, Kanpur, suggest that the production capacity of different sizes of centrifugal ranges between 16 quintals per day from the smallest size (9"x18") and 79 quintals per day from the large size (18"x30") centrifugal (Table 1). However from the field studies it is observed that practically all non-sulphitation plants are small sized centrifugals. Hence, the output is constrained by technological restrictions. The production depends upon the efficiency of centrifugal coupled with that of its operators. It is possible to increase the production by varying the RPM (revolution per minute) of the machine. The production in the sulphitation plant is qualitatively better and quantitatively larger. Also, in the sulphitation plant alone it is possible to obtain a second process khandsari but the per day output ranges between 20 quintals in the non-sulphitation plant and 35-40 quintals in sulphitation plants (Table 2).

Production and consumption of khandsari (including gur) occupies an important place. Nearly two-thirds of the total output of sugarcane is utilised for its production. The manufacture of gur and khandsari is undertaken in almost all the sugarcane producing States. The khandsari industry is, however, mainly located in Uttar Pradesh, though lately, it has also spread to Punjab, Gujarat, Karnataka and Andhra Pradesh.

The trend in production of khandsari during the last few years, as given in Table 3, indicates fluctuation. The output varies between 22 lakh and 50 lakh during 1976-77 and 1983-84. Here it is important to note that the estimates of khandsari production are derived ones. The data on cane production are based on crop-cutting experiments in the States. But the estimates of utilisation of cane for seed, feed and chewing purposes are based on the field studies. Of the total estimated output of cane after deducting the conventional percentage for these items, and after taking into account the actual amount of cane crushed by the sugar industry the rest is assumed to be utilised for *gur* and khandsari. Further, between *gur* and khandsari, no authentic break-up is available. ¹⁹

Although the khandsari industry is partly in decentralised sector (located in semi-urban and rural areas), the fact remains that the units employing sulphitation plant and the units working with the aid of power are surely not very small. As indicated in Table 1, even the smallest centrifugal of 9"x18" could produce approximately 5000 qtls. a year, even after taking account of problems of exigencies. Approximately twice this amount could be produced from sulphitation plant (Table 3).

Khandsari is primarily marketed directly by the manufacturing units. However, it is also marketed through mandi samities (as analysed in the marketing system of foodgrains). The first purchaser may be either a UP dealer or an agent of ex-UP principal dealer. As most of these units are small dealers, sales tax on khandsari is charged from dealers purchasing khandsari. However, the State has a compounding scheme for payment of tax and most of them have opted for this scheme.

^{19.} The data are available mainly from the Report of the Sugar Industry Enquiry Commission, 1974, Government of India, New Delhi, 1975, Vol.II, pp.991-992.

^{20.} Weekly production is used to estimate annual output with the assumption that production carries on during four weeks in a month and during 11 months in a year. Similar method is used to estimate the output in this study.

Table 1

Production Capacity of Different Sizes of Centrifugals:
The Cycles of Operation of Centrifugals and
the Amount of Rab

Size of centrifugal	Sugar production per week	Time Cycle per charge		Time Cycle per charge		Sugar production per week	
	(in quin- tals)	Ist Rab (Min- utes)	IInd Rab (Min- utes)	Ist Rab quin- tals	IInd Rab quin- tals	Ist sugar quin- tals	IInd sugar quin- tals
9"x18" (22.9x45.7cms)	113.20 (16.17 per day)	7.5	15	0.20	0.16	98.56	24.64
12"x24" (30.5x61cms)	246.40 (35.20 per day)	7.5	15	0.40	0.32	197.12	49.28
18"x30" (45.7x6.2cms)	554.40 (79.20 per day)	7.5	15	0.90	0.72	443.52	110.88

Source: National Institute of Sugar, Kanpur.

Table 2

Normal Production in Khandsari Units Per Day

(Qunitals)

Size of centrifugal (cm)	First process	Second process	Third process						
Non-Sulphitation Plant									
22.9x45.7 (9"x18")	20	-	-						
30.5x61.0 (12"x24")	Upto 35	-	-						
	Sulphitatio	n Plant							
22.9x45.7 (9"x18")	35-40	10	3-4						
30.5x61.0 (12"x24")	55-60	15-20	6-7						

Source: Collectorate of Central Excise & Customs.

Table 3

Trends in Output of Khandsari

(Qtl.'000)

Year	Gur & khand- sari	Khand- sari
1976-77	88410	5045
1977-78	90880	4530
1978-79	75960	2314
1979-80	75480	2238 #
1980-81	80400	2162
1981-82	85520	4320
1982-83	86650	4186
1983-84	95410	2271
1984-85	91050	3751 @
1985-86	83440	3439 @
1986-87	79310	3268 @

Notes:

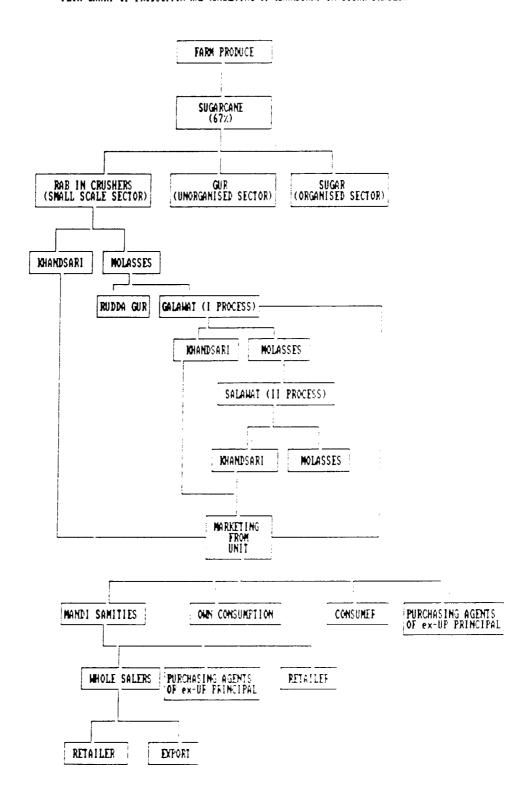
- @ Estimated on the basis of average of proportions of Khandsari to "Gur and Khandsari" for the period of 1976-77 to 1983-84.
- # Figure is taken as an average of 1978-79 and 1980-81.

Sources:

- 1. For col. 2, *Indian Sugar Year Book*, 1987-88, Vol.I.
- 2. For col. 3 from years 1976-77 to 1983-84, Tax Research Unit, Central Excise and Customs Department.

Exhibit 5.3A

FLOW CHART OF PRODUCTION AND MARKETING OF KHANDSAR! IN UTTAR PRADESH



Automobile Parts

Auto-parts are a group of commodities covering around 2000 items. There are "43 fast-moving automobile parts" which are demanded frequently by the consumers for the maintenance of vehicles or manufacturing of vehicles and account for approximately 85 per cent of the total demand (Table 4).

The production of auto-parts is both in large-scale and in the small scale sector or tiny units. The production of these parts is concentrated around the metropolitan cities such as Madras, Bangalore, and Hyderabad. Bombay along with its suburbs and neighbouring towns such as Pune, Nasik and Kolhapur dominates the production of auto-spares, with a share of about 34 per cent of the capacity. Next comes the Madras-Coimbatore complex with a share of 30 per cent of the capacity. Thus, two-thirds of the capacity is concentrated in these two industrial complexes.

The centralised production of these parts has a direct bearing on the marketing pattern. Auto-spares from the organised or large-scale sector are part of a well organised marketing system. The trade channels are well-identified. Most of the big dealers have modern marketing management systems comprising a team of sales representatives who tour different States for soliciting orders. As shown in Exhibit-A.5.4, the product is marketed through zonal distributors or stockists appointed by the manufacturers, who, in turn, distribute the products through the wholesalers and other registered dealers. The wholesalers themselves collect orders and send the indent to the manufacturers. Thereafter, manufacturers despatch auto-parts according to the orders to consignees. Payment is mode against railway receipts (RR) through the bank by their respective head offices. The retailers sell from their counters.

The marketing and distribution system for the products of the small-scale industry is relatively unorganised and the channels are not easily traceable. The small-scale manufacturers normally operate through registered as well as unregistered dealers. These dealers are located in the major towns in the State. But the main stockists or zonal distributors operate from Delhi. Hence major proportion of supply comes from Delhi. Rest of them may be from Bombay, Calcutta or Madras.

Prices of auto-parts are normally fixed by manufacturers or the agents appointed by them. The prices fixed by the manufacturers include excise duty but excluding sales taxes and other local taxes.

Table 4

List of Fast-Moving Items of Automobile Parts

A. Engine parts:

- 1. Pistons
- 2. Piston rings
- 3. Inlet and exhaust fans
- 4. Crank shafts
- 5. Cylinder heads
- 6. Carburetors
- 7. Fuel pumps (D) M/Cylinders
- 8. Fuel pumps (D) S/Cylinders
- 9. Fuel pump nozzle holders
- 10. Fuel pump nozzle
- 11. Fuel pump elements
- 12. Fuel pump delivery valves
- 13. Fly wheel ring gears
- 14. Radiators

B. Electrical parts:

- 15. Thinwall bearings
- 16. Starter motors
- 17. Generators
- 18. Voltage regulators
- 19. Spark plugs
- 20. Fly wheel magnets

C. Driver transmission and steering parts:

- 21. Clutch assembly
- 22. Clutch plates
- 23. Steering gears
- 24. Tie-rod ends
- 25. Gears
- 26. U J Gross
- 27. Crown wheel pistons
- 28. Rear axle shafts
- 29. Wheels (rims)
- 30. Scooter wheels (rims)
- 31. Propeller shafts

D. Suspension and braking parts:

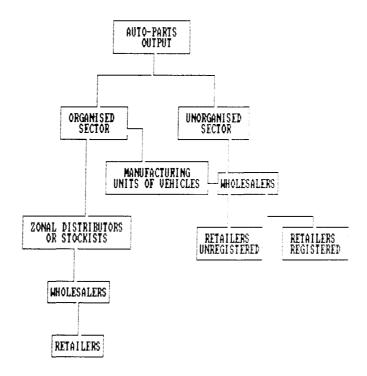
- 32. Leaf springs
- 33. Shock absorbers
- 34. Brake assembly hydraulic
- 35. Air-brakes
- 36. Master cylinders
- 37. Wheel cylinders
- 38. Brake linings
- 39. Clutch facings

Table 4 (Cont'd)

- E. Equipments:
 40. Head lights
 41. Wiper motor
 42. Speedometers
 43. Panel instruments

Source: All India Automobile and Ancillary Industries Association, Automotive Industries in India: Facts and Figures, Bombay.

Exhibit 5.4A
MARKETING CHANNELS OF AUTOMOBILE SPARE PARIS



The supply of auto-parts also includes supply of spurious auto-parts, which are increasing day by day. Most of these parts comprising gears, clutch plates, filters, plugs and switches are marketed by the usual suppliers. Sale of these parts affects considerably the wholesale trade in genuine parts.

Since there is no proper recording of all these parts, most of the items are sold without proper documentation. Hence, the tax on this item is paid by the large auto-companies only.

Medicines and Pharmaceutical Products

Uttar Pradesh has significant share in the total production of medicines and pharmaceutical products. In terms of output, this is the second most important industry in the State. Over the years the industry has achieved a phenominal growth resulting in accelerated output, a decline in its imports and an increase in the exports. Import is approximately 6 per cent of the total production but exports are of the order of 10 to 15 per cent of the production.

The industry produces three main products. These are (i) bulk drugs which include selling of active ingredients in large quantities for further processing; (ii) proprietory or patent medicines which are meant for sale to the general public; and (iii) ethical products which have restricted advertisement (meant for medical professionals only), are relatively shortlived and need considerable research content.

The flow of these products depends upon the marketing practices of the firms manufacturing medicines. The large pharmaceutical companies follow the strategy of product differentiation which takes a variety of forms. These are (i) combination of existing drugs, (ii) use of similar names for different drugs, and (iii) following different names for similar drugs.

In addition, there are some special features of the pharmaceutical industry that are important to be considered. First, medicines and other ingredients are highly patented. Secondly, the demand for medicines is not significantly affected by prices; there are other variables that could be extremely relevant. In fact, the demand of the products is linked to disease conditions. Finally, the success of individual companies or brand names stems from innovations or success in introducing new drugs.

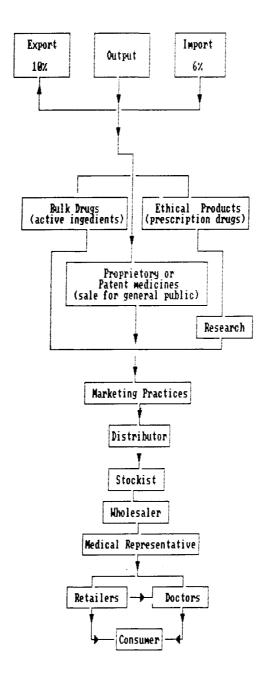
The industry has three main sectors. These are (a) large scale industries in public sector, (b) large industries in private sector and (c) small-scale sector. In addition, there exists a fairly strong group of multinationals. These foreign firms account for 70 per cent of the market share. Public sector covers only 7 per cent of the total marketed production. There are about 6000 units in the small-scale sector.

In view of the monopolistic market conditions from the multinationals, there is intense competition in the pharmaceutical market. The exact nature of competition differs from one therapeutic market to another ranging from product competition to promotional competition to price competition or combination thereof. In general, the existence of product differentiation supported by heavy promotional expenditures results in high price of the medicines. The overall price trend depends upon the type of product sold which have at least four forms: (a) finished drugs ready for use, (b) bulk drugs in final dosage form ready for packaging, (c) pharmaceutical chemicals for dosage formulations and (d) chemical intermediates required for chemical processing. Prices may vary markedly from one category to the other depending upon value added.

The flow of goods from the manufacturer to the consumer, as shown in Exhibit 5.4A, is affected through a variety of channels. First, there is a distribution for a zone (viz. north, south, east and west zones). For each company the distributor is responsible for sale, supply and promotion within the State. Secondly, there is a stockist who controls a particular regional area within the zone. Thirdly, the link between the retailers, doctors and distributors is through the medical representatives. In addition, sales representatives distribute free samples as well as related literature. Also, pharmaceutical firms sponsor medical seminars and present gifts to medical professionals. Over a period of time the tendency has grown to provide commission to doctors as well as to retailers. Hence, the prescription of drugs by doctors is affected by these trends. Also, many of the stockists import goods within the State without payment of tax. For the local manufacturer, the goods are shown to have been sent on consignment out of U.P. Hence, the sales tax revenue from medicines, which has increased from 2.79 per cent of total sales tax revenue in 1973-74 to 4.52 in 1990-91, has shown fluctuations during the period. For example, the revenue was 4.11 per cent of the total tax in 1977-78 and 4.34 per cent in both 1984-85 and 1986-87. These fluctuations indicate that the flow of goods has to be carefully examined for determining the point of levy.

Exhibit 5.5A

MEDICINES AND PHARMACEUTICAL PRODUCTS



Chapter 6

ENFORCEMENT ORGANISATION AND ANTI-EVASION MEASURES

A suitable organisation is of utmost importance for both the functional and the institutional activities of the sales tax department. As all these activities are directly related to the success of tax collection as well as for combating its evasion, in this chapter we present the organisational set-up of the sales tax department of Uttar Pradesh with special reference to the enforcement organisation, which is one of the main terms of reference in the Study.

The Organisational Structure

The schematic diagram of organisation for sales tax administration, as presented in Exhibit 6.1, suggests that enforcement is one of the most important organs of the Department. Accordingly, it is given due attention, both at the headquarters and at the field levels.

The overall enforcement organisation is under the supervision of the Commissioner of Sales Tax, who is also in-charge of all other wings. Under the Commissioner, at the headquarters is an Additional Commissioner (Administration) who shares the responsibility of enforcement of the tax. In addition, there is one Assistant Commissioner (AC) who looks after both the checkposts and the mobile squads and another AC who is responsible for the special investigation branch (SIB). These ACs coordinate the work of all the regional organisations and help implementing the overall policy parameters prescribed by the Commissioner. In their endeavour, the ACs are assisted by the sales tax officers working under them. The Additional Commissioner (Administration) at the headquarters level and the Deputy Commissioners (SIB) from the regions help the Commissioner in framing the overall policy for the enforcement organisation.

At the regional level, the State is divided into 22 administrative regions and six SIB regions. These SIB regions overview the work of all the checkposts, mobile squads and SIB units falling under their jurisdiction. Each administrative region is headed by a Deputy Commissioner (Executive) and each SIB region is supervised by the Deputy Commissioners (SIB) (Exhibit 6.1). We present below the organisational and operational details of all the three wings.

Checkposts

1.

Drawing powers to set-up checkposts under Section 28(A) of the UP Sales Tax Act, 1948, the sales tax department has established these posts at the State borders to monitor the flow of goods into the State. The law requires that "any person (importer) who intends to bring, import, or otherwise receive into the State from any other place outside the State, any goods liable to tax, exceeding a prescribed quantity or value (Rs.1000), shall do so through a declaration." Such declaration is through Form-31 for a registered dealer and Form-32 for an unregistered dealer. These declarations are monitored through the checkposts.²

Evolution: To begin with, the Department established 15 checkposts on April 14, 1974.³ Over the years, as the transporters started using different routes, new checkposts came into existence. As shown in Table 6.1, the number of checkposts rose to 30 in 1980-81, and to 50 in 1990-91.

The location of these checkposts, as shown in Exhibit 6.2 and Annexure A.6.1, is decided on the basis of the entry routes at the border of the State. As Uttar Pradesh is surrounded by both national⁴ and international frontiers⁵, these checkposts have to monitor both inflow and outflow (in case of transit movement) of goods within and out of the country.

This is stipulated in Rule 83(4) and Rule 87 A of the U.P. Sales Tax Rule, 1948.

^{2.} Although a few mobile squads have been converted into checkposts at the important railway stations, the Departmental efforts at monitoring the flow of goods through railways proved futile owing to lack of cooperation from the railway administration. There are 7 such checkposts.

^{3.} These were established under notification No.ST-11-6510/ X-900(90)-73 dated 29.3.1974.

^{4.} The national frontiers comprise Himachal Pradesh, Haryana, Delhi, Madhya Pradesh, Rajasthan, and Bihar.

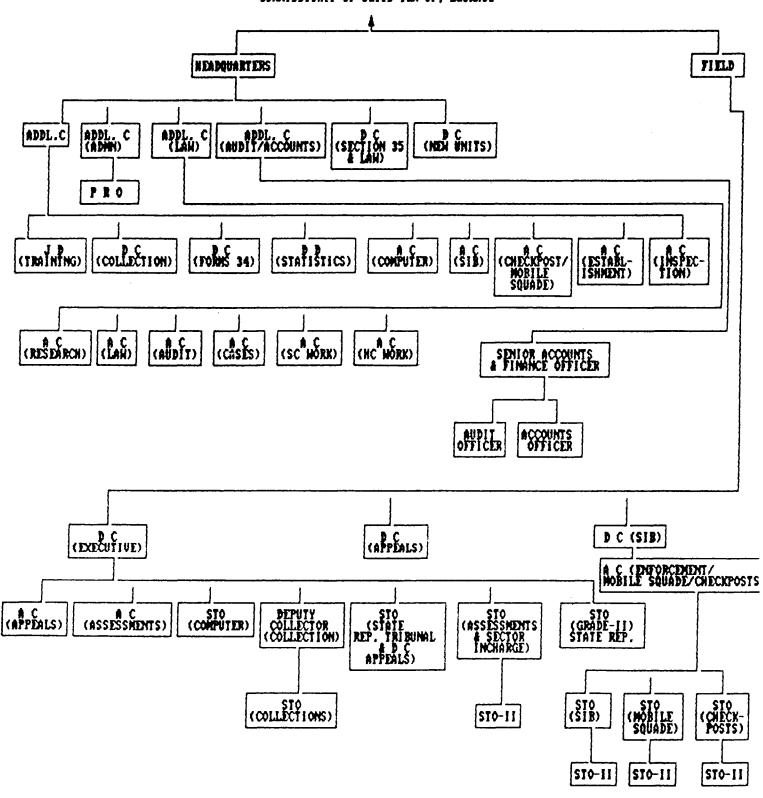
^{5.} The International border of Uttar Pradesh is with Nepal and China.

Exhibit 6.1

ORGANIZATION FOR SALES TAX ADMINISTRATION IN UTTAR PRADESH

(As on 1.6.1992)

Commissioner of Sales Tax 87, Lucknow



Director Relational Officer

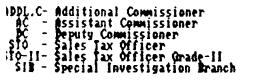


Table 6.1

Growth of Checkposts in Uttar Pradesh
(1974-75 to 1990-91)

Years	Number of checkposts
1974-75 1975-76 1976-77 1977-78 1978-79 1979-80 1980-81 1981-82 1982-83 1983-84 1984-85 1985-86 1986-87 1987-88	15 18 24 24 28 28 30 38 39 42 46 46 46
1988-89 1989-90 1990-91	49 49 50

Source: Office of the Commissioner of Sales Tax, UP, Lucknow.

Exhibit 6.2 SALES TAX CHECK-POSTS IN UTTAR PRADESH



On the basis of the flow of vehicles, these checkposts have been classified into four categories. Category 'A' comprises checkposts through which more than 1000 vehicles pass every day. There were two such checkposts in 1989-90. Category 'B' consists of checkposts through which 500 to 1000 vehicles pass per day. There are five such checkposts. Category 'C' and 'D' comprise checkposts that have 100 to 500 and less than 100 vehicles passing through per day, respectively. There were 19 checkposts in category 'C' and 24 in category 'D'.6

Some of the major checkposts have a few supporting checkposts which share the work of the main checkposts. For example, to support the Naubatpur checkpost, there are two checkposts. Also, some of the checkposts work as supplementary posts. For example, to supplement the work of Mohan Nagar checkpost, there are ten supplementary checkposts. Similarly, a few checkposts primarily work as preventive posts for checking the diversion of goods from the main routes. Such checkposts are on many major routes. Some of the unimportant routes do not have any checkposts. For example, there are no checkposts at the border districts of Jalaun, Chamoli, Pithoragarh, Gonda, and Sidharth Nagar. 10

^{6.} This classification for the checkposts is based on the definition given in notification No. ST-4-2370/X-88-121/87 dated 31.12.1988. However, the categorisation presented here has been done afresh on the basis of data received for the year 1989-90.

^{7.} Such supporting checkposts for Naubatpur are at Baghai village for non-coal goods and at Barauthi Kamraur village for cancellation of transit passes.

^{8.} Supplementary checkposts are independent checkposts but before the carrier enters into the State it has to get clearance from the main checkpost. For example, the main checkpost on U.P.-Delhi link is Mohan Nagar. There are 10 supplementary checkposts on different roads linking UP with Delhi. These are at Vijay Nagar, Transport Nagar, Maharajpur, Indrapuri, Kulesra, Sahibabad (Karkarapul), Bhopura, Bhoyapura, Chilla, and Dallupura.

^{9.} For example, Achnera, Shamshabad, Rupaideha, Sunauli, Gauriphanta and Banbasa may be termed as preventive checkposts from where hardly two vehicles per day pass through. Due to their presence, the traffic passes through the main routes, otherwise the transporters would have used these diversion routes.

^{10.} Chamoli, Uttarkashi, and Pithoragarh are snow-bound areas at the border with China. Gonda is not connected with roadways with other towns in Nepal. Sidharath Nagar is linked with Kaylabasa (Nepal) but there is no perceptible trade activity.

Staffing Pattern: The staff at the checkposts are sanctioned and posted according to their grades (Table 6.2). The larger checkposts of the districts of Ghaziabad, Agra, Varanasi, and Jhansi, have a special post of Assistant Commissioner (Checkpost and Mobile Squads) to supervise their work. The Assistant Commissioner (Enforcement) performs this duty for the other checkposts.

The staffing pattern below the Assistant Commissioner consists of a sales tax officer (STO) who is in-charge of the checkpost or of the shift, depending upon its size. The other staff comprises compiler, stenographer, accountant, clerks, attendant, messenger, orderly, chowkidar and palledar (on daily wage basis). The checkposts operate round the clock. Hence, the staff is grouped into batches and shifts. There are three shifts and four batches in Category 'A' checkposts and two shifts and three batches in the remaining categories of the checkposts.

At most of the checkposts, the officials have to face many problems while discharging their duties. As most of the checkposts remain overcrowded with vehicles during peak hours (generally at nights), quite often, long queues of incoming and outgoing vehicles may be seen. This is primarily due to shortage of staff.

Infrastructural Facilities: As the checkposts perform a crucial role in recording the flow of goods into the State, some necessary infrastructural facilities are essential for their working. As shown in Table 6.3, these facilities are, however, meagre. For example, the facilities of weigh-bridges and wireless sets are available at Mohan Nagar and Naubatpur checkposts whereas a telephone and parking place is available at Mohan Nagar only. There are 16 checkposts with godowns; eight have loading/unloading platforms and only Naubatpur has an officers' hostel.

However, many of the checkposts do not have the requisite infrastructural facilities. Most of these checkposts do not have sheds, weigh-bridges, godowns, parking place, platforms for physical verification, strong-room for cash, hostel and mess for the staff attending duty at odd times, telephone, wireless sets, vehicles, adequate strength of staff to operate effectively and requisite police protection. It is shocking that at two of the checkposts (viz., Achnera and Bara) there is no police protection at all. Also, there are no proper arrangements for keeping the cash collected at the checkposts by way of penalty/security.

In some cases, lack of security for the staff is a serious impediment to the proper functioning of the checkposts. For example, at Naubatpur, the officials have to perform their duties amidst various anti-social elements of the area. As coal flows

Table 6.2 **Enforcement Staff at the Checkposts in Uttar Pradesh**

Name of Officers M	linisterial Staff	
checkpost		Police Class IV
STO STO-II Steno- Seni grapher Asst		Staff
Kotvan 8(2) 9(6) 2 4(1) Saiyan 2(1) 7(10) 1 2(1) Udi 1 4 0(1) 1 Hamidpur 1 3 0(1) 0 Raksa 1 4 1 1 Masaura 1 4 1 0(1) Sitapur 1 2 1 1 Devri 1 3 1 0 Sri Nagar 1 4 1 0 Sri Nagar 1 4 1 0 Rupaideeha 1 3 0(1) 0 Sonauli 1 2(3) 0 0 Tumkuhiraj 2(1) 4 1 0 Sarsawan 1 5(4) 1 1 Naubatpur 19(-) 11(-) 1 1 Drummond 1 4 1 3 Bara 0 2(-) 0 0 Orimaur 1 4 0(1) 0 <td>5 4(5) 6(5) 0(2) 3(4) 1(2) 0 3 4(5) 5 4(3) 4(2) 0 1 1 2 3 2(3) 2 2 0 6 5 1 3 3 42(-) 0 0 2 0 2(-) 3(1) 2(7)</td> <td>5 NA 5 NA 5 4(2) 4 NA 0 NA 5 NA 4 NA 4 NA 0 NA 5 NA 5 NA 0 NA 0 NA 0 NA 0 NA 0 NA 14 12 3 3 3 3 5 4 7</td>	5 4(5) 6(5) 0(2) 3(4) 1(2) 0 3 4(5) 5 4(3) 4(2) 0 1 1 2 3 2(3) 2 2 0 6 5 1 3 3 42(-) 0 0 2 0 2(-) 3(1) 2(7)	5 NA 5 NA 5 4(2) 4 NA 0 NA 5 NA 4 NA 4 NA 0 NA 5 NA 5 NA 0 NA 0 NA 0 NA 0 NA 0 NA 14 12 3 3 3 3 5 4 7

Notes:

Source: Same as Table 6.1.

Figures within parentheses indicate sanctioned staff. These figures are given when sanctioned staff is different than actually posted at the checkpost. Information is so far not provided by the department for the following checkposts: Fatehpur Sikri, Achhnera, Shamsabad, Kagarol, Mugarra, Chaukhta, Ambavoy, Mehrauna, Gaurifanta, Bam Nagar, Banbasa.

* Total of Grade III employees.
NA Information not available.

Table 6.3
Infra-Structural Facilities at Checkposts

	Checkposts	Weigh- ing scales	Tele- phone		God- own	Office build- ing	Load- ing/un- loading	Wire- less	Hostel
1	Achnera	-	-	-	-	D	-	-	-
2	Ambavoy	-	-	-	Α	D	-	-	-
3	Bambhani	-	-	-	-	-	-	-	-
4	Bam Nagar	•	-	-	-	-	-	-	-
5	Banbasa	-	-	-	-	D	-	•	-
6	Bara	-	-	-	-	R	-	-	-
7	Bharauli	-	-	-	Α	T	-	-	-
8	Bhopura	-	-	-	-	D		-	-
9	Bhoyapur	-	-	-	-	Ð	-	-	-
10	Chaukhta	-	-	-	Α	D	-	-	-
11	Devri	-	-	-	Α	D	Α	-	-
12	Drumondganj	-	-	-	Α	R	-	-	_
	Fatehpur Sikr		-	-	Α	D	•	-	-
	Gauri fanta	-	-	-	-	D	-	-	-
15	Gauripur	-	-	-	-	D	-	-	-
	Govardhan	-	-	•	-	R	-	-	-
17	Hamidpur\$	-	-	-	-	R	-	-	-
	Indrapuri	-	-	-	•	D	-	-	-
	Karkarapur	-	-	-	•	Ď	-	-	-
	Kagarol	-	-	-	-	R	-	-	-
	Kairana	-	-	-	Α	D	-	-	-
22	Kotvan\$	-	-	Α	D	Α	-	-	-
	Kulesara	•	-	-	_ 	R		-	-
	Kulhal	-	-	-	-	R	-	-	-
	Kumehdora	_	-	-	-	T	-	-	_
26	Loni	-	-	-	Α	D	-	-	-
27	Maharajpur**	-	-	-	Α	D	-	-	-
	Masaura	-	-	-	-	D	Α	-	-
29	Mehrauna	-	-	-	-	R	-	-	-
	Mohan Nagar	Α	Α	Α	Α	D	Α	Α	-
	Mugarra	-	-	-	-	D	-	-	-
	Nandgaon	-	-	-	•	R	-	-	-
3 1	Naraini	-	-	-	-	R	Α	-	-
	Naubat Pur	Α	Α	Α	Α	D	Α	Α	Α
5 (Orimaur	-	-	•	•	D	-	-	-

108

Table 6.3 (cont'd)

36	Udi	-	-	-	-	T	-	•	•	
37	Raksa	-	-	-	-	D	-	•	-	
38	Roopaideeha	-	-	-	-	D	-	-	-	
39	Sarsavan	-	-	-	Α	R	-	-	-	
40	Saunkh	-	-	-	· -	R	-	-	-	
41	Saiyan	- ,	-	-	Α	D	-	-	-	
42	Shamsabad	-	-	-	-	D	-	-	-	
43	Sita Pur	-	-	-	-	R	Α	-	-	
44	Sri Nagar	-	-	-	Α	D	Α	-	-	
45	Sonauli	-	-	-	-	R	-	-	-	
46	Tumkuhiraj	-	-	-	Α	D	-	-	-	
47	T.P.Nagar	-	-	-	-	D	-	-	-	
48	Vijay Nagar**	-	-	· -	-	D	-	-	-	
49	Vindhamganj	-	-	-	-	D	-	-	-	

Notes:

- A = Available;
- D = Departmental;
- T = Temporary; R = Rented.
- * : It has been purchased but not installed so far. However, at the checkpost, a private weigh-bridge is functioning.
- The decision for constructing proper checkpost has been taken by the Government. For this purpose, land has also been procured.
- Green huts are provided as office sheds. These are pre-fabricated structures which can be stalled anywhere.

Source: Same as Table 6.1.

through this checkpost, tax evasion is supported by a powerful mafia using all types of tricks. Hence, proper security arrangements are crucial to the working of the checkposts.

The provision of office building and the requisite amenities are important operational factors. Many of the checkposts are devoid of these basic facilities. For example, Kotvan (with a movement of 700 vehicles per day), is housed in a small building without any civic amenities. It is amazing that even the minimum furniture has not been provided to the officers. Similarly, Nandgaon checkpost is awfully deficient in infrastructural facilities. In fact, not even drinking water or an electric fan is provided. At Hamidpur (Aligarh), no transport and communication facility is available and the staff faces the problem of carrying cash to deposit it to the bank which is about 25 kms from the checkpost with no proper bus service. The cash collection at Naubatpur checkpost is on an average Rs.3.43 lakh per day. But, the bank has allotted only two days a week for its deposits. Hence, often it is not possible to deposit the entire cash which results in larger cash accumulation at the checkpost with no security.

Documentation at the Checkposts: All vehicles carrying taxable goods are required to submit Form-35 (Tripsheet) in duplicate (Exhibit 6.3).¹¹ These are signed by the driver/vehicle owner at the time of entry into the State. It is supported by (i) documents giving details of goods, (i.e. name, quantity and value of goods); (ii) goods receipt and related challan; and (iii) Form-31/32 (in duplicate) for taxable goods to be imported.¹²

- 11. The following goods are not be covered by Form-31/32:
 - 1. Domestic goods in use;
 - 2. Goods purchased as gifts for marriage, etc;
 - 3. Physicians' sample of medicines:
 - 4. Shawl, categorised as tax-exempt textiles;
 - 5. Goods imported for their own use in government departments/undertakings, provided it is duly authenticated by the competent authority of concerned department/undertaking on a separate prescribed declaration sheet;
 - 6. Goods imported for their own use in such organisations as banks, insurance companies, etc., other than commercial establishments and local bodies; and
 - 7. Other taxable goods, as per notifications issued from time to time.
- 12. If the consignment, covered by a single Form-31/32, is being carried by more than one vehicle, each vehicle submits Form-35. The Form-31/32 could be attached to any one of them. The quantity of this consignment carried by each vehicle must also be mentioned. Similarly, other vehicles also mention in their Form-35 as to which vehicle has the Form-31/32. In the operation of checkpost in order to avoid tax evasion the system of originating certificate stamps (OC stamps) was introduced. Various types of such stamps are used.

Exhibit 6.3

FORM 35

Name and full address

of the

Consignee Consignor

3

Description

5

of goods

Quantity

6

Serial

no.

G.R.

no.

2

[See Rule 83 (8) of the U.P. Sales Tax Rules, 1948]

Value *	Serial no. of decla-	Date of decla-	Signature	Signature of the		
	ration form	ration form	Owner/ driver	Officer 1/c of the check post with date	the Officer 1/c of the check post	
7	8	9	10	11	12	

I hereby declare that the above information is true to the and belief.	best of my knowledge
Date	Signature
Place	Status

^{*}Strike out whichever is not applicable.

A documentation requirement at the Mohan Nagar checkpost (for those dealers with intra-State transactions in Uttar Pradesh belonging to trans-Hindon area) is stamp of 'AA' series. This stamp is used by those dealers who lie in areas falling between the location of checkpost and the State border. The local dealers operating in such jurisdiction have also to transact with other dealers in U.P. surrounded by the ring of checkposts. In such cases while sending the goods they have to affix these stamps on their challans/bills to establish that they are dealers belonging to Uttar Pradesh. This would prevent the fraudulent inter-State dealer from carrying on as local dealer in the said jurisdiction. All such registered dealers of the trans-Hindon area can be issued as many stamps as they would need. NOIDA dealers have to affix these stamps on all the bills, whereas, dealers in other areas have been exempted from affixing such stamps on bills with total value less than Rs.5,000.

Form-31 (meant for tradeable goods), after being posted into Register-1, (Exhibit 6.4) is verified by the Officer on duty. One of the requirements of verification is to affix a specially designed 'BB' series stamp on the second foil of the Form. The Department claims that use of these stamps ensures that the Form-31 cannot be reused. After all such verifications, the vehicle passes through the checkpost with a gate pass. 13

Register-1 records the summary at the end of each shift to record (i) total number of vehicles carrying exempt and other goods; and (ii) numbers of Form-31, 32 and 35 surrendered. This information is cross-verified through Register 2 and countersigned by the Officer on duty.

The contents of the gate pass are recorded in Register-2 (Exhibit 6.5) at the checkpost. This register is maintained in duplicate - the original copy is sent to the Computer section. The contents of the Gate Pass give complete information about the details of goods being brought into the State by the goods vehicles.

The original foil of Form-31/32 and the original copy of Form-35 are retained at the checkpost. Whereas Form-35 is preserved at the checkpost for some time and then destroyed, the Form-31/32 are collected and sent every week to each of the regions through the headquarters.¹⁴

^{13.} At the time of clearance a stamp of EE series is afixed on the documents of vehicles cleared at the checkpost to authenticate them. In case of doubt, the vehicle is detained for proper checking and physical verification (partial or full, as the case may be).

^{14.} Even if there is no Form-31/32 for a region, a packet is invariably despatched every week to that region.

Exhibit 6.4

REGISTER I

Date Shift Time from to								
		No. of declaration forms 31/32/34				Signature of		
			32	34		Driver	Driver Officer	
(1)	(2)	· (3)	(4)	(5)	(6)	(7)	(8)	

Exhibit 6.5

REGISTER II

Region	Shift	•••••	Date	Name of Clerk	
Sl. Code No.	Sl. No. of Form-31/32	Name of Goods	Value of	Goods	
(1) (2)	(3)	(4)	(5)	

When goods enter the State to go over to the other States (or neighbouring countries of Nepal or Bhutan), the transporter is required to obtain an in-transit pass in Form-34, bearing a serial number, date of issue and a punched stamp¹⁵ of the issuing office. The certificate is in triplicate. The details of this certificate are recorded in Register-3 (Exhibit 6.6) which is prepared with a carbon copy. Its original copy is sent to the Computer centre. A fresh sheet is used each day starting with serial number 1001.¹⁶ On presenting this Form at the outgoing checkpost, the entries are recorded in Register-4. After verification, it is signed by the officer. The copy of the transit pass is retained and a new punched stamp (of different colour) is affixed on the second copy.¹⁷

When a vehicle does not pass through the outgoing checkpost during the normal declared duration of time, the delay is to be satisfactorily explained. Failing this, physical verification is attempted or any other action could be taken. The action taken is duly recorded on the pass. Also, a list of defaulting vehicles is maintained at the checkposts for ready reference to enable the staff to be vigilant.

Flow of Goods Through Checkposts: Checkposts monitor only the inflow of goods into the State; they do not record the exporting items. However, only the vehicles passing with transit passes may be checked at the outgoing checkposts. Annexure A.6.2 provides a summary of major imports through the checkposts. Information on exports is not available. Each checkpost or its contiguous checkpost in the region has a unique pattern of inflow of goods. Raw materials such as coal, timber, iron and steel, limestone, and so forth are main items entering through border checkposts near Bihar. Consumer goods come through checkposts in Western Uttar Pradesh, mainly from Delhi and Haryana. Commodities such as marble and marble chips, kirana items, hides and skins come from Rajasthan and Madhya Pradesh.

Performance of Checkposts: Any analysis of the performance of the checkposts in quantitative terms is a difficult task. These posts being regulatory in nature, their effect is to indirectly increase the tax collections. Hence, their performance should really be

^{15.} This stamp is in 'CC' series. It is affixed on Form-34 to authenticate the Gate Pass issued at the incoming checkpost.

^{16.} If more registers are required, each batch would bear numbers as follows: Batch 'A' from 1001 to 1999; Batch 'B' from 2001-2999; Batch 'C' from 3001 to 3999; Batch 'D' 4001-4999; and so on.

^{17.} This stamp belongs to 'DD' series.

Exhibit 6.6

REGISTER III

Off	me of the Charicer on duty.	·····		Date				
SI.	Outgoing Checkpost	Vehicle No.	Details of Consignment	 Value	Name & Address of Driver			
(1)	(2)	(3)	(4)	(5)	(6)			

Name and address of transport Co.	Signature	CC Ticket No.	Verification report from the outgoing check-post number & date	Signature of person making entry of verification report	Signature of the officer	Register No.of penalty
(7)	(8)	(9)	(10)	(11)	(12)	(13)

analysed with reference to tax yield. However, the yield being dependent on a variety of factors their relationship cannot be estimated partially with the performance of the checkposts. Hence, in this section we analyse some variables that could be assumed to be directly related to the functioning of the checkposts. We first attempt their evaluation with reference to the number of vehicles checked and found carrying unauthorised goods. Similarly, the amount of penalty collected at the checkposts indicates whether these checkposts have performed well during the period.

An analysis of the performance in terms of detection of defaulting vehicles, (as shown in Table 6.4 and in Exhibit 6.7) suggests that the checkposts are performing well. The ratio of defaulted vehicles with total number of vehicles as well as with vehicles carrying taxable goods has been fluctuating over the period. Initially in 1976-77 this ratio was 7.40 per cent and in 1990-91 is was 9.49 per cent. The ratio was exceptionally high in 1987-88 and 1988-89.¹⁸

The analysis of performance in terms of collection of penalty from defaulting vehicles also indicates a substantial increase. Whereas penalty collected per checkpost was Rs.4.81 lakh in 1980-81, it increased to Rs.11.08 in 1985-86 and to a substantially higher amount of Rs.61.80 lakh per checkpost in 1990-91. When analysed according to per defaulting vehicle, the penalty declined when the ratio of vehicles without forms suddenly increased three fold in 1987-88 and continued at the same high level in 1988-89. Except for these two years the penalty per defaulting vehicle has increased over time.

The monthwise performance of the checkposts during 1989-90 shows seasonal variations but a consistent trend in the later half of the year. Hence, both the defaulting venicles and the penalty collected at the checkposts, as given in Table 6.5 and shown in Exhibits 6.7 and 6.8, have shown a consistent increase.

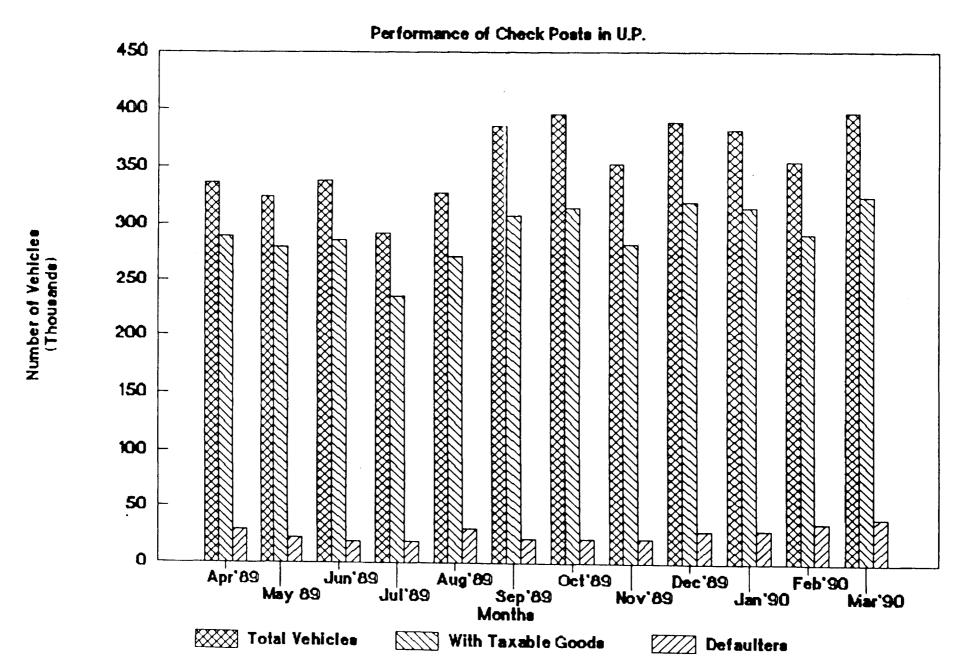
However, the above relationship might be spurious in some cases. Here it is important to note that although checkposts play an important role and they might show statistical relationship with penalty or defaulting vehicles, the manner of their working in the State have much to be desired. The Study Team found during its visit to various checkposts that with the existing meagre facilities and the lack of needed manpower the

^{18.} For an analysis of variance of the performance of the checkposts see Annexure A.6.3.

Table 6.4
Flow of Vehicles from Checkposts in Uttar Pradesh (1974-75 to 1990-91)

Year	Number		Number of vehicles (Thousand)								
	of check-	Passe	ed throug	h	Vehicles carrying						
	post	Total	Per day	Taxable goods	With Forms	Without Forms					
1974-75	15	543	1.49	NA	387	NA					
1975-76	18	869	2.37	NA	58 8	NA					
1976-77	24	1102	3.02	581	538	43					
1977-78	24	1144	3.13	652	757	16					
1978-79	28	1488	4.08	942	875	67					
1979-80	28	1713	4.68	1220	1159	61					
1980-81	30	1811	4.96	1368	1203	52					
1981-82	38	1891	5.18	1373	918	40					
1982-83	39	2431	6.66	1773	1091	59					
1983-84	42	2542	6.95	2870	1305	81					
1984-85	46	2222	6.09	1614	1417	105					
1985-86	46	2432	6.66	1887	1765	122					
1986-87	46	2780	7.62	2216	2013	203					
1987-88	46	3195	8.73	2655	2014	641					
1988-89	49	3440	9.42	2752	2111	641					
1989-90	49	4258	11.67	3497	3171	326					
1990-91	50	4656	12.76	3688	3338	350					

Exhibit 6.7



checkposts cannot perform their jobs efficaciously. The Study Team found that the vehicles are checked only cursorily, also hardly five per cent of the vehicle are examined. The vehicles are parked away from the checkposts and the documents are submitted. In general, these documents are accepted without any verification. The present manner of checking being so cursory, these checkposts serve a little useful purpose. Above all, these checkposts cause national waste of vehicle time arising from the stoppage of traffic. Also, it is a common knowledge that these checkposts are a source of irritation to, and harassment of, the business community. A number of cases of harassment brought to our notice by the business community are so appalling that even if a small percentage of them were true, that would be sufficient to tarnish the image of the Department in the eyes of the public. It is also agreed that checkposts are a source of corruption and it would, therefore, be a sound policy to abolish the checkposts in the longrun.

Mobile Squads

These squads mainly overshadow the work performed by the checkposts, monitor intra-State movement of goods through roadways, and check the goods going out of the State. Generally, these squads provide a secondary check for all the vehicles prior to their entry into the town and after they pass through the checkposts. Their task is to find out whether the vehicle has undergone proper checks at the relevant checkpost (including vehicles carrying goods after their release from railway godowns). In addition, mobile squads check the godowns of transporters to ensure that the goods in stock are covered by proper documents.

Evolution: These squads were first established in June 1974. To begin with, there were nine mobile squads. In 1976-77 four more units were added to this fleet. And, by 1983-84, the number of units increased to 33. The number was, however, reduced to 32 in the later years.

Staffing Pattern: The mobile squad functions under the supervision of the Deputy Commissioner (SIB) and the Assistant Commissioner (Enforcement). The division is further split into units. Presently, there are 33 such units in the State (Table 6.7). However, each unit is headed by an STO who is assisted by STO-II, police personnel¹⁹,

^{19.} It is however, important to note that these police personnel have no 'Police Powers'.

Exhibit 6.8

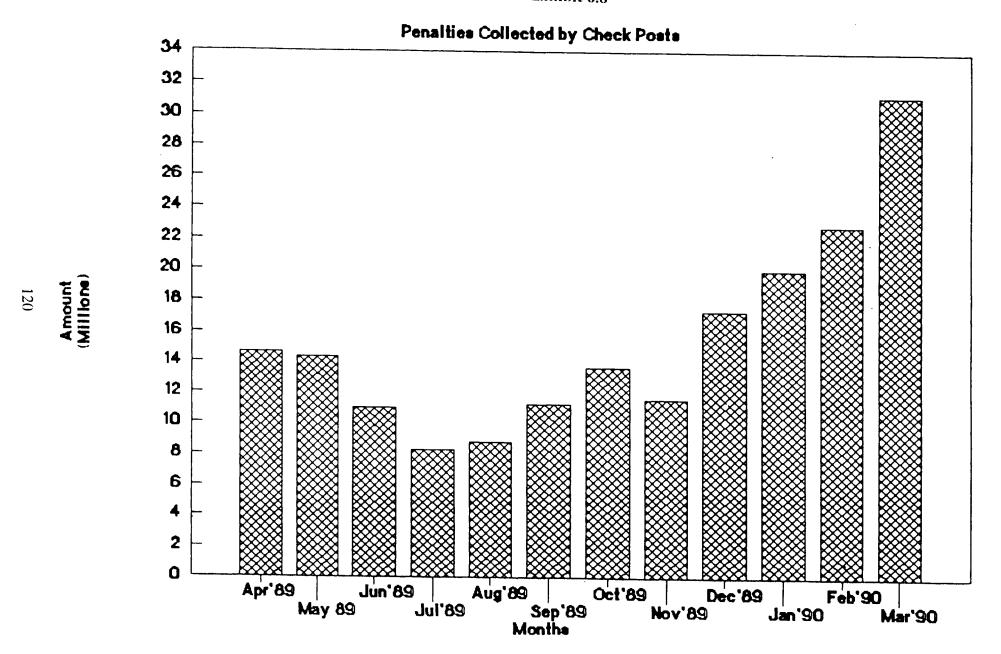


Table 6.5
Activities of Checkposts in U.P. (1974-75 to 1990-91)

Year	Ratio of without with res		Amount of penalty (Rs lakh)				
	Total (%)	Taxable goods(%)	Total	Per check- post	Per defaulting vehicle		
1974-75	N.A	N.A	73.58	4.91	NA		
1975-76	N.A	N.A	85.97	4.78	NA		
1976-77	3.90	7.40	109.56	4.57	2.55		
1977-78	1.40	2.45	55.84	2.33	3.49		
1978-79	4.50	7.11	93.29	3.33	1.39		
1979-80	3.56	5.00	119.61	4.27	1.96		
1980-81	2.87	3.80	144.30	4.81	2.78		
1981-82	2.12	2.91	160.74	4.23	4.02		
1982-83	2.43	3.33	221.29	5.67	3.75		
1983-84	3.19	2.82	270.63	6.44	3.34		
1984-85	4.73	6.51	483.30	10.51	4.60		
1985-86	5.02	6.47	509.81	11.08	4.18		
1986-87	7.30	9.16	604.35	13.14	2.98		
1987-88	20.06	24.14	967.51	21.03	1.51		
1988-89	18.63	23.29	1163.67	23.75	1.82		
1989-90	7.66	9.32	1883.92	38.45	5.78		
1990-91	7.52	9.49	3089.86	61.80	8.83		

Source: Same as Table 6.1

Table 6.6

Month-wise Variations in Checkpost Activities (1989-90)

		Number o		Penalties etc.				
Month	Passed through	Carrying taxable	Goods covered		uthorised			
	total	goods	with due forms	Total	As % to total	During the n month	Upto nonth (cumu- lative)	
April,1989:	5.16	2.89	2.60	0.29	5.67	144.46	144.46	
May,1989:	3.24	2.80	2.55	0.25	7.61	143.13	287.59	
June, 1989:	3.38	2.86	2.63	0.23	6.74	109.61	397.20	
July,1989:	2.90	2.34	2.15	0.20	6.85	82.82	480.02	
August, 1989:	3.27	2.71	2.41	0.31	9.40	87.91	567.93	
Sept.,1989:	3.85	3.08	2.67	0.22	5.75	112.64	680.57	
Oct.,1989:	3.96	3.15	2.93	0.22	5.52	136.57	817.13	
Nov.,1989:	3.53	2.83	2.61	0.22	6.11	127.43	944.56	
Dec.,1989:	3.89	3.20	2.91	0.29	7.44	173.95	1118.51	
Jan.,1990:	3.82	3.15	2.85	0.30	7.89	200.36	1318.87	
Feb.,1990:	3.54	2.91	2.55	0.36	10.09	228.57	1547.44	
March, 1990:	3.97	3.24	2.84	0.40	10.10	331.81	1859.25	
Total	44.52	35.15	31.69	3.28	7.36	1859.25	1859.25	

Source: Same as Table 6.1.

and other ministerial staff like stenos, assistants, clerks. The overall strength of personnel, as given in the Table 6.8, indicates that Kanpur and Ghaziabad regions have more than five STOs. Also, these two regions have been provided with more subordinate staff. It may be observed that only six regions are supported by police personnel; the rest of them have no such staff.

From the administration point of view, these units started working under the control and superintendence of a Deputy Commissioner (SIB)²⁰ with headquarters at Kanpur. Over the years, owing to increase in investigation activities the whole State has been divided into six regions. However, with effect from April 1, 1991 these units have been brought under the direct control of the Deputy Commissioner (SIB) of the region. Their function is to gather information regarding evasion. Police personnel like Deputy Superintendent, Inspectors, and other lower ranking officials accompany the sales tax officer and help him in searching the premises of dealers suspected of irregularities.

It has been observed that these squads do not have godown facilities to store the seized goods. Hence, whenever a seizure is made such goods are kept in the office. Only Mohan Nagar has been provided with a proper godown.

There is no coordination among the units. This is probably due to lack of wireless sets of medium/short range through which these units should be able to coordinate their work. It has been found that the dealers always remain on their toes and are well-informed about the exact location or the movements of the squad. They accordingly adjust their behaviour. It is also a matter of experience that when a particular vehicle is caught and the squad officials get busy in completing the formalities, other vehicles in the meantime pass away unchecked. As the communication with other squads is not possible due to the lack of facilities, they cannot inform their counterparts.

Performance: An analysis of the working of the mobile squads on the basis of their activities in checking vehicles and godowns shows that over a period of time, the collection of penalties through the checking carried out by these squads has considerably increased (Table 6.9). The number of vehicles checked

^{20.} The Dy. Commissioner (SIB) hailed from the Indian Police Service who was assisted at the headquarters by one Sales Tax Officer, two specially trained Deputy Superintendents of Police, Police Inspectors and other staff. Even now one of the Dy. Commissioners (SIB) is drawn from the IPS cadre and posted at Kanpur.

Table 6.7

Different Regions of Mobile Squads (As on 5.12.1990)

	 1		2
1.	Ghaziabad-I	18.	Gorakhpur
2.	Ghaziabad-II	19.	Allahabad
3.	Ghaziabad-III	20.	Lucknow
4.	Ghaziabad-IV	21.	Meerut
5.	Kanpur-I	22.	Jhansi
6.	Kanpur-II	23.	Bullandshahr
7.	Kanpur-III	24.	Mathura
8.	Pukhraya	25.	Hamirpur
9.	Agra-I	26.	Etawa
10.	Agra-II	27.	Etah
11.	Varanasi-I	28.	Hapur
12.	Varanasi-II	29.	Saharanpur
13.	Moradabad-I	30.	Gonda
14.	Moradabad-II	31.	Muzaffar Nagar
15.	Aligarh	32.	Mirzapur
16.	Shahjahanpur	33.	Headquarters
17.	Bareilly		

Table 6.8

Staffing Pattern of the Mobile Squads

Name of the unit	STO	STO-II	Stenos	Sr.Asst.	UDC	LDC	Driver	Peon	Police
Etah	1	1	1	<u>-</u>	1	1	1 (2)	3	-
Muzaffar- Nagar	1	1 (2)	1	-	1	1	2	4	-
Gorakhpur	1	1	1	-	2	1	1	5	-
Aligarh	1	1	1	_	1	1	2	4	-
Hapur	2	1	-		-	1	-	1	_
	_	-	(1)			(2)	(2)	(6)	
Kanpur	5	4	3	-	6	3	7	12	-
	(4)	(8)	(4)		(5)		(8)		
Agra	2	4	2	-	2	3	2	6	6
-6-	_		_		(3)	(2)	(8)		
Saharanpur	2	1	1	-	1	1	1	5	-
Allahabad	2	2	1	1	1	-	1	5	4
	(1)								
Jhansi	1	2	-	-	1	1	1	4 (5)	3
Etawa	1	1	-	-	1	1	i	5	4
				(1)			(2)		
Moradabad	2 .	3	1	-	2	2	2	7	6
	(4)	(2)			(3)	(3)			
Ghaziabad	5	8	1	3	3	-	4	10	-
	(4)		(3)	(11)	(10)		(6)	(17)	
Varanasi	1	6	1	-	2	1	3	6	6
	(2)	(2)	(2)			(2)		(8)	
Bareilly	2	1	-	-	2	2	1	5	-
	(1)		(1)					(6)	(7)
Lucknow	1	1	1	-	1	1	1	2	-
Mirzapur	-	-	-	-	-	-	-	-	-
						(3)	(1)	(4)	(4)
Mathura	-	-	-	-	-	(3)	(1)	(4)	- (4)

Note: Figures within parenthesis indicate sanctioned strength. Where there is no such figure, it implies that sanctioned and actually posted is the same. The information is not available for the other units.

Source: Same as Table 6.1.

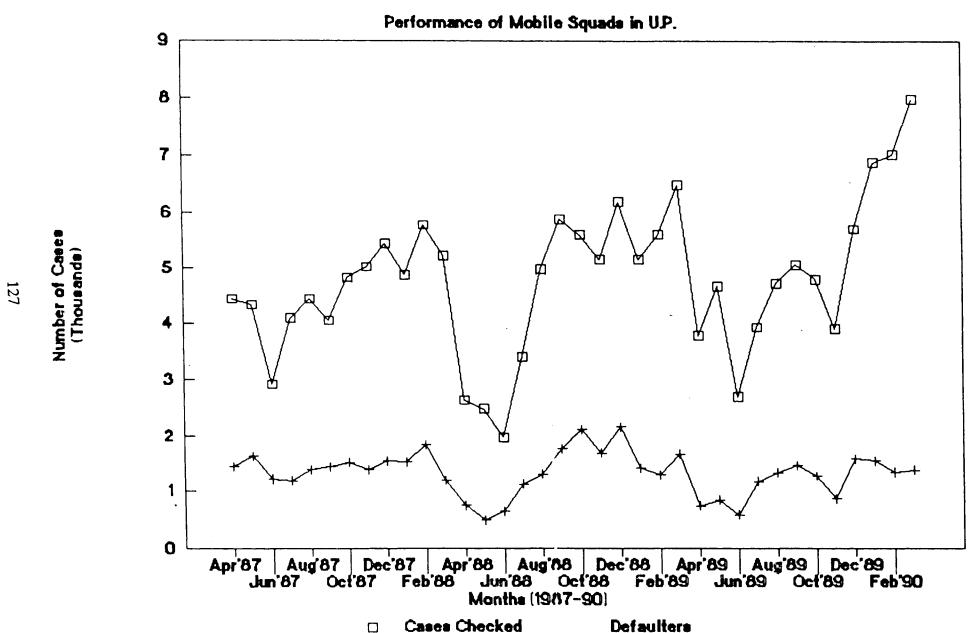
Table 6.9

Activities of Mobile Squads (1978-79 to 1990-91)

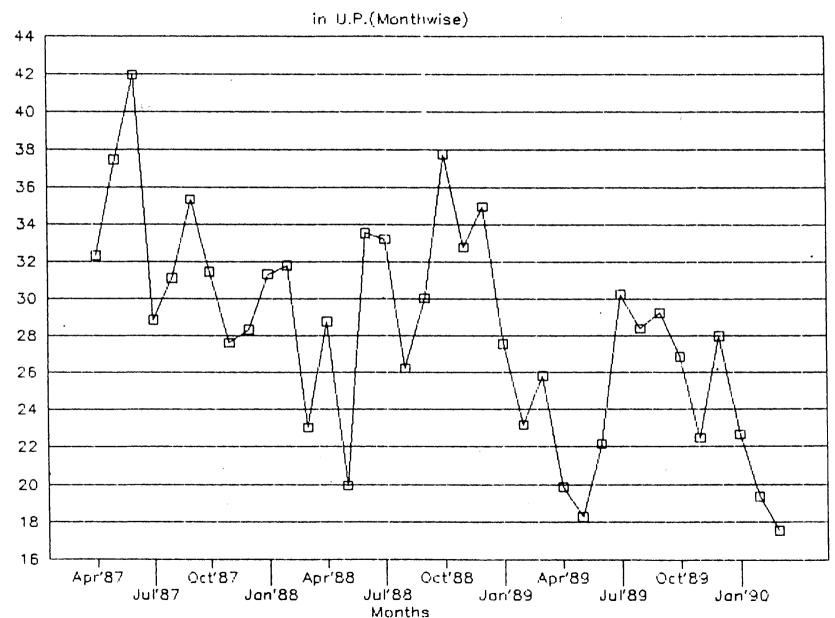
Particulars						•	Years						
ratticulais	1978- 79	1979- 80	1980- 81	1981- 82	1982- 83	1983- 84	1984- 85	1985- 86	1986- 87	1987- 88	1988- 89	1989- 90	1990- 91
Number of Mob Squads	oile 20	20	20	24	31	33	32	32	32	32	32	32	33
Number of veh	icles												
i) checked	34172	21548	30460	50985	60597	70021	69413	59175	49005	47384	47404	55502	69124
ii) found faulty	2293	2920	4521	6414	8072	6800	7085	7198	13616	12693	11228	11054	11081
Number of god	owns of	transpor	t compa	nies									
i) checked	2363	1638	1344	1656	2146	2234	1066	794	2040	2034	723	557	742
ii) found faulty	430	547	754	1067	1309	1465	664	366	697	432	521	410	270
Number of vehi	cles car	rying goo	ds from	Railway	godown	s							
i) checked	8982	5796	3821	5448	4974	5999	4983	9632	11393	6455	5173	4648	4204
ii) found faulty	3999	2018	1527	2103	2100	2038	1632	3418	5806	4289	4089	2748	1672
Collection of Pe	nalty (R	s. lakh)											
i) total													
collection	37.35	43.83	68.44	116.60	145.84	188.44	272.51	300.35	326.71	342.85	342.96	410.63	642.42

Source: Same as Table 6.1.

EXHIBIT 6.9

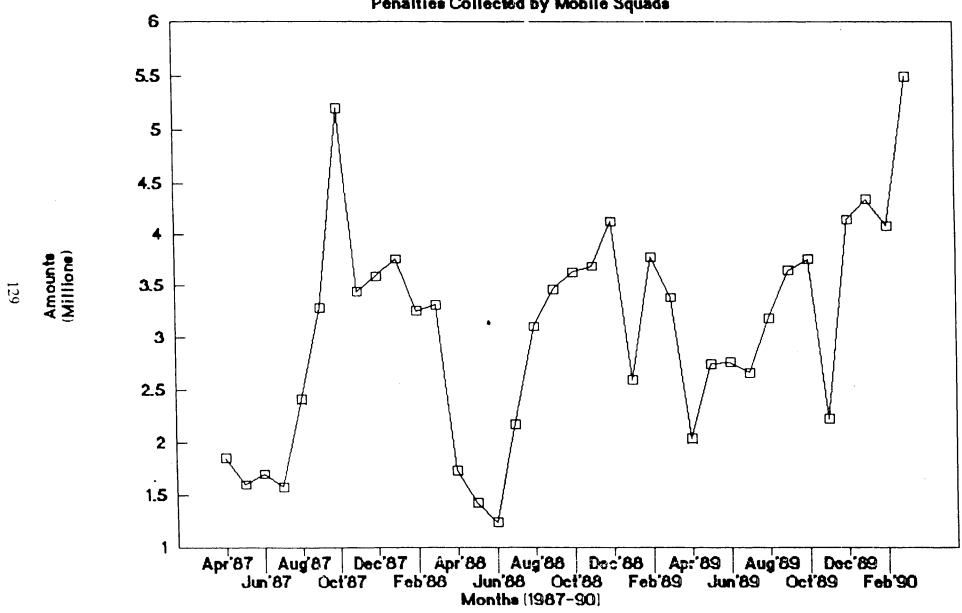


% of Defaulters to Total No. Of Cases



of Defaulters

EXHIBIT 6.11
Penalties Collected by Mobile Squads



has increased from 34,172 in 1978-79 to 70,021 in 1983-84. In the later years this went down. In 1988-89 it was 47,404. But subsequently it picked up and went up to 69,124 in 1990-91. This is partly due to the increase in the number of mobile squads (from 20 in 1980-81 to 33 in 1983-84) and partly due to their intensive work in detecting larger number of vehicles carrying unauthorised goods.²¹ The detection of such goods has increased substantially. In the year 1978-79, the number of vehicles found carrying unauthorised goods was 2,293 which has gone up to 13,616 in 1986-87 and 11,081 in 1990-91. Also, the penalty on the defaulters has increased manifold: from Rs.37.35 lakh in 1978-79 to Rs.642.42 lakh by the year 1990-91. The checking of godowns of transport companies has been reduced over time. Consequently, the cases of detentions of unauthorised goods in these godowns has also declined. The trend of cases checked by these squads, as depicted in Exhibits 6.9 to 6.11, shows that there are specific phases of intense activity. These are during April 87 to February 1988. Again the activity was enhanced in August 1988 to March 1989 and once more there was intense anti-evasion efforts from January 1990 onwards. The trend of total defaulters as well as per cent of defaulters to total cases is on the decline, suggesting that intensive work is to be undertaken by the mobile squads continuously.

As the total number of mobile squads is limited to 33 only, their area of operation is very vast. For example, in Aligarh the unit remains busy at the main town and other smaller towns do not get proper attention. It has also been noted that the jurisdiction of DC(SIB) is also stupendous and the DCs have no time to visit the whole area. For example, the DC(SIB) has not been able to visit Aligarh for several years.

Special Investigation Branch (SIB)

In addition to establishing checkposts and mobile squads, with a view to having proper checks of evasion of sales tax in the State, units of the Special Investigation Branch (SIB) have been established. The functions of the SIB include conducting surveys and investigating the records (books of accounts) of the dealers who evade the tax. The cases for investigation are mostly referred to the SIB by the other wings of the Department. Sometimes, other sources, namely, complaints from some disgruntled employees or other informers, also help the SIB to take up cases for investigation. The SIB scrutinizes the records and sends detailed reports to the respective assessing authorities, who reassess the cases and recovers the evaded sales tax along with penalty.

^{21.} For a statistical analysis of the performance of checkposts and mobile squads see Annexure A.6.3.

Evolution: To begin with, the first SIB unit comprising a Sales Tax Officer and an Assistant Sales Tax Officer was established in Kanpur in 1954-55. Since then units were established at Agra and Meerut in 1956-57 and at Lucknow and Varanasi in 1959-60. Over the years various units were established, and by 1989-90 the number of these units has increased to 20, as shown in Table 6.10.

Staffing Pattern: The SIB units carry out their functions under the direct supervision of the Deputy Commissioner (SIB) and with the cooperation of DC (Executive). As shown in Table 6.10, the State has been divided into 6 regions to monitor the work of enforcement of the tax. Though the functional jurisdiction is demarcated, yet when necessary, the officer may investigate a particular case in other regions also. Each region functions under the overall supervision of a Deputy Commissioner (SIB).

Performance: Though the number of SIB units has increased from 10 in 1974-75 to 20 in 1989-90, its activities seem to have declined, at least in terms of the number of surveys. The surveys conducted by SIB were 4,327 in 1976-77, whereas they fell to 1,819 in 1990-91 (Table 6.11).²² Hence, the SIB has not been able to unearth the cases of evasion as also those of duplicate accounts at a desirable level. However, the quantum of detected turnover has increased from Rs.25.73 crore in 1976-77 to Rs.451.37 crore in 1990-91 involving tax liability to the extent of Rs.3,118 crore in 1976-77 and Rs.45.20 crore in 1990-91. The overall activities of the SIB (Table 6.11) indicate that its anti-evasion efforts have suffered considerably over a period of time. This is reflected in the ratio of the number of surveys conducted by the SIB to the total number of dealers. Whereas, in 1976-77, it was about two per cent, it has gone down to less than one per cent in 1990-91. Consequently, the proportion of evaded tax to total sales tax yield has increased over the years. Whereas this proportion was 1.52 per cent in 1976-77 it has increased to 3.03 per cent in 1990-91.

The activities of the SIB units in different regions (as shown in Table 6.12) indicate that the maximum number of surveys were conducted by the Varanasi-II Unit and minimum by the Kanpur-II. The number of cases sent for assessment were quite

^{22.} The decline in number of surveys was caused due to the resistance of the dealers. With a view to avoiding political implications of mass-resistance within the trading community, all the routine market surveys of the dealers were banned with effect from September 21, 1985 vide Notification No. Law-3-1-4-SCN-85-86-2/2033/HQ. However, food grains markets (Mandi), sugarcane crushers and brick kilns (Bhatta) could be surveyed.

Table 6.10

Jurisdiction of the Units of Special Investigation Branch

Deputy Commissioner	Districts/Sectors
I. DC (SIB), Kanpur 1. Kanpur-I Unit 2. Kanpur-II Unit 3. Jhansi	Kanpur (Sectors 1 to 10), Pukh- araya Kanpur (Sector 11 to 21), Unnao, Jheenjhak Jhansi, Lalitpur, Urai, Banda, Karwi, Mahowa
II. DC (SIB), Agra 4. Agra-I Unit 5. Agra-II Unit 6. Aligarh	Agra (Sectors 1 to 7), Feroza-bad, Shikohabad Agra (Sectors 8 to 14), Mathura, Kosikalan Aligarh, Hathras, Etah, Kasganj, Mainpuri, Etawa, Bharthana, Oriya, Kannauj
III. DC (SIB), Meerut 7. Meerut 8. Muzaffar Nagar 9. Saharanpur 10. Ghaziabad-I Unit 11. Ghaziabad-II Unit	Meerut, Baraut, Sardhana, Hapur, Mawana Muzaffar Nagar, Shamli, Khatauli, Roorki, Haridwar Saharanpur, Deoband, Dehradun, Rishikesh Ghaziabad (Sector 1 to 7), Sikandrabad, Gulawathi, Khurja Bullandshahar Ghaziabad (Sectors 8 and above), Modinagar, Dibai, NOIDA
IV. DC (SIB), Bareilly 12. Bareilly 13. Moradabad 14. Bijnor	Bareilly, Badaun, Pilibhit, Nainital, Kashipur, Khatima, Rudrapur, Ramnagar, Almora, Pithoragarh, Haldwani Moradabad, Chandausi, Amroha, Hasanpur, Sambhal Bijnor, Kotdwar, Dhampur, Najibabad, Chandpur, Lancedown, Rampur, Srinagar
V. DC (SIB), Varanasi 15. Varanasi-I Unit 16. Varanasi-II Unit 17. Gorakhpur 18. Allahabad	Varanasi (Sectors 1 to 5), Balia, Jaunpur, Ghazipur, Mughalsarai Varanasi (Sectors 6 to 9), Gopiganj, Mirzapur, Sonbhadra, Bhadauhi Gorakhpur, Azamgarh, Maunath Bhanjan, Basti, Deoria, Padrauna, Faizabad, Akbarpur, Gonda, Balrampur, Sultanpur, Bahrainch, Nampara Allahabad, Pratapgarh, Fatehpur
VI. DC (SIB), Lucknow 19. Lucknow 20. Sitapur	Lucknow, Raibareli, Barabanki Sitapur, Lakhimpur Khiri, Hardoi, Nampara, Shahjahanpur, Paliakalan, Faizabad, Akbarpur, Gonda, Balrampur, Sultanpur, Bahrainch, Basti, Siddharth Nagar.

*Notification No.ST-4-1015/ XI-400(23)/26.7.1991 Source: Office of the Commissioner of Sales Tax, Lucknow.

Table 6.11
Activities of Special Investigation Branch (1976-77 to 1990-91)

	1976- 77	1977- 78	1978- 79	1979- 80	1980- 81	1981- 82	1982- 83	1983- 84
Number of Surveys conducted	4327	4925	4515	3643	4108	4774	4338	3269
2. Total Sales Tax collected (Rs. Lakh)	20876	21036	22913	25502	30156	37788	41158	46223
3. Number of offences booked								
a) Number of Accounts seized	1429	1279	1503	1168	1317	1561	1528	1188
b) Cases sent for								
assessment	3397	4254	3913	3337	4318	4517	3813	2980
4. Suppression Detected (Rs. Lakh)								
a) Turnover Suppressed	25.73	173.83	81.2	25 66.37	126.4	19 106.22	102.0	2 133.94
b) Tax and Penalty	3.18	9.94	4.(06 3.73	3.9	5.76	5.4	7 8.06

Table 6.11 (Cont'd)

Activities of Special Investigation Branch (1976-77 to 1990-91)

		1984- 85	1985- 86	1986- 87	1987- 88	1988- 89	1989- 90	1990- 91
1.	Number of Surveys conducted	3941	2876	2935	1968	1751	1434	1819
	Total Sales Tax collected (Rs. Lakh)	52819	62821	71643	80766	94856	11493	136966
	Number of offences boo	•						
	a) Number of Accounts seized	915	779	776	655	465	422	651
	b) Cases sent for assessment	2734	2794	3449	2884	2281	1779	1722
4. Suppression Detected (Rs. Lakh)								
	a) Turnover Suppressed	127.92	138.99	156.3	32 425.49	412.0	06544.83	451.37
1	b) Tax and Penalty	7.62	8.46		55 25.03			

Source: Same as Table 6.1.

Table 6.12
Unitwise Activities of Special Investigation Branch (1987-88 to 1988-89)

SIB Unit		nber of Si s conducte			ints No. 6	of Cases Sent Assessment	Estima Turnov	tes of er Evaded	Assessed Tax Evac	
	198 88	7- 1988- 89	1987- 88	198 89	8- 1987 88	- 1988- 89	1987- 88	1988- 89	1987- 88	1988- 89
. Kanpur-I	33	32	3	3	106	52	30.66	13.90	1.74	3.38
•	(1.63)		(0.46)	(0.65)		(2.28)	(7.21)	(3.37)	(6.95)	(10.38)
. Kanpur-II	25	25	2	1	98	52	9.19	11.89	1.18	1.32 (4.05)
	(1.27)	. ? - '	(0.31)	(0.22)	(3.40)	(2.28)	(2.16)	(2.89)	(4.71) 1.58	0.82
6. Bijnor	181	149	52	48	172	156	7.61	14.84	(6.31)	(2.52)
	(9.20)		(7.94)	` <i>'</i>		(6.84)	(1.79)	(3.60) 32.11	1.33	1.14
l. Bareilly	157	128	75	30	256	208	19.12	(7.79)	(5.31)	(3.50)
_	(7.98)	2	(11.45)	(6.45)		(9.12)	(4.49)	7.48	1.15	2.98
. Agra-I	46	66	16	10	170	133	11.54	(1.82)	(4.59)	(9.15)
	(2.34)		(2.44)			(5.83) 87	(2.71) 16.01	14.86	1.88	1.07
. Agra-II	59	63	33	8	135	(3.81)	(3.76)	(3.61)	(7.51)	(3.29)
	(3.00)		(5.04) 13	(1.72) 16	(4.68) 279	(3.81) 176	39.49	27.31	1.77	3.79
. Aligarh	94	85		_	(9.67)	(7.72)	(9.28)	(6.63)	(7.07)	(11.64)
T1	(4.78)	(4.85) 75	(1.98) 16	(3.44) 10	92	75	16.12	17.14	1.42	1.56
. Jhansi	85		(2.44)	(2.15)	(3.19)	(3.29)	(3.79)	(4.16)	(5.67)	(4.79)
Maamit	(4.32) 63	71	40	21	159	112	24.22	31.24	`1.87	`1.73
. Meerut	(3.20)		(6.11)	(4.52)	(5.51)	(4.91)	(5.69)	(7.58)	(7.47)	(5.31)
0. Muzaffarnag		81	-	42	•	57	•	17.31	•	0.49
O. Muzamanag	,uı	(4.63)	-	(9.03)	_	(2.50)	_	(4.20)	-	(1.50)
1. Saharanpur	131	129	49	42	98	92	10.15	12.14	0.74	0.58
1. Sanaranpui	(6.66)		(7.48)	(9.03)	(3.40)	(4.03)	(2.39)	(2.95)	(2.96)	(1.78)
2. Moradabad	102	72	38	32	104 ´	96	8.47	11.22	1.04	2.26
2	(5.18)	(4.11)	(5.80)	(16.88)	(3.61)	(4.21)	(1.99)	(2.72)	(4.16)	(6.94)
3. Ghaziabad-I	90 ′	5 9 ′	4 1 ´	`23	113	40	50.08	70.98	1.88	2.00
	(4.57)	(3.37)	(6.26)	(4.95)		(1.75)	(11.77)	(17.23)	(7.51)	(6.14)
4. Ghaziabad-II		123	43	27	67	70	34.94	23.00	1.16	1.04
	(5.39)	(7.02)	(6.56)	(5.81)	(2.32)	(3.07)	(8.21)	(5.58)	(4.63)	(3.19)
5. Varanasi-I	108	82	33	8	175	122	18.60	15.11	0.23	1.84 (5.65)
	(5.49)		(5.04)	(1.72)	(6.07)	(5.35)	(4.37) 13.24	(3.67) 5.36	(0.92) 0.19	0.61
6. Varanasi-II	207	63	43	17	156	124	(3.11)	(1.30)	(0.76)	(1.87)
	(10.52)		(6.56)	(3.66)	(5.41)	(5.44) 218	14.62	33.45	3.51	1.97
7. Gorakhpur	145	114	(5.10)	36 (7.74)	107 (3.71)	(9.56)	(3.45)	(8.12)	(14.02)	(6.05)
0 411-1-1-1	(7.37)		(5.19) 46	(7.74) 34	76	116	76.21	20.74	0.75	1.22
8. Allahabad	113	(6.57)	(7.02)	_	(2.64)	(5.09)	(17.91)	(5.03)	(3.00)	(3.75)
0. Luakeau	(5.74) 83	(0.57) 84	29	29	331	156	14.99	0.49	0.50	2.13
9. Lucknow	(4.22)		(4.43)		(11.48)	(6.84)	(3.52)	(0.12)	(2.00)	(6.54)
0. Sitapur	140	135	49	28	190	139	0.23	21.69	1.11	0.64
o. Snapui		(7.71)	(7.48)		(6.59)	(6.09)	(2.40)	(5.26)	(4.43)	(1.96)
Total		 1751	655		2884		 415.49	402.26	25.03	32.57

Note: Figures in parentheses indicate per cent to total.

Source: Same as Table 6.1.

high in Aligarh, Bareilly and Lucknow Units. It can be seen from the Table that the Ghaziabad-I, has unearthed evaded turnover to the tune of Rs. 50 crore and the Allahabad Unit has detected about Rs.76 crore. However, with regard to the settlement of disputed cases, the activities of Lucknow and Gorakhpur Units were better.

Other Anti-Evasion Measures

In addition to anti-evasion machinery, the Department has taken various measures to combat the menace of tax evasion. The measures adopted by the Department could be classified into two categories: First, it has been the endeavour of the Department to apprise its officers of the various methods of evasion, through circulars, monthly magazines and special instructions issued from time to time. And secondly, the Department has attempted to give some incentives to the officers in the form of medals and cash awards for detecting appropriate cases of tax-evasion.²³

Disseminating Information: It has been the endeavour of the Department to apprise its officers of various *modus operandi* of sales tax evasion adopted by the dealers from time to time through periodic circulars informing them of the various measures of checking evasion.

The information disseminated by the Department includes monthly publications of the Office of the Commissioner of Sales Tax, titled Important Judgments Relating to Sales Taxation, Departmental Notifications and Important Cases of Evasion of Sales Taxation in U.P. Whereas the publications relating to judgments and notifications are aimed at updating the knowledge of the officers, the publication relating to important cases of evasion is to give an idea of the various modus operandi of evasion adopted by the dealers. This is to apprise the officers of the ways to tackle these modus operandi. In addition, the Commissioner holds every month a meeting of the Deputy Commissioners (SIB, and Executive) and Assistant Commissioner (Enforcement) to discuss important cases relating to tax evasion. The statement prepared for this meeting is quite comprehensive.

^{23.} Apart from the regular enforcement organisation, the Assessing authorities are also assigned some quota of anti-evasion work. These officers are required to conduct raids and check vehicles within their jurisdiction. They have been provided with vehicles also for this purpose. If they fall short of the target, they have to surrender the vehicles.

Also, a monthly magazine is brought out by the Department incorporating five important cases of tax evasion detected by the authorities in each region in the previous month. This magazine gives valuable information about the *modus operandi*, and the quantum of tax evasion in each month. All these measures disseminate information on the *modus operandi* of sales tax evasion to the officers dealing with this aspect.

Incentives to Officers: The Department had arranged to award a gold and a silver medal to two of its best STO Gr.II/STO/Assistant Commissioners for their outstanding anti-evasion work. In addition, the Department has procured a special fund from the Government to give cash awards to the officers who are able to seize goods of substantial value. This measure has, however, been discontinued after 1988-89.

Conclusion

The enforcement organisation comprises checkposts, mobile squads and SIB units. The checkposts have been established at the border of the State. Over the years, the number of checkposts has increased to 52. These checkposts monitor the flow of goods at every point of entry into the State. The officers posted at the checkposts scrutinize the papers brought by the carriers of goods. If necessary, physical verification is also attempted. The checkposts, therefore, are supposed to play a crucial role in getting information on the flow of goods into the State. With a view to monitoring the flow of information, arrangements have been made to send the data received at the checkposts to the concerned sales tax officer who is supposed to put the relevant papers into the files of the dealer importing the goods. The record of flow of information from the checkpost, therefore, enables the assessing officer to look into the tax liability of the concerned dealer. However, an evaluation of the actual functioning of the checkposts reveals that they are not performing as expected. This is due to meagre infrastructural facilities and the lack of needed manpower with them. Further, these posts are a source of irritation to and harassment of business community. Also they cause corruption among the officials and tarnish the image of the Department. In the long-run they should be abolished.

Mobile squads have been provided to have a secondary check of the vehicles and of intra-State movement of goods. These squads try to ensure that the vehicles have undergone proper checks at the relevant checkposts. These squads also check the godowns of the transporters. As of today, the Department has provided 32 mobile squads.

With a view to having proper checks on the increasing tax evasion in the State, the Sales Tax Department has established a Special Investigation Branch (SIB). The Department has over the years increased the number of SIB units to 20. The main function of the SIB is to investigate the records of the dealers who try to evade the tax. The SIB takes up cases for investigation mostly referred to it, by the Department but sometimes works on information from other sources too. These units conduct surveys and scrutinize records and send detailed reports to the respective Assessing authorities.

In addition to running a special anti-evasion machinery, the Department issues circular letters to all the officers from time to time informing them of various measures of evasion and the *modus operandi* adopted by dealers in sales tax evasion.

Also, the Department instituted an award of a gold and a silver medal to two of its best officers in the grades of STO-II/STO/Assistant Commissioner for outstanding anti-evasion work. In addition, the Department procured a special fund from the Government to give cash awards to the officers who are able to seize goods of substantial value. These measures have, however, been discontinued after 1988-89.

Annexure - A.6.1
Location of Checkposts in Uttar Pradesh

A. Roadways 1. Deoria Tamkuhi Chauraha NHNo. 28 (about 347 km from Lucknow) Lar-Guthli Bazar Road, about 7km from Lar Balia Bharaul Varanasi-Balia Raod about 35km from Balia Chaura-Ghazipur Road, about 36km from Ghazipur Naubatpur (for coal) Varanasi Baghai (for Form 34) NH-2 (G.T. Road) Varanasi-Sahasram Road about 41km at the triangular towards Jamar Road NH-2 (G.T. Road) about 44km from Varanasi NH-2 (G.T. Road) about 44km from Varanasi NH-2 (G.T. Road) about 44km from Varanasi	
A. Roadways 1. Deoria Tamkuhi Chauraha NHNo. 28 (about 347 km from Lucknow) Lar-Guthli Bazar Road, about 7km from Lar Mehrauna Lar-Guthli Bazar Road, about 7km from Lar Naubatpur Varanasi-Balia Raod about 35km from Balia Chaura-Ghazipur Road, about 36km from Ghazipur Naubatpur (for coal) Naubatpur (for coal) NH-2 (G.T. Road) Varanasi-Sahasram Road about other than 41km at the triangular towards Jamar Road) NH-2 (G.T. Road) about 44km from Varanasi NH-2 (G.T. Road) about 44km from Varanasi	Border district
 Balia Bharaul Varanasi-Balia Raod about 35km from Balia Ghazipur Bara Chaura-Ghazipur Road, about 36km from Ghazipur Varanasi Naubatpur (for coal) Varanasi-Sahasram G.T. Road about 45km from Varanasi Varanasi Baghai (for Form 34) NH-2 (G.T. Road) Varanasi-Sahasram Road about other than 41km at the triangular towards Jamar Road) Varanasi Barauthi Kamraur (for cancellation of 	
 Ghazipur Bara Chaura-Ghazipur Road, about 36km from Ghazipur Varanasi Naubatpur (for coal) Varanasi-Sahasram G.T. Road about 45km from Varanasi Varanasi Baghai (for Form 34) NH-2 (G.T. Road) Varanasi-Sahasram Road about other than 41km at the triangular towards Jamar Road) Varanasi Barauthi Kamraur (for cancellation of NH-2 (G.T. Road) about 44km from Varanasi	2. Deoria
 Varanasi Naubatpur (for coal) Varanasi-Sahasram G.T. Road about 45km from Varanasi Varanasi Baghai (for Form 34) Varanasi Barauthi Kamraur (for cancellation of NH-2 (G.T. Road) Varanasi-Sahasram Road about other than 41km at the triangular towards Jamar Road) NH-2 (G.T. Road) about 44km from Varanasi	3. Balia
(for coal) from Varanasi 6. Varanasi Baghai (for Form 34) NH-2 (G.T. Road) Varanasi-Sahasram Road about other than 41km at the triangular towards Jamar Road) 7. Varanasi Barauthi Kamraur (for cancellation of	4. Ghazipur
Form 34) about other than 41km at the triangular towards Jamar Road) 7. Varanasi Barauthi Kamraur (for cancellation of	5. Varanasi
Kamraur (for cancellation of	6. Varanasi
transit passes)	7. Varanasi
8. Mirzapur Orimaur Ranitale-Pipri-Saigrauli Road about 25km from city.	3. Mirzapur
9. Mirzapur Drumandganj Kanyakumari-Riwa-Mirzapur road about 58km from Mirzapur on NH.7.). Mirzapur
10. Mirzapur Vindhamganj Duddhi-Vidhanganj Road about 18km from Duddhi	.0. Mirzapur
11. Allahabad Chaukhta Allahabad-Riwa Road about 46km from Allahabad	1. Allahabad
12. Banda Sitapur Karvi-Sitapur Road about 4km from Kari	2. Banda
13. Banda Naraini Panna-Ajayagarh Road about 37km from Banda Chauraha	3. Banda
14. Hamirpur Srinagar Kanpur-Sagar Road about 18km from Mahoba	4. Hamirpur
15. Hamirpur Kumehdora Chandla-Lohi Road about 5km from Mahoba	5. Hamirpur
16. Jhansi Raksa Jhansi-Shivpuri Road about 12km from Jhansi	6. Jhansi
17. Jhansi Ambavoy Jhansi-Gwalior Road about 16km from Jhansi	7. Jhansi

Annexure - A.6.1 (cont'd)

Location of Checkposts in Uttar Pradesh

18.	Jhansi	Deori Ma uranipur	Mauranipur-Chhatarpur Road about 15km from Mauranipur.
19.	Lalitpur	Masaura	NH-26 about 6km from Lalitpur
20.	Jalaun	Nil	
21.	Itawa	Udi	Itawa-Bhind Road about 11km from Itawa.
22.	Agra	Saiyan	Agra-Saiya-Dhaulpur NH Road about 28km from Agra.
23.	Agra	Fatepur Sikri	Agra-Fatehpur Sikri-Bharatpur Road about 36km from Agra.
24.	Agra	Kagarol	Agra-Jagner Road about 25km from Agra.
26.	Agra	Achnera	Agra-Achnera-Bharatpur Road about 35km from Agra.
27.	Mathura	Kotvan	Agra-Kosikalan-Delhi Road about 9km from Kosikalan.
28.	Mathura	Nandgaon	Kaga-Kosikalan Road about 1km from Nandgaon.
29.	Mathura	Saunkh	Mathura-Keemhrer road about 1km from Saunkh.
30.	Mathura	Mugarra	Agra-Mathura-Bharatpur Road about 20km from Mathura.
31.	Mathura	Govardhan	Mathura-Deeng Road about 1km from Govardhan.
32.	Aligarh	Hamidpur	Aligarh-Jewar Road about 8km from Bridge Yammuna.
33.	Ghaziabad	Mohan Nagar	Delhi-Ghaziabad G.T.Road about 4km from Ghaziabad.
34.	Ghaziabad	Vijaya Nagar	Delhi-Ghaziabad G.T. Road at Bye-pass crossing about 3km from Delhi.
35.	Ghaziabad	Transport Nagar	Delhi-Ghaziabad G.T. Road about 9km from Ghaziabad.
36.	Ghaziabad	Maharajpur	UPSIDC Road about 6km from Mohan Nagar

Annexure - A.6.1 (cont'd)

Location of Checkposts in Uttar Pradesh

36A	Ghaziabad	Loni	Saharanpur-Loni-Delhi Road about 21km from Bagpat.
37.	Ghaziabad	Kulesra Dadri	NOIDA-Dadra Road close to Kulesra
38.	Ghaziabad	Sahibabad (Karkarapul)	Sahibabad Industrial Area about 6km from Mohan Nagar.
39.	Ghaziabad	Bhopura	Mohan Nagar-Loni Road about 5km from Mohan Nagar
39A	Ghaziabad	Bhoyapura	Delhi Link Road about 6km from Mohan Nagar
40.	Ghaziabad	Indrapuri	Delhi-Yamuna Road about 25km from Ghaziabad
41.	Muzaffar Nagar	Kairana	Muzaffar Nagar-Kairana-Sonipat Road about 1km from Kairana.
42.	Saharanpur	Sarsawan	Saharanpur-Yamuna Nagar-Ambala Road 15km from Saharanpur.
43.	Dehradun	Kulhal	Dehradun-Shimla Road about 13km Herbertpur
44.	Chamoli	Nil	Snow-bound border area.
45.	Pithoragarh	Nil	Snow-bound border area.
46.	Nainital	Banbasa	Canal Colony Road about 55km from Pilibhit.
47.	Lakhimpur Khiri	Bam Nagar	Bam Nagar-Khajuria Road Palia crossing about 21km from Palia.
48.	Lakhimpur Khiri	Gaurifanta	Gaurifanta-Dhanganhi Road about 127km from Khiri.
49.	Bahrainch	Rupaideeha	Nanpara-Nepalganj Road about 18km from Nanpara.
50.	Gonda	Nil	No substantial trade activity and proper border road link.
51.	Basti	Nil	No substantial trade activity and proper border road link.
52.	Gorakhpur	Sonauli	Gorakhpur-Sonauli Road about 95km from Gorakhpur.

Location of Checkposts in Uttar Pradesh

B. Railway Checkposts* 1. Lucknow 2. Kanpur 3. Allahabad 4. Varanasi 5. Agra 6. Ghaziabad 7. Magazia

- 7. Meerut.

^{*} Not recognised by the Act. Posted by the Department Only.

Annexure - A.6.2

Inflow of Major Goods Through Checkposts in Uttar Pradesh

Region	Checkpost	Commodities			
Agra	Kotvan	Gravel, mustard oil, steel tubes, general merchandise (Parchun),			
	Saiyan	Oil, stones, general merchandise, shoes, jaggery,			
	Fatehpur-	Mustard oil, vanaspati ghee, stones, detergent			
	Sikri	soap			
	Achnera	Hides and skins, mustard oil			
	Shamsabad	Oilseeds, machinery, chemicals			
	Kagarol	Oilseeds, machinery, chemicals			
	Mugarra	Stones, cement, lime, oilseeds, hides and skins			
	Nandgaon	Mustard, arhar, stones			
	Govardhan	Chemicals, mustard oil, marble chips			
Aligarh	Udi	Foodgrains, oilseeds, potatoes, jaggery			
	Hamidpur	Gravel, stones, mustard			
Allahabad	Chaukhta	Cement, lime, coal, medicines, wood, coconut, electrical goods			
	Ambavoy	General merchandise, iron scrap			
	Masaura	Iron, coal, timber, S.S. scrap			
	Naraini	Coal, lime, stones, cement, cloth, foodgrain			
	Sita Pur	Cement, lime, coal, lime stone			
	Devri	Coal, stones, lime, cement			
	Sri Nagar Kumehdora	Coal, general merchandise, iron scrap Coal, foodgrains, oilseeds, <i>kirana</i> , medicines, lime, stone, iron			
Gorakhpur	Rupaideeha	Foodgrains, oilseeds, timber			
Octakniput	Mehrauna	Coal, iron, scrap			
	Sonauli	Gravel, daily use items			
	Tamkuhiraj	Coal, tea, wood, plywood, general merchandise, foodgrains,			
	ramamaj	motor parts			
Barielly	Banbasa	Timber, coal, masoor, rice bran			
Ghaziabad	Mohan Nagar	Foodgrains, machinery, paper, cloth, iron, cement, vegetables chemicals			
	Loni	Electrical goods, waste paper, pulses, kirana, gravel			
	Kulesera	Motor parts, picture tubes, T.V. and their parts, cables, polyester film			
	T.P. Nagar	Coal, tea, hosiery, readymade garments			
	Maharajpur	Electronic goods, coal, rice, plastic grains, chemicals,			
	Karkarapur	T.V.parts, electronic goods, cycle parts, waste paper			
	Indrapuri	Medicines, oil, graval			
	Bhopura	Coal, rice, pulses			
	Bhoyapur	Gravel, stones, packing material, picture tubes, electronic			
	Vijay Nagar	goods Medicines, oil, gravel			

Annexure - A.6.2 (cont'd)

Inflow of Major Goods Through Checkposts in Uttar Pradesh

Saharanpur	Sarsava Kairana	Woolen goods, iron goods, hardware, jaggery, cloth, wheat Gypsum powder, waste paper, scrap		
	Kulhal	Lime, stones, cement, vegetables		
Varanasi	Naubatpur	Coal		
	Bharauli	Coal, tea, supari		
	Drummond Ganj	Cement, stones, lime.		
	Bara	Coal, gravel		
Meerut	Gauripur	Machinery parts, cycle parts, jaggery, foodgrains, coal, khandsari		
Allahabad	Kuangaon	Lime, cement, coal		

Source: Office of the Commissioner of Sales Tax, Lucknow.

Performance of the Checkposts and Mobile Squads: A Statistical Analysis

This annexure presents an analysis of the performance of the checkposts as well as of the mobile squads through Analysis of Variance (ANOVA) for the number of vehicles checked and the proportion of vehicles found to be defaulters.

Let X denote the number of total vehicles checked and Y denote the percentage of defaulting vehicles out of total checked vehicles at a particular checkpost or by a mobile squad. It is reasonable to assume that Y remains constant over time. If there are striking differences in the proportion of the defaulting vehicles, the average value of Y may vary across checkpost/mobile squad but remains constant over time for the given checkpost/mobile squad. If there is a drift in efficiency level in a particular checkposts/mobile squad, due to under-staffing or any other factor, the average value of Y will decline. A secular decline in Y would, therefore, indicate a fall in the efficiency of the checkpost or the mobile squad.

The exercise of analysis of variance for the checkposts data related to six quarters reveals that out of a total sum of squares of 26836, 4029 (i.e. 15.1 per cent) was explained as variations between groups (within quarters) and 22807 was explained by variations within checkposts (Table 1). The F-value for checking the significance of variance within checkposts works out to be 0.87 for F-distribution with (210, 215) degree of freedom. This value is not significant. But on the other hand, the F-Statistics for testing the variation over the quarters works out to be 6.4 and for F with 1215 (200, 215) significant at 5 per cent level but not at one per cent level. Hence, there is statistical evidence to suspect that there has been a secular change in the efficiency of the checkposts over the quarters. The results get further support if we carry out an ordinary least square regression (OLS) of y on dummies for different quarters (Table 2).

Similar conclusion could be drawn for the mobile squads. The results presented in Tables 3 and 4, suggest that across the mobile squads, efficiency levels vary. However, over time, there is no significant change in average efficiency of mobile squads. Thus, it is seen that some squads are performing better but there is no systematic variation in the efficiency of mobile squads over time or across the squads.

Table 1

Unconditional ANOVA (no Regressors)
For Vehicles Found Defaulters and those
Passing through Checkposts Carrying Taxable Goods)

Source	Variation	Degree of freedom	Mean square
Between	4029.65	5	805.93
Within	22807.20	210	108.61
Total	26836.85	215	124.82

Table 2

Results of OLS for Ratio of Defaulters to Total Vehicles
Carrying Taxable Goods (Y) on Total Vehicles
Carrying Taxable Goods(N) Including
Group Dummies of Checkposts

Source	Variation	Degree of freedom	Mean square
Regression	7388.37	6	1231.39
Residual	19448.48	209	93.05
Total	26836.85	215	124.82
R-squared	0.28	Adjusted R-sqd.	0.25
Std. Error	9.65	R-squared	19448.48
Observations	216	Std.Dev.of Y	11.17
Variable N	Coefficient .039396	Standard error .006557	t-ratio 6.008

Table 3

Unconditional ANOVA (No regressors)

For Vehicles Found Defaulters by

Mobile Squads and those

Carrying Taxable Goods

Source	Variation	Degree of freedom	Mean square
Between	9798285.49	11	890753.23
Within	2101579450.82	553	3800324.50
Total	2111377736.31	564	3743577.55

Table 4

Results of OLS for Ratio of Defaulters to Total Vehicles

Carrying Taxable Goods(Y) on Total Vehicles
Carrying Taxable Goods (N) Including
Group Dummies for Mobile Squads

Source	Variation	Degree of freedom	Mean square
Regression	993014857.16	12	82751238.10
Residual	1118362879.15	552	2026019.71
Total	2111377736.31	564	3743577.55
R-squared	0.47	Adjusted R-sqd.	0.46
Std. Error	1423.38	R-squd.	1118362879.15
Observations	565	Std. Dev. of Y	1934.83
Variable N	Coefficient 0.143003	Standard error 0.006491	t-ratio 22.029

Chapter 7

REFORMING ENFORCEMENT ORGANISATION

The organisation for enforcement of sales tax has been in existence for a fairly long period. During this period it has expanded its activities through checkposts, mobile squads and also through the Special Investigation Branch (SIB). However, an evaluation of performance of various anti-evasion activities of the Department as shown in Chapter 6 and an analysis of the *modus operandi* of evasion of sales tax as well as of flow of goods in the State given in Chapter 5 suggest that there are several weaknesses in the existing system which call for some reforms in the enforcement organisation.

Weaknesses of the Existing Organisation

The Study Team feels that the existing enforcement organisation has the following weaknesses:

- i. Inadequate verification for the issue of registration certificate: The procedures laid down for the issuance of the Registration Certificate (RC) requires that the applicant dealer submits Form-12 giving details of business activity as well as his own identification. The provisions of the law require that the details of the application form are verified by the officer concerned. However, the Study Team feels that this work is not given due emphasis. The enquiry is performed perfunctorily. The "bogus dealers", therefore, enter into the system for want of adequate verification.
- ii. Lack of knowledge of stop-filers: Once the dealer is registered with the Department, it is essential to keep track of his timely submission of return and payment of tax due. In fact, one of the most important weaknesses of the system is that the Department lacks knowledge of stop-filers. Since stop-filers cause misuse of documentations (i.e., various Forms issued by the Department are used to cause evasion of tax), it is essential that the Department maintains an up-to-date computerised master file for all the dealers to have an immediate knowledge of such stop-filers who are instrumental in causing tax evasion.

^{1.} Stop-filers are those dealers who are registered with the Department but stop filing returns and making timely payments. It is common knowledge that immediate action against stop-filers is very fruitful.

when there is deterrent penalty. However, the existing penalty structure of the sales tax system in Uttar Pradesh is simple. The rates, as presented in Annexure-A.7.1, are extremely low; specially when the penalties are specific. According to the current market rate of interest, the prevailing penalty rates for various offences are so low that these could in fact have no effect on non-compliance of tax.

iv. Lack of requisite trained staff and incentives: An important issue with respect to personnel is the lack of proper training. As in most States, tax officials in Uttar. Pradesh too lack the required training in assessment, audit, interpretation of the law as well as process and procedures of enforcement. Without having a firm grip over these areas, these officials cannot perform their jobs efficiently. Although officers are given initial training prior to their joining the services, this training is not adequate enough to enable them to understand the jobs expected of them. Also, there are no incentives for taking special pains to curb or unearth evasion of tax. As explained in Chapter 6, the incentive scheme which existed earlier has been abandoned. Experience of tax administration in various countries suggests that in the event of tax officials not receiving sufficient incentives, they find a second job, exhibit low morale, or become susceptible to bribes.

v. Misallocation of the staff: A great deal of the time and energy of tax officers is allocated to full assessment of all the registered dealers, whether large or small. A thorough assessment of all the small and medium dealers takes a considerable amount of time of the officers concerned. Hence, the time spent on surveys and on other anti-evasion activities is simply not available. Also, this causes arrears in assessment.

Proposed Reforms

In view of the above weaknesses in the existing organisation for enforcement, we recommend the following reforms:

i. Strict scrutiny of dealers seeking registration: As the operation of the tax begins with the registration of a dealer, the scrutiny of dealers seeking registration with the Department needs to be tightened. That is, the procedure to grant RC should be so changed that there is a very thorough verification. Although the law requires that a dealer wishing to get himself registered should submit an application in the prescribed Form and that the officer should verify the information (i.e., the identity of the dealer, his source of livelihood before the commencement of the present business, his financial position and his local and permanent address, etc.), in practice the officer concerned

does not spend enough time to establish the bonafides of the dealer. In fact, the requirement of the law that the dealer may also be called upon to furnish security, is also not fulfilled in most cases.

The Reports of the Comptroller and Auditor General of India (CAG) have time and again pointed out that the procedure of granting registration has not been followed. These Reports point out that at Gorakhpur, a registered dealer was granted RC without necessary verification. Later, on enquiry, the dealer was not traceable, nor could the proper tax be collected from him.² Similarly, the RC was issued in Bareilly withou, a survey of the status of the dealer. This resulted in the misuse of the RC by the dealer who made heavy purchases of various commodities. On enquiry, the dealer was found to be non-existent and tax could not be realised from the registered dealer. Also, in Muzaffar Nagar and Sultanpur it is reported that the RC was issued without observing the prescribed procedures. It has been pointed out that due to non-observance of the prescribed procedures regarding grant of RC and issuance of the prescribed Form, the Government was put to a loss of Rs.60 lakh.³

With a view to checking the entrance of a dealer into the stream of registered dealers, the Study Team strongly recommends that a system of double-check be followed before an RC is issued. The double-check could be through two agencies. First, the existing system of verifying the bonafides of the dealers could be retained to have one check. Secondly, the *new check* could be through a regional agency of a "range". The application for registration would go to both these agencies. Each one of these should be required to send a report on the bonafides of the dealer. Only when both the agencies approve of the bonafides of the dealer, an RC should be issued. In the event of the Regional Agency not giving concurrence the RC must be denied to the dealer. Such a double check would stop the entrance of "bogus dealers" into the stream of registered dealers.

^{2.} Government of Uttar Pradesh, Report of the Comptroller and Auditor General of India for the Year 1983-84, (Revenue Receipts), Lucknow, 1985, Pp.31-32.

^{3.} Government of Uttar Pradesh, Report of the Comptroller and Auditor General of India for the Year 1985-86, (Revenue Receipts), Lucknow, p.20.

^{4.} Until last year, for the whole of the State of West Bengal, this second agency was in operation. It was known as "Central Section".

ii. Restoration of market surveys: Whereas it is important that the unscrupulous dealer does not get an RC, it is also important to see that all the potentially taxable dealers are registered and pay the due tax. However, the Study Team feels that the total number of dealers presently registered with the Department does not indicate capturing all the potential taxable dealers of the system. The trend of registered dealers in Uttar Pradesh during 1977-78 to 1990-91, as given in Table 7.1, indicates that the number of dealers in the State has been more or less static over the period. Whereas there were 2,42,400 dealers in 1977-78, it declined to 2,14,957 in 1982-83. It increased to 2,15,398 in 1986-87 and to 2,61,077 in 1990-91. Also, the marginal dealers have declined considerably. This is mainly due to the abandoning of the general market survey programmes. The declining trend of registered dealers raises doubts regarding the efficacy of the system. It is, therefore, extremely important, that market surveys (which were stopped in 1990) are restored⁵ and conducted with complete administrative and political support to unearth all the potential dealers.

iii. Providing each dealer with a TIN: As of today, the registration number of a dealer is given separately for the General Sales Tax (GST) and independently for the Central Sales Tax (CST). It is just not possible to verify the activities of the same dealer when these are related to two different Acts. Also, there is no co-ordination with the other taxes in the country. To begin with, the Department must provide just one registration number to all the dealers, whether under the GST or under the CST.⁶ This could be called a Tax Identification Number (TIN). This would provide the Department with a basic source to maintain one master file (both for the GST and the CST) for each dealer. Also, in the long-run, as recommended by the Tax Reforms Committee,⁷ the same TIN could be used for the other commodity taxes too. The TIN could be provided as follows:

\$ & @ * **

The first box (\$) would refer to the division, the second (&) to the unit of administration (circle, etc.,), the third (@) would contain commodity codes, the fourth (*) would refer to the rate of tax on the commodity and the last box (**) would indicate

^{5.} Refer Chapter 6.

^{6.} An irony of the present system is that the Department is unaware of the total number of dealers (for the GST and CST, avoiding duplicate counting).

^{7.} Government of India, Ministry of Finance, Department of Revenue, (1992) Tax Reforms Committee, Final Report Part-I; Chairman: Professor Raja J. Chelliah.

Table 7.1
Structure of Traders and Sales Tax Collection
According to Turnover

(Number)

Turnover Slab (Rs. '000)	197	7-78	198		1986	5-87	1990-91		
(RS. 000)	Asse- ssees	Tax paid (Rs. crore)	Asse- ssees	Tax paid (Rs. crore)	Asse- ssees	Tax paid (Rs. crore)	Asse- ssees	Tax paid (Rs. crore)	
Less than 50	129361	9.70	67397	8.31	44654	5.02	49703	7.59	
	(53.4)	(4.6)	(31.4)	(2.2)	(20.7)	(0.7)	(19.1)	(0.6)	
50 - 80	37186	6.88	42767	9.07	33360	8.60	38692	10.13	
	(15.3)	(3.3)	(19.9)	(2.4)	(15.5)	(1.2)	(14.8)	(0.8)	
80 - 125	24735	8.43	33985	12.85	37650	13.61	45222	16.46	
	(10.2)	(4.0)	(15.8)	(3.4)	(17.5)	(1.9)	(17.3)	(1.3)	
125 - 200	19303	10.86	25364	16.63	32893	20.78	42825	27.85	
	(8.0)	(5.1)	(11.8)	(4.4)	(15.3)	(2.9)	(16.4)	(2.2)	
200 - 500	14995	15.77	21060	22.67	28763	31.52	35651	44.31	
	(6.2)	(7.5)	(9.8)	(6.0)	(13.3)	(4.4)	(13.7)	(3.5)	
500 - 1000	8490	16.72	11669	25.70	17730	41.55	22508	62.03	
	(3.5)	(7.9)	(5.4)	(6.8)	(8.2)	(5.8)	(8.6)	(4.9)	
1000 - 2500	4956	19.87	7424	33.63	11155	54.45	14064	75.95	
	(2.0)	(9.4)	(3.56)	(8.9)	(5.2)	(7.6)	(5.4)	(6.0)	
2500 - 5000	2092 (0.9)	17.26 (8.2)	3297 (1.5)	38.16 (10.12)	5113 (2.4)	63.05 (8.8)	6032 (2.3)	106.34 (8.4)	
More than 5000	1282	105.30	1994	210.86	4080	477.85	6320	915.27	
	(0.5)	(50.00)	(0.9)	55.8	(1.9)	(66.7)	(2.4)	(72.3)	
Total	242400	210.79	214957	377.88	215398	716.43	261077	1265.93	

Note: Figures within parentheses are percentage to total.

Source: Same as Table 4.1.

the registration number of the dealer. As this file will be maintained in the computer, the information on dealers as they are registered and on any changes in the unit would be regularly sent to the computer centre by the concerned units (such as a circle or ward or sector).

iv. Efficiency in assessment of dealers: An important reform of the enforcement of the tax is related to efficiency in the assessment of all the registered dealers. The trend of arrears in assessment, as given in Table 7.2, shows that there is considerable delay in completing the assessment of all the dealers in the State. The details of break-up of arrears, as given in Table 7.3, show that most of the cases are assessed after three years. There are about 20 per cent of the cases that take about five years to be assessed. Such a long gap in assessment enables 'bogus dealers' to get into the system and misuse 'declarations'. It is, therefore, extremely important to have an efficient and quick assessment of all the dealers. The assessment must be attempted immediately after the expiry of the year of filing the return. This would unearth all the 'bogus dealers'.

v. Establishing inter-State investigation cell: A great deal of evasion takes place through bogus inter-State sales and especially through exports to Nepal. The Study Team has examined these claims and found that in most cases these are incorrect transactions. The documents are also found to be forged. It would, therefore, be useful to establish an Inter-State Investigation Cell (ISIC). The ISIC would be able to check all the aspects related to exports to a neighbouring country as also the inter-State transactions to different States in the country. Such an organisation is already operative in States like Karnataka and Tamil Nadu.

vi. Establishment of a legal cell: The existing organisation of the Enforcement Wing has normally gone in for compounding of the penalty. There is little or no attempt either to bring the offenders to a court of laws under the existing rules or to prosecute them. Hence, the dealers are not bothered about the existing provisions of penalty or prosecution. This is mainly for two reasons. First, once prosecution is launched and the case is taken up for hearing, the accused invariably contests the prosecution. This is followed by several adjournments on some pretext or the other. The prosecution officer and the witness have to spare a good deal of time to attend to the court proceedings. This implies stagnation of the progress of other work of the assessing authorities. The assessing authorities, therefore, have become averse to attempting prosecution and turn to the easy way of compounding the offences. Secondly, the Departmental officers do not possess sufficient knowledge either of law or of administrative procedures to prepare the proper charge-sheet for a successful

Table 7.2

Frends in Arrears in Assessment

Year		Number	of cases (la	kh)
	Arrears at the beginn- ing of the year	New cases during the year	Cases assessed during the year	Balance arrears at the end of the year
1970-71	1.57	2.01	1.57	2.01
1971-72	2.01	2.21	1.61	2.61
1972-73	2.61	2.34	1.92	3.03
1973-74	3.03	2.38	2.17	3.24
1974-75	3.24	2.62	2.30	3.56
1975-76	3.56	3.07	2.43	4.20
1976-77	4.20	2.86	2.81	4.25
1977-78	4.25	3.45	3.12	4.58
1978-79	4.58	3.48	3.68	4.38
1979-80	4.38	2.95	3.67	3.66
1980-81	3.66	3.07	3.17	3.56
1981-82	3.56	3.05	2.90	3.71
1982-83	3.71	3.07	3.03	3.75
1983-84	3.75	2.9 3	2.56	4,17
1984-85	4.17	2.87	1.75	5.29
1985-86	5.29	3.29	2.23	6.35
1986-87	6.35	3.26	2.64	6.97
1987-88	6.97	3.48	3.23	7.22
1988-89	7.22	3.64	3.44	7.42
1989-90	7.42	4.10	4.10	7.42
1990-91	7.42	4.31	5.28	6.45

Table 7.3

Yearwise Disposal of Tax Assessment Cases: 1974-75 to 1990-91
(Number of cases)

	Till 1969- 70	1970- 71	1971- 72	1972- 73	74	75	76	7 7	78	79	80	81	1981- 82	1982- 83	1983- 84	1984- 85	1985- 86	1986- 87	1987- 88	1988- 89	1989- 90
74-75	23491	78646	42396	44908	31882																
75-76				40862	42363	41745															
76-77	7			102384	53798	52215	34040														
77-78	3			29541	109084	76350	47590	41020													
78-79)				23174	108213	90149	78625	62533												
79-80)					24138	97068	108805	73465	56388	ı						•				
80-81	l						15821	61761	105092	81531	48759										
31-82	2							13680	54640			62565									
82-83	3								13830			78588									
83-84	4									13494		57030		77701	•						
84-8	5										14888	81095		27993	19612						
85-8	6											14634	122916		32924	11972					
86-8	7												19750	168672		17317	13286				
87-8	8													23863	187871	71539	22452	11234			
8-88	9														23439	190137	80197	31373	12476		
989-9	0															25381	195568	105383	61116	15762	
90-9	1																29353	185128	99023	106510	1007

prosecution. The case normally goes in favour of the accused. The Study Team has noted that most of the cases are lost in the Court for want of proper presentation of facts, evidence and of proper arguments; or they end in light punishment. Generally, even the cases which are supported by material evidence and facts, have failed in the absence of proper legal guidance to the Department. Thus, the Department has been able to get little for its efforts in this regard. It is, therefore, strongly recommended that the Enforcement Wing should have a Legal Cell attached to the Headquarters. Whenever prosecution cases are taken up by the Enforcement Wing, the cases should be handed over to the Legal Cell for filing charge-sheets and conducting trials.

vii. Establishment of police wing: An organisational problem concerning prosecutions relates to police assistance required by the Wing. This is important in cases of search and seizure as well as for the working of the mobile squads and checkposts. As the existing Enforcement Wing does not have any assistance from the police within the Department, they have to depend upon the Police Department. Normally, these persons do not take the tax matters in the same spirit as the persons from the Enforcement Wing do. Also, the police personnel are not properly trained to take up tax cases. It is, therefore, recommended that the Enforcement Wing should be reorganised to have a Police Cell to assist in their work. This Cell should be headed by an officer of the rank of a DIG. But the work of the Wing should be under the control of the Commissioner of Sales Tax. Police Department personnels working under the DIG should be especially trained to take up tax matters before they are sent to the Enforcement Wing. They should, however, continue to be in the Police Department for the purpose of their service. Presently, an IPS officer is posted at Kanpur [as Deputy Commissioner (SIB)] only. Nowhere else has the department employed the services of police personnel. In this context it is useful to note that the experience of the West Bengal Government is encouraging. The Bureau of Investigation in that State has been provided with a Police Wing headed by a DIG/WB. The police personnel help the Bureau officials as and when required and conduct the prosecution cases under IPC/CrPC, as referred to by the Bureau of Investigation. Also, similar help is available to the Enforcement Wing in Punjab, where the Excise and Taxation Department has its own police force. In Uttar Pradesh, such police assistance is all the more essential because of concerted resistance from the dealers to all types of surveys by the Department. At many sensitive places police assistance is denied by the city administration on the ground of maintenance of law and order. This affects the efficiency of the Departmental working.

viii. Providing requisite infrastructure facilities at the checkposts and for the mobile squads: Checkposts have been set-up to monitor the flow of goods into the State. It is, however, important that all the checkposts are provided with requisite facilities to enable them to perform their functions. Unfortunately, as explained in Chapter 6 (Table 6.3), most of the checkposts do not have godowns, parking places, platforms for physical verification, means of communication and transportation, and strong rooms for keeping cash. In the absence of these facilities, checkposts cannot perform their tasks efficiently. In addition, there are no arrangements for residential quarters or hostel or any mess for the staff attending duty at odd hours. In most cases, telephone and office vehicles are also not available. The Study Team feels that such facilities are essential at all the checkposts.

The weigh-bridge is crucial to a proper examination of the vehicles. Weighing of vehicles gives a clue to under-valuation or misdeclaration of goods. Many States have, therefore, provided checkposts with weigh-bridges. However, it is observed that these bridges when owned by the Department go out-of-order for want of proper maintenance. On many occasions, various problems of spares and official sanction for purchase crop up, which do not allow these bridges to be kept fully operational. Hence, as practised in Gujarat, these bridges should be owned by private personnel. The Department could simply assure them sufficient business by asking most of the vehicles to be weighed. Thus, the officer on duty gets an approximate idea of the contents of consignment and the owner of the bridges gets sufficient business. Hence, the owner has an incentive to keep the bridges up to the mark. This practice could prove beneficial in keeping track of the correctness of the goods declared by the transporter.

ix. Provision of adequate staff at the checkposts: In addition to the infra-structural facilities, most of the checkposts do not have adequate staff to perform their functions properly. As shown in Table 6.2, at many of the checkposts even the sanctioned staff is not made available. Consequently, it takes three to four hours for a vehicle to pass through these posts, due to overcrowding and long queues of incoming and outgoing vehicles. For a proper functioning of the checkposts it is essential that an adequate number of personnel are posted at the checkposts, based on an Organisation and Methods (O and M) Study for each of the activities. It is recommended that the office of the Commissioner of Sales Tax should set-up an ad hoc O and M group from time to time to ascertain personnel requirements for all the areas related to functioning of the checkposts.

x. Suitable location of checkposts: In several cases the checkposts are located at a point from where diversion of trade is not plausible. However, the Study Team observed that at some important checkposts, the location decided by the Department needs to be reviewed. We illustrate below the case of Mohan Nagar checkpost which is one of the most important gateways to Uttar Pradesh from Delhi. Also, this is where the Department is planning to have computer facilities.

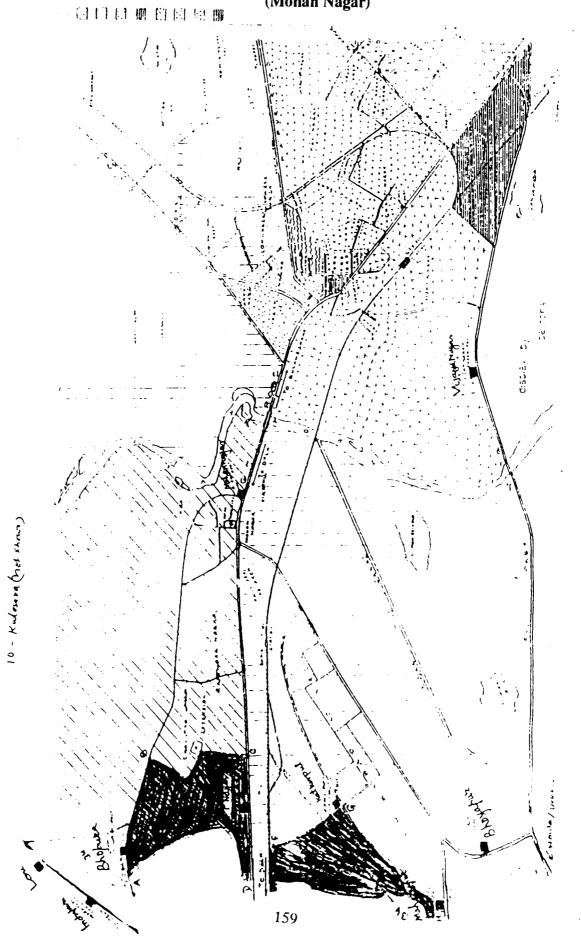
The present location of the checkpost of Mohan Nagar, as shown in Exhibit 7.1, is such that a vast area is not serviced either by Transport Nagar checkpost or by Karkarapul checkpost. This area is shown in dark shad. Hence, in these areas there is no provision of checking of goods imported from Delhi. It has been noticed that a large number of trucks enter UP from these areas and unload goods at this place. These goods are re-transported as intra-State movement of goods in Uttar Pradesh. At Mohan Nagar checkpost these goods are shown as local movement. It is necessary that the location of checkpost is determined after carefully considering possibilities of evasion through uncovered areas.

xi. Creation of an independent unit for physical verification: With a view to having a proper check on activities related to evasion of tax, it is essential to have physical verification of the vehicles, as and when necessary. Adequate facilities are required for this purpose at the checkposts. This includes necessary manpower and infrastructure such as platform, shed, weigh-bridges and parking site. Palledars (workers) are also required for unloading and loading. Similarly, godowns are necessary to keep the seized goods. In addition to these facilities, an important factor is to have trained staff to undertake physical verification, which is done as a rule by the officers. They are required in sufficient number since the physical verification of a vehicle takes 4 to 5 hours. Due to lack of adequate staff only 2 to 3 per cent of the vehicles are checked. It is felt that at least 10 per cent of the vehicles carrying mixed goods need to be physically verified. All such vehicles normally mis-declare their contents.

The Study Team observed that the shift officers remain extremely busy and cannot spare sufficient time for physical verification. Hence, they avoid undertaking any physical verification beyond the required number. It is recommended that the task of physical verification be separated from the routine work of the checkpost officers. For this purpose a special Physical Verification (PV) team comprising officers and associates be installed at all the checkposts or at important checkposts on a rotation basis. Such an experiment attempted at

EXHIBIT 7.1

Illustrative Case of Problems in Deciding the Location of Checkposts (Mohan Nagar)



Gauripur (Meerut) checkpost has had exemplary results. The data given in Table 7.4 show that it had appreciably increased the collections at the checkpost.

xii. Reforms in documentation: A large number of Forms have been prescribed under the Sales Tax Rules. The objectives of these forms are (a) to ascertain the bonafides of the dealer entering into a transaction; (b) to enable the Assessing authority to be in the know of these transactions; and (c) to pinpoint the tax liability of a particular transaction.

Various Forms for documentation currently in use specifically for enforcement of the tax⁸ are given in Annexure-A.7.2. In totality, the number of Forms required to be used in the system is stupendous. Such requirement both time consuming and expensive for the dealers. On many occasions these Forms have been misused by the dealers for evading the payment of tax. Hence, the number of Forms should be as minimal as possible. We recommend the following reforms in the existing Forms:

Form-III-B

This Form could be abolished. The scheme of our structural reforms (Chapter 4) provides for set-off for the tax paid on inputs. Hence, this Form would automatically be redundant.

Form-III-C

The Forms in this series were introduced for the goods taxed at the first purchase. The idea was to minimise the task of cross-verification of transactions among various circles, especially those located at distant places. However, it is observed that neither the Departmental officers nor the dealers are very clear about their proper use. On many occasions erroneous decisions have been taken by the officers.

^{8.} There are some documentation requirements under assessment of tax (returns), recovery of tax, as well as for the procedures of appeals. We are not examining these Forms, for our attention is solely on Forms related to enforcement.

Table 7.4

Revenue Effect of Independent Physical Verification Unit (A Case Study of Gauripur Checkpost)

	Year		Per cent - change
	Month	1989-90	1990-91
1990			
April,	21413	81621	281.01
May,	56656	286254	405.24
June,	47551	51939	9.23
July,	9170	162424	1671.25
August,	269205	39165	-85.45
September,	161458	34050	-78.91
October,	37904	729 5	-80.75
November,	119968	157930 *	31.64
December,	75073	290781 *	287.33
1991			
January,	61680	117236	89.52
February,	187907	96543	-48.62
March,	77593	74740	-3.68

Note: * The months marked with asterisk had special arrangement for Physical Verification Team at the checkpost.

Source: Office of the Deputy Commissioner (E), Meerut.

In addition, the dealers misuse these Forms and avoid payment of tax. They manipulate the value on the original copy to suppress tax liability. Keeping in view the large size of the State and of the number of transactions, cross-verification of all the transactions is practically impossible. Hence, we recommended retention of only two Forms, namely, Form-III-C(1) and III-C(2). Both these Forms would cover the transactions as shown in Table 7.5.

Form-31

Form-31 is a declaratory Form used for import of goods into the State by the dealer. It is observed that the work load of the Department increases due to administration of a large number of such Forms. Hence, applying this Form to all the imports is not useful in terms of cost-benefit analysis. We propose that the requirement of this Form be curtailed to commodities yielding less than one per cent of sales tax revenue. The Form may be mandatory for these recommended commodities only (Table 7.6).

Form-32

This Form may be abolished. All non-dealer residents of the State must have freedom to import goods into the State from within the country.

Form-35

This is a trip sheet on which the carrier driver/owner declares the specification of the consignment being carried duly signed by him. It is supposed to be filled-in and authenticated by the driver/owner of the carrier. However, the Study Team observed that these are in fact filled-in by some professional writers whose shops are at the checkposts. At many of the busy checkposts they act as agents to arrange for the passing of vehicle without due Forms. We recommend that Form-35 be abolished.

xiii. Cross-verification of documents: One of the most important tasks of tax administration relates to cross- verification of transactions. The existing system for such cross- verification is to collect all the declarations on Form-31 at the checkposts and to send them (through the mechanism shown in Annexure-A.7.3) to the respective Assessing authorities. However, the Study Team observed that despite the receipt of the

Table 7.5

Applications of Forms III-C(1) and III-C(2)

Type of transaction	Issued		Form
	by	to	
Own Purchases:			
a. First purchase	Purchaser	Seller	III-C(1)
b. Second or subsequent purchase	Seller	Purchaser	III-C(2)
 Purchases through agent in the State 	Purchasing principal	Agent	III-C(2)
d. Local purchasing agent to principal dealer on outside State purchase	purchaser Purchasing principal	Agent	III-C(1)
e. Out of State purchase	Inter-State		No Form
Own Sales:			
a. Second or subsequent	Seller	Purchaser	III-C(2)
sale	C-II		III C(1)
b. Sale of imported/ manufactured goods	Seller		III-C(1)
c. Sale of imported/ manufactured goods through selling agent d. Second or subsequent sale by selling agent	Selling agent	Principal	III-C(2)
Sales on Commission Basis:			
 a. On receipt of goods (imported/manufactured) from principal dealer for first sale 	Agent	Principal	III-C(1)
b. On receipt of goods from principal dealer for second or subsequent sale	Principal	Agent	III-C(2)
Purchases on Commission Basis: a. First purchase b. Second subsequent purchases	Agent Seller	Seller Agent	III-C(1) III-C(2)

Table 7.6

Commodities Recommended for Use of Form-31

- -----
 - 1. Foodgrains
 - 2. Cement
 - 3. Medicines & pharmaceutical preparations
 - 4. Chemical fertilisers
 - 5. Motor vehicles, motor tyres & tubes
 - 6. Iron & steel
 - 7. Electrical equipments, plants & accessories
 - 8. Vanaspati including refined coconut oil
 - 9. Bricks
 - 10. Spirits & spirituous liquor
 - 11. Machinery & spare parts
 - 12. Motor cycles, scooters & accessories
 - 13. Kerosene oil
 - 14. Kirana
 - 15. Aluminium ware
 - 16. All lubricants
 - 17. Coal
 - 18. Electric goods & appliances
 - 19. Gur
 - 20. Tea & coffee
 - 21. Footwear
 - 22. Washing soap & other washing material
 - 23. Chemicals
 - 24. Cotton yarns
 - 25. Bicycles, tricycles & accessories
 - 26. Woods & timber of all kinds

Forms in the office of the Assessing authority, these are not properly used by them. It is also noticed that the officers hardly have any time to look into the details of these Forms. This is true of most of the units.

It is, therefore, recommended that a system of computerisation be introduced to take care of such verification. As presently being done in Karnataka, a statement of sales and purchase of all the concerned dealers could be prepared on the lines shown in Exhibit 7.2. Such a statement could obviously be used by the assessing authority.

To begin with, details of sales and purchase by large dealers with a turnover of over Rs.3 lakh of a few selected commodities could be attempted. The computer centre could subsequently cross-check the sales and purchases. Discrepancies, if any, should be brought to the notice of the assessing unit. The same procedure would apply to Permits received at the checkposts.

xiv. Revision of penalty provisions: There seems to be a very dangerous trend in the State to compound all the offences. This gives benefits to the tax evader and affects the morale of the honest dealer. Instructions should, therefore, be issued to the officers of the Enforcement Wing that grave offences, especially offences that are suggested to be cognizable ones should not be compounded. Deliberate and strong action on the part of the Department to punish the offenders will certainly do good to the administration of the tax.

Also, the Study Team feels that the penal provisions under the Act need to be revised to make them deterrent. These provisions, as shown in Annexure-A.7.1, are watered-down by the clause "whichever is less". In fact, all the provisions of penalty should be reviewed.

xv. Reward for cash incentives: Flow of confidential information through 'informers' is vital in detection of tax evasion. However, such information is generally available when some cash incentive is given to the informers. Such a practice is prevalent in the Central government departments of income tax, customs, and central excise and also in the State Department of Commercial Taxes in some States, such as Karnataka.

EXHIBIT 7.2

Statement of Receipts and Despatches From the Checkpost Documents in Karnataka

Name of Dealer	me of Dealer Deleted* KST No.00108110e				PLACE BANGAL								
CODE NO	LORRY	BILL NO	DATE	PLACE	GOODS	СР	TRTRANP	AMOUNT	DOC.N				
receipts 9TN	TNC4371	41	901112	ERODEX	2052101	03	1 0999	00017100	61				
receipts 9723791	TNC4371	41	901111	TAMILN	2052101	14	1 0999	00017100	44				
subtotal Rs. 3420													
Name of Dealer Deleted KST No.00108250f					PLACE BANGAL								
CODE NO	LORRY	BILL NO	DATE	PLACE	GOODS	СР	TRTRANP	AMOUNT	DOC.NO				
receipts 9TN	TMT5256	1754	901120	MADRAS	2181105	03	1 0999	00058720	1003				
receipts 9TN	00	1772	901202	MADRAS	5001108	03	1 0999	00053215	2570				
receipts 9TN	TMT5256	1771	901202	MADRAS	5001108	03	1 0999	00256118	2563				
subtotal Rs. 3680	053.0000												
Name of Dealer	nme of Dealer Deleted KST No.00108340c					PLACE BANGAL							
CODE NO	LORRY	BILL NO	DATE	PLACE	GOODS	CP	TRTRANP	AMOUNT	DOC.NO				
despatch 9TN	DIG1194	72937	901129	MADRAS	2053102	02	1 0999	00089775	1489				
subtotal Rs.8977:													
Name of Dealer	ame of Dealer Deleted KST No.00108789d					PLACE BANGAL							
CODE NO	LORRY	BILL NO	DATE	PLACE	GOODS	СР	TRTRANP	AMOUNT	DOC.NO				
despatch 9KN	CAI01336	16	901120	MANGAL	2202107	02	2 0999	01236886	845				
subtotal Rs.12368	886 0000												

Note: Code and name of the dealer is deleted to avoid individual details.

Source: Office of the Commissioner, Commercial Taxes, Karnataka, Bangalore.

The incentive under the income tax department is available when the detected evasion is at least Rs.10 lakh. If the detected income is compounded without any appeal, the disbursement of the incentive is made after the expiry of the period of filing the appeal. But in case an appeal has been filed against the investigation, 50 per cent of the cash is paid immediately and the balance retained until the final judgment is delivered. Such a practice helps tax administrators in unearthing major cases of evasion and fraud. In the sales tax department of UP as well it is necessary to encourage informers by giving incentives while keeping their identity confidential. Although such a scheme is operative in the State since 1978, the amount is meagre and the time taken in disbursement rather long. This needs to be rationalised.

Since the Tax Enforcement Organisation works under varying circumstances and at odd hours of the day, it is desirable that based on their performance the officers should be amply rewarded. This would encourage them to involve themselves in such ventures and serve as an example for the others. Such a scheme is in vogue in the income tax, customs and central excise departments.

In the income tax department, the incentive money is distributed in the ratio of 40:60 between the officer who detected the case and the other investigating officers of his Department like Deputy Director (Investigation), Assistant Director of Investigation and Inspector. The maximum amount of cash incentive is 10 per cent of the additional income. But in such a case where this detection is on the basis of some informer, the share would be 5 per cent only.

For administration of these awards a Committee is constituted. The Committee comprises the Commissioner of Income Tax and Director (Investigation) in cases where the amount is less than Rs.20,000 and the Member Investigation, Director General Investigation and Director, Income Tax Investigation take the decision when the amount involved is between Rs.20,000 and Rs.1,00,000.

In the Department of Customs and Central Excise, the scheme has been prescribed according to cases. For example, cases involving breach of law such as smuggling, gold control, FERA, attract cash award up to 20 per cent for the officers. In order to decide on the award, valuation of the confiscated goods is done at market prices and the penalty imposed thereon becomes the basis of the calculation of the prize. In case of evasion of customs duty, 20 per cent of the duty imposed is awarded to

^{9.} vide letter no. ST-2-1286/X-1045/R/67/29.9.78.

the officers. Similar is the case with goods confiscated under the Gold Control Act. Normally the award would be 10 per cent but the ceiling is 20 per cent which would be granted to those who have shown exceptional valour and commendable initiative and have dared under adverse circumstances.

Keeping in view the prevailing schemes of award under income tax, customs and central excise, the Study Team proposes that under sales tax laws, a cash award must be given for a case involving at least Rs.10,000 as tax and penalty. Ten per cent of the penalty (security/tax evasion realised) must be given as award. For this award the eligible officers should be those attached with tax assessment, mobile squad, Special Investigation Branch and checkposts. This includes police personnel as well. In certain cases the amount of awards is to be distributed among informers and officers.

Such an award for the SIB is usually for those engaged in the task of checking duplicate accounts. This is a truly risky task as it generally leads to manhandling, abusing and involvement of anti-social elements. The officers show courage and dedication while raiding the premises despite all the odds. The seized documents are scrutinised and the report is sent to the respective tax assessment authority for tax assessment/penalty of the case. It is suggested that such officers should be awarded 10 per cent of the additional accrual as penalty/tax for the cases increasing tax liability of Rs.1 lakh and above. However, the ceiling may remain as Rs.10,000 per case. This amount should be distributed among all the active participants of the team detecting the case. The award shall be decided on the assessed evaded tax liability after the final decision during the second appeal.

For mobile squads, there are clear cases of seizure of goods in transit which are unloaded and sold in the State. The amount of evaded tax liability deposited shall be the basis of the award. Only such cases would be considered which involve deposits of at least Rs.50,000. The award should not exceed Rs.10,000, or 10 per cent of the deposit.

Reorganisation of the Research Wing

In view of the increasing importance of collection and maintenance the relevant data on a continuous basis for the efficient administration of sales tax and for the timely formulation of its policies, it is imperative to develop a sound information system for the sales tax. With this end in view the existing Research Wing at Headquarters Organisation needs to be restructured. Reorganisation is necessary in terms of both its scope and of its staffing pattern.

This Wing should be assigned to undertake the following major functions:

- i. supervision of the collection of statistics;
- ii. designing the means and methods of collecting data;
- iii. maintenance of time series data on a comprehensive basis and up-dating them;
- iv. carrying out sample surveys of the trade, transport and other sectors of the State economy;
- v. continuing analysis of the data collected and producing reports for the benefit of the Department's officials and policy makers; and
- vi. analysis of the impact and effects of proposed changes in the structure or the rates of taxation.

The staffing pattern: If the above functions are to be properly performed the present staffing pattern would have to be completely changed. We recommend that the Wing should consist of two senior members under the control of an Additional Commissioner. The two senior members should be of the rank of Deputy Commissioner of Sales tax; one drawn from the Department having experience in the Sales Tax Department and the other drawn from the Directorate of Economics and Statistics (at present Deputy Director, Statistics is functioning). The Deputy Commissioner of Sales Tax should be given advance training in the collection and analysis of tax statistics by deputting him to a research institute or to the Taxation Department of another State with a developed Research Wing. The person drawn from the Directorate of Economics and Statistics should maintain continuous and close relationship with the parent department, both from the view point of studies being conducted in the Directorate and to keep himself abreast of developments in regard to the use of statistical tools. Some of the studies necessary for the Department, could be carried out by the Directorate of Economics and Statistics. Besides, some personnel well versed in the economic analysis of taxation or in quantitative analysis should also be drawn from the University Departments or from some research institutions for promoting tax research in the State.

Conclusion

The existing organisation is characterised by several weaknesses namely inadequate verification prior to issue of registration certificate, lack of knowledge of stop-filers, inadequate penalty for defaulters, lack of requisite trained staff and misallocation of the available time of the staff. In view of the weaknesses of the existing enforcement organisation, it is recommended that certain reforms are carried First, in order to have a check on the entrance of dealers into a system of registered dealers, it is strongly recommended that a system of double checking be allowed before a R.C. is issued. Secondly, the existing small number of dealers registered with the department indicate that all the potential taxable dealers are not captured within the system. It is, therefore, extremely necessary that the market surveys are restored. Thirdly, to enable the department to have complete knowledge about all the dealer, each one must be provided with a TIN. Fourthly, with a view to avoiding delays in completing assessment of the dealers and to keep "bogus" dealers out of the system, assessment must be attempted immediately after the expiry of the year of the following return. Fifthly, various cells such as Inter-State investigation cell, legal cell, police cell and Reserved and Statistics Cell must be established. Sixthly, certain improvement must be carefully done for the checkposts. For example, the location of checkposts should be carefully decided. There should be an independent unit for physical verification for most of the checkpost and all the checkposts must be provided with requisite infrastructural facility. However, keeping in view of the problems faced at the checkpost, it would be useful to abolish the checkpost in the long run. Finally, reforms in the documentation, i.e., different types of forms to be filled in and penalty provisions must be attempted to have a smooth tax administration and enhanced tax collection.

Penalties Against Offences Under UP Sales Tax Act, 1948

The Act provides for several penalties imposed on defaulters, without prejudice to his liability under any other law, under various Sections.

- i. If a dealer is continuing his business without registration, or refuses/obstructs inspection of his premises or accounts, he would be punishable with a fine of Rs.2,000 plus Rs.50 per day for the extended period after the imposition of the penalty.¹⁰
- ii. In case of delayed payment of the tax in the treasury, the minimum penalty is Rs.500 or the amount of tax involved, whichever is less.
- iii. If a dealer submits a false return or misuses section 4(B) i.e. grant of exemption or concession in tax on purchases of raw materials; or fails to submit return without reasonable cause or fails to deposit the tax before or alongwith the return; or maintains false documents concerning his business; or furnishes false certificates/declaration to claim exemption; or makes a false verification or declaration on an application for registration etc; or evades tax due; or obstructs or prevents the inspection by the officers; or tampers with any seal; or charges undue tax; or obstructs or prevents the officers at the checkposts or barriers from performing his duties; or refuses or neglects to furnish or furnishes false information in any material particulars; or carries on business without furnishing required security shall be punished in addition to the recovery of the tax or other dues payable with a simple imprisonment upto one year or with fine or both and where a default is a continuing one to a further fine which may extend to Rs.100 for every day after the first day during which default In case of second or subsequent conviction, the minimum punishment to be awarded shall be simple imprisonment for a term of three months.

^{10.} Under Section 14 of the Act.

Composition of offence is also prescribed for a few cases.¹¹ In case of default in tax payment, it is an amount of money not exceeding double the amount of tax in addition to tax so recoverable; and in case of evasion of tax, a sum of money not exceeding Rs.500 or double the amount of tax recoverable, whichever is more, in addition to the amount of tax recoverable; and in other cases, a sum not exceeding Rs.1000.

If the Assessing authority is not satisfied by the version of explanation given by the dealer, he is empowered to punish such dealer in the following manner.¹²

- i. A sum equal to 10 to 25 per cent of the tax due, if the tax due is upto Rs.10,000 and 50 per cent of the tax due if the tax due is above Rs.10,000 shall be imposed as penalty if the dealer has failed to furnish the return of his turnover or failed to deposit tax due before or alongwith return; or submitted a false return; or failed to deposit tax due within the time allowed.
- ii. A sum between 50 to 200 per cent of the amount of tax which would have been avoided could be awarded as penalty if a dealer has concealed the particulars of his turnover; or his business; or issues/furnishes a false certificate or declaration to claim exemption of tax; or uses a prescribed declaration Form not due to him.
- iii. A sum of Rs.50 or double the amount of tax involved, whichever is greater, for the first default, and Rs.100 or four times the amount of tax involved whichever is greater for the second and each subsequent default, if the dealer fails to issue a duly authenticated bill or cash memo to the purchaser of which he has to retain the carbon copy.
- iv. A sum of Rs. 100 for each month or part thereof for the default during the first 3 months and Rs.500 for every month or part thereof after first 3 months during which the default continues of not being registered or depositing security demanded.

^{11.} Under Section 15 of the UPST Act, 1948.

^{12.} Under Section 15-A of the UPST Act, 1948.

- v. A sum not exceeding Rs.2,000 if a dealer refuses to permit or refuses or neglects to produce for inspection documents or refuses to furnish any information which may be in his knowledge or possession and which he has been required to furnish, or furnishes false information in any material particulars; or closes or leaves his place of business with a view to prevent inspection; or otherwise acts in contravention of the related provisions of this Act and Rule.
- vi. A sum not exceeding Rs.1,000, if a dealer makes a false verification or declaration on an application for registration or in connection with any other proceedings under the Act; or obstructs or prevents an officer empowered to inspect or the officer-in-charge at the checkpost or barrier from performing any of his functions under the Act.
- vii. A sum not exceeding Rs.1,000, in case if a dealer fails or refuses to stop or to keep stationary his vehicle or vessel when asked to do so by the officer-in-charge of the checkpost or barrier or by an officer empowered under Section 13 of the Act.
- viii. A sum not less than the amount of tax realised, or realised in excess but not more than 3 times the said amount if the dealer realises any amount as sales tax or purchase tax or any amount in lieu of sales/purchase tax by giving in it a different name or colour in contravention of the provisions.
- ix. A sum not exceeding 40 per cent of the value of the goods involved by a dealer who imports or transports or attempts to import or transport or abets the import or transport of any goods in contravention of the provisions in the Act; or fails to obtain transit pass or to deliver the same, as provided in the Act.

The Assessing authority includes an officer not below the rank of an STO-II posted at the checkpost or an officer authorised to exercise powers under Sections 13 or 13-A of the Act or both as the case may be. No order shall be passed without giving any opportunity to the dealer of being heard. A copy of the order passed shall be served to the dealer or his authorised agent and the amount imposed by way of penalty shall be deposited by such a dealer within 30 days of such service, failing which it may be recovered as if it were an arrear of land revenue. No prosecution under Section 14 shall be instituted in respect of the same facts on which a penalty has been imposed under this Section has

been paid in addition to the tax due. And the provisions of this Section of penalty shall *mutatis mutandis*, be applicable to the executor, administrator and the legal representative of a deceased dealer.

Documentation Requirements for Tax Enforcements in Uttar Pradesh

Registration:

Form-12: This is an Application Form for registration.

Import and Export of Goods:

- Form-31: It is used for import of goods into the State by the registered dealers for sale/resale. It is a statutory Form duly coded by regions/circles. It is printed under security press.
- Form-32: This is in lieu of Form-31 for import of goods by persons for own consumption.
- Form-C: According to CST Act (Registration and Turnover) Rules, 1957, it is used for inter-State sale by the registered dealers.
- Form-F: Used when inter-State sale deed is transferred to another registered dealer in other State.
- Form-H: It is issued if the goods in question are meant for export out of country.
- Form-E-1: It is issued by the selling dealer who first moved the goods in case of a sale by the dealer who makes the first inter-State sale during the movement of goods from one State to another.
 - Form-E-II: Issued by the first or subsequent transferer in the series of sales.

Movement of Goods:

Form-III-C: This Form has a series of its own, used by the registered dealer for goods subjected to first-point purchase tax (under Section 3-D of the Act, and Rule 12-B of the UPST Rule, 1948). The series comprises five Forms:

Form III-C(1) to Form III-C(5). Basically, it is used when two types of transactions are involved: (1) Transactions of goods liable to tax at the first-point purchase but the point of tax liability is shifted further; and (2) Transaction of tax-paid goods suggesting that subsequent dealers are not liable to pay tax. The prescribed Forms are as follows:

- 1. Form-III-C(1): This is a certificate 13 issued by the first purchaser in respect of goods liable to first-point purchase tax.
- 2. Form-III-C(2): This certificate¹⁴ is issued by the first purchaser to his selling agent or to the subsequent purchaser.
- 3. Form-III-C(3): This certificate¹⁵ is issued by the purchasing agent to his principal agent in respect of goods liable to first-point purchase tax.
- 4. Form-III-C(4): This certificate 16 is issued by the selling agent to his principal agent in respect of goods liable to first-point purchase tax.
- first-point purchase tax or in respect of goods on which central excise duty, (basic and additional) has been paid. It is issued by the dealers who had purchased the goods as purchaser other than the first purchaser, to his selling agent, or to the dealer to whom such goods are sent for sale or, as the case may be, are sold, or by the manufacture of goods on which central excise duty, both basic and additional, was liable and has been paid, to his selling agent or the dealer to whom such goods for sale or, as the case may be, are sold; or by the purchaser within UP to his subsequent selling agent or to the dealer to whom such goods are sent for sale or, as the case may be, are sold.

^{13.} Sub-rules (6)(a) and (7) (a) of rule 12-B.

^{14.} Sub-rules (6)(b) and (7)(b) of rule 12-B.

^{15.} Sub-rule (6)(c) and (7)(c) of rule 12-B.

^{16.} Sub-rules (6)(d) and (7)(d) of rule 12-B.

^{17.} Sub-rules (6)(c) and (7)(c) of rule 12(B).

Certificate of Exemption or Concession:

- Form-III-A: It is issued by the registered dealer purchasing goods for sale, in respect of those liable to tax at the last-point.
- Form-III-B: Issued by the purchasing dealer holding a recognition certificate to claim exemption from tax or the concessional rate of tax.
- Form-III-D: It is a declaration in respect of goods sold to Central, or State Government department or to any company, corporation, or undertaking owned or controlled by the Government.

Present System of Data Processing

Since 1989-90, the sales tax department has proposed a fully automated data processing system. The overall scheme comprises three phases, as given below:

Phase I

This phase would be completed in one year. It would include the following items:

- 1. Creation of dealers' data base at Head Office and Regional Head Offices with special reference to the cases detected by the SIB checkposts and Mobile Squad.
- 2. Development and implementation of the following systems of MIS for Commissioner of Sales Tax: (i) Tax collection system; (ii) Tax assessment and recovery system; (iii) SIB, checkpost and Mobile Squad system; and (iv) Judicial system. The approach will be to collect all the strategic information from field offices to make it available at the Head Office.
- 3. Computerisation of the Office of Assistant Commissioners (Assessment) in one of the Regions.
- 4. Computerisation of Mohan Nagar and Transport Nagar checkposts of Ghaziabad.
- 5. General administration and accounting system: The existing payroll and Personnel Information System will be reviewed.

Phase - 2

This phase would have a duration of one and a half years. It would include the following items:

- 1. Dealers' database: Further enlargement of dealers' database with additional information regarding assessment cases, arrears, manufacturers' and importers.
- 2. Implementation of the computerised system in all the offices (at present 114) of the Assistant Commissioners (Assessment).
- 3. Implementation of the system developed for Mohan Nagar and Transport Nagar checkposts in five other major checkposts.
- 4. Study and development of a computerised system for Mobile Squad (including Railway Checkposts) and pilot run of the system in one of the Regions.
- 5. Implementation of MIS developed for Commissioner, Sales Tax (with necessary modification) in Regional Head Offices.
- 6. Ceneral administration and accounting.

Phase-3

This phase would take two and a half years to complete the following aspects:

- 1. Dealers' database complete master file of individual dealers on a cut out date and updating the same every month;
- 2. Implementation of the computerised system in all the circle/sector offices.
- 3. Implementation of the computerised system in all the checkposts, mobile squads and railway checkposts.
- 4. Integration of different systems and networking of circles, regions and head office.



After this experimentation it is expected that the entire functioning of the Department would be done on computers.

In addition to the above proposed automated data processing system, the Department has a manual system of flow of information from the checkposts. The *modus operandi* of the system is to collect and classify all the documents received at the checkposts into different packets according to regions. These classified packets are then sent weekly to each region through the messengers. At the regional level these packets, which are received from all the checkposts, are reshuffled according to the circle/unit where the dealers are assessed. As per this system, the assessment officer receives all the documents from each of the checkposts in the State concerning a particular dealer under his jurisdiction. As this procedure is not dependent upon the postal delivery system, it has been operating fairly well.

